## Haywood

# February 2020



0

0

AFETY FIRST

## NORTH CAROLINA 811 DATA

Locate requests, transmissions, county ticket volume and distribution



### LOCATE REQUESTS & TRANSMISSIONS FOR ALL OF NC



#### TICKETS


2020: 170,111

2019: 187,878

Difference: -9.5%

#### TRANSMISSIONS

2020: 991,786 2019: 1,037,905 Difference: -4.4%





#### TICKETS

2020: 170,111 2019: 187,878 Difference: -9.5% **TRANSMISSIONS** 

2020: 991,789 2019: 1,037,905 Difference: -4.4%

## COUNTY TICKET VOLUME

#### YTD stats compared with previous year

| Haywood | Type Ticket         |      |       |        |        |       |
|---------|---------------------|------|-------|--------|--------|-------|
|         | 3 HR                | CNCL | NEW   | RXMT   | UPDT   | TOTAL |
| 2019    | 18                  | 5    | 271   | 10     | 112    | 416   |
| 2020    | 4                   | 5    | 325   | 20     | 87     | 441   |
| +/- Var | -77.8%              | 0.0% | 19.9% | 100.0% | -22.3% | 6.0%  |
|         | - Locates per day 2 |      |       | 20     |        |       |

## COUNTY TICKET VOLUME

2020 stats compared with 2019

|   | Haywood         | Type Ticket |      |       |           |        |       |
|---|-----------------|-------------|------|-------|-----------|--------|-------|
|   |                 | 3 HR        | CNCL | NEW   | RXMT      | UPDT   | TOTAL |
|   | 2019            | 18          | 5    | 271   | 10        | 112    | 416   |
|   | 2020            | 4           | 5    | 325   | 20        | 87     | 441   |
| + | -/ <b>-</b> Var | -77.8%      | 0.0% | 19.9% | 100.0%    | -22.3% | 6.0%  |
|   |                 | -           |      |       | Locates p | er day | 20    |

## COUNTY TICKET DISTRIBUTION

| HAYWOOD        | 441 |       |
|----------------|-----|-------|
| CANTON         | 101 |       |
| CLYDE          | 79  |       |
| LAKE JUNALUSKA | 12  |       |
| MAGGIE VALLEY  | 41  | and a |
| WAYNESVILLE    | 180 |       |

#### Yellow, Italic, and Bold Indicate Top 10 of Column Red Indicates Values Greater Than Events/1000 for Total Affected Counties

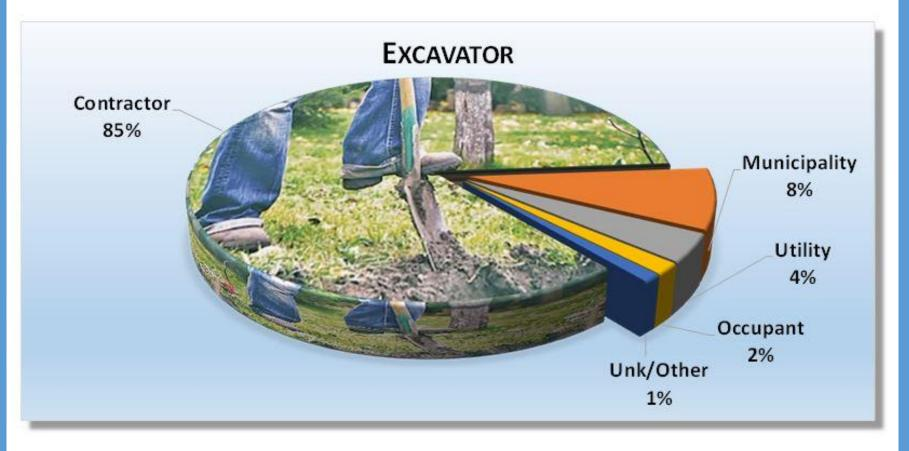
|            |        | % of Grand   | Total   | Total         | Events per<br>1000 |
|------------|--------|--------------|---------|---------------|--------------------|
| County     | Events | Total Events | Tickets | Transmissions | Transmissions      |
| Alamance   | 6      | 0.94%        | 2,025   | 10,556        | 0.57               |
| Alexander  | 2      | 0.31%        | 487     | 2,631         | 0.76               |
| Anson      | 1      | 0.16%        | 401     | 1,683         | 0.59               |
| Beaufort   | 3      | 0.47%        | 560     | 2,540         | 1.18               |
| Brunswick  | 12     | 1.88%        | 3,067   | 14,116        | 0.85               |
| Buncombe   | 7      | 1.10%        | 3,642   | 28,354        | 0.25               |
| Burke      | 3      | 0.47%        | 1,088   | 6,648         | 0.45               |
| Cabarrus   | 21     | 3.30%        | 4,288   | 24,403        | 0.86               |
| Caldwell   | 1      | 0.16%        | 795     | 4,403         | 0.23               |
| Camden     | 1      | 0.16%        | 114     | 541           | 1.85               |
| Carteret   | 3      | 0.47%        | 1,154   | 5,072         | 0.59               |
| Caswell    | 1      | 0.16%        | 113     | 381           | 2.62               |
| Catawba    | 1      | 0.16%        | 2,089   | 13,222        | 0.08               |
| Chatham    | 4      | 0.63%        | 2,446   | 13,263        | 0.30               |
| Cleveland  | 6      | 0.94%        | 1,361   | 7,889         | 0.76               |
| Columbus   | 2      | 0.31%        | 749     | 3,003         | 0.67               |
| Craven     |        | 0.63%        | 1,598   | 9,833         | 0.41               |
| Cumberland | 16     | 2.51%        | 3,964   | 22,192        | 0.72               |
| Currituck  | 1      | 0.16%        | 796     | 3,369         | 0.30               |
| Dare       | 3      | 0.47%        | 1,000   | 4,682         | 0.64               |
| Davidson   | 4      | 0.63%        | 1,984   | 12,014        | 0.33               |
| Davie      | 3      | 0.47%        | 864     | 4,170         | 0.72               |
| Duplin     | 2      | 0.31%        | 421     | 1,770         | 1.13               |
| Durham     | Æ      | 5.49%        | 6,573   | 49,634        | 0.71               |
| Forsyth    | 18     | 2.83%        | 5,541   | 33,162        | 0.54               |
| Franklin   | 1      | 0.16%        | 1,138   | 4,814         | 0.21               |
| Gaston     | 11     | 1.73%        | 3,085   | 17,680        | 0.62               |
| Guilford   | 46     | 7.22%        | 9,471   | 62,722        | 0.73               |
| Harnett    | 9      | 1.41%        | 1,583   | 8,927         | 1.01               |
| Henderson  | 10     | 1.57%        | 2,115   | 10,966        | 0.91               |
|            |        |              |         |               |                    |

| County      | Events | % of Grand<br>Total Events | Total<br>Tickets | Total<br>Transmissions | Events per<br>1000<br>Transmissions |
|-------------|--------|----------------------------|------------------|------------------------|-------------------------------------|
| Iredell     | 16     | 2.51%                      | 2,920            | 16,313                 | 0.98                                |
| Jackson     | 1      | 0.16%                      | 338              | 1,147                  | 0.87                                |
| Johnston    | 14     | 2.20%                      | 3,543            | 17,814                 | 0.79                                |
| Lee         | 11     | 1.73%                      | 978              | 6,315                  | 1.74                                |
| Lenoir      | 2      | 0.31%                      | 653              | 2,956                  | 0.68                                |
| Lincoln     | 4      | 0.63%                      | 1,774            | 10,823                 | 0.37                                |
| Macon       | 1      | 0.16%                      | 323              | 966                    | 1.04                                |
| McDowell    | 5      | 0.78%                      | 416              | 2,062                  | 2.42                                |
| Mecklenburg | 98     | 15.38%                     | 24,395           | 181,299                | 0.54                                |
| Montgomery  | 2      | 0.31%                      | 450              | 1,684                  | 1.19                                |
| Moore       | 5      | 0.78%                      | 1,661            | 8,306                  | 0.60                                |
| Nash        | 5      | 0.78%                      | 1,156            | 5,688                  | 0.88                                |
| New Hanover | 13     | 2.04%                      | 4,162            | 24,057                 | 0.54                                |
| Onslow      | 8      | 1.26%                      | 2,064            | 11,028                 | 0.73                                |
| Orange      | 8      | 1.26%                      | 2,492            | 14,815                 | 0.54                                |
| Pender      | 3      | 0.47%                      | 1,138            | 5,584                  | 0.54                                |
| Pitt        | 17     | 2.67%                      | 2,013            | 10,119                 | 1.68                                |
| Polk        | 1      | 0.16%                      | 343              | 1,331                  | 0.75                                |
| Randolph    | 11     | 1.73%                      | 1,705            | 8,316                  | 1.32                                |
| Rockingham  | 4      | 0.63%                      | 880              | 4,010                  | 1.00                                |
| Rowan       | 1      | 0.16%                      | 2,064            | 9,623                  | 0.10                                |
| Sampson     | 1      | 0.16%                      | 1,093            | 4,183                  | 0.24                                |
| Scotland    | 1      | 0.16%                      | 265              | 1,249                  | 0.80                                |
| Stanly      | 4      | 0.63%                      | 976              | 3,835                  | 1.04                                |
| Surry       | 4      | 0.63%                      | 908              | 3,940                  | 1.02                                |
| Union       | 19     | 2.98%                      | 4,463            | 26,122                 | 0.73                                |
| Wake        | 132    | 20.72%                     | 25,988           | 172,760                | 0.76                                |
| Warren      | 1      | 0.16%                      | 220              | 948                    | 1.05                                |
| Wayne       | 2      | 0.31%                      | 1,684            | 7,710                  | 0.26                                |
| Wilkes      | 4      | 0.63%                      | 1,048            | 5,867                  | 0.68                                |
| Wilson      | 2      | 0.31%                      | 825              | 3,028                  | 0.66                                |
| Grand Total |        |                            |                  |                        |                                     |
| Affected    | 637    | 100%                       | 157,445          | 958,538                | 0.66                                |
| All         | 637    |                            | 170,111          | 1,011,214              | 0.63                                |
| Averages    | 10     | 1.64%                      | 2,581            | 15,714                 | 0.78                                |



NC811, January 2020: 637 Damage Events in 61 Counties

| Excavator    | Events | % of Grand Total |
|--------------|--------|------------------|
| Contractor   | 541    | 84.93%           |
| Municipality | 54     | 8.48%            |
| Utility      | 25     | 3.92%            |
| Occupant     | 10     | 1.57%            |
| Unk/Other    | 7      | 1.10%            |
| Grand Total  | 637    | 100%             |





NC811, January 2020: 637 Damage Events in 61 Counties



# PARCEL INFORMATION

- 87-122 (b) (5) a. A single parcel that may exceed ¼ mile in linear length identified by a single address.
- 87-122 (b) (5) b. The lesser five adjoining parcels identified by addresses, not to exceed ¼ mile in linear length or an area not to exceed ¼ mile in linear length.

## SAFE DIGGING MONTH PROCLAMATIONS NC811.ORG/SAFE-DIGGING-MONTH.HTML



# 2020

## CALENDAR OF EVENTS







# 2020 UPCOMING HOLIDAYS



### Good Friday

• April 19



### Memorial Day

• May 27



## Independence Day

• July 4

## All above holidays are excluded from the three working day notice. \* Denotes Observed Holidays. NC811 will be open to accept all locate requests on observed holidays. The observed holiday is excluded from the three working day notice as well.

# 2020 MEETINGS

#### **State UCC Meeting**

Tuesday, March 10·10:00am – 12:00pm 4211 Global St, Raleigh, NC 27610, USA Dominion Energy



1Q20 **April 17, 2020** DoubleTree Asheville, NC For booking info: Tonya Hargraves: tonya@nc811.org NC Underground Damage Prevention Review Board Dempsey E. Benton Water Treatment Plant 2301 Benson Rd., Garner April 21, 2020 10am to 4pm





NC Locate Resolution Partnership Committee

Every 2 months on the third Wednesday NC 811, 5009 High Point Rd, Greensboro, NC **April 15, 2020** 11:00am – 1:00pm

# NC UDPRB

Update of Activities: February 2020

- 258 Cases heard since initiated in 2014.
- A memorandum of understanding in place with Deputy Attorney General for legal counsel to the UDPRB.
- \$200,000 being billed out to top 50 NC 811 transmission recipients.
- A memorandum of understanding in place with Department of Commerce for placement of funds received.
- Reminder: Facility Owners, Excavators and Notification Center are the ONLY parties that may be named in a complaint.
- NC 811 providing research to all complaints received after October 1, 2019.
- To date, 77 recommendations have resulted in orders being issued by NC Utilities Commission.
- Once funding is received, next steps are to secure administration through an rfp process and to develop a dedicated UDPRB web page.



# Joint <u>NC/SC Utilities</u>

## **Coordinating Committee Conference**

## MAY 6 - MAY 8, 2020 HARRAH'S CHEROKEE

Register at: <u>https://www.nc811.org/ncscucc.html</u>

## THE NC811 EDUCATION TEAM



HOWARD COREY EDUCATION LIAISON



TAMI STOUT EDUCATION LIAISON



BRIAN MOREHOUSE EDUCATION LIAISON



ANN RUSHING EDUCATION MANAGER



PARRISH RIDDICK EDUCATION LIAISON



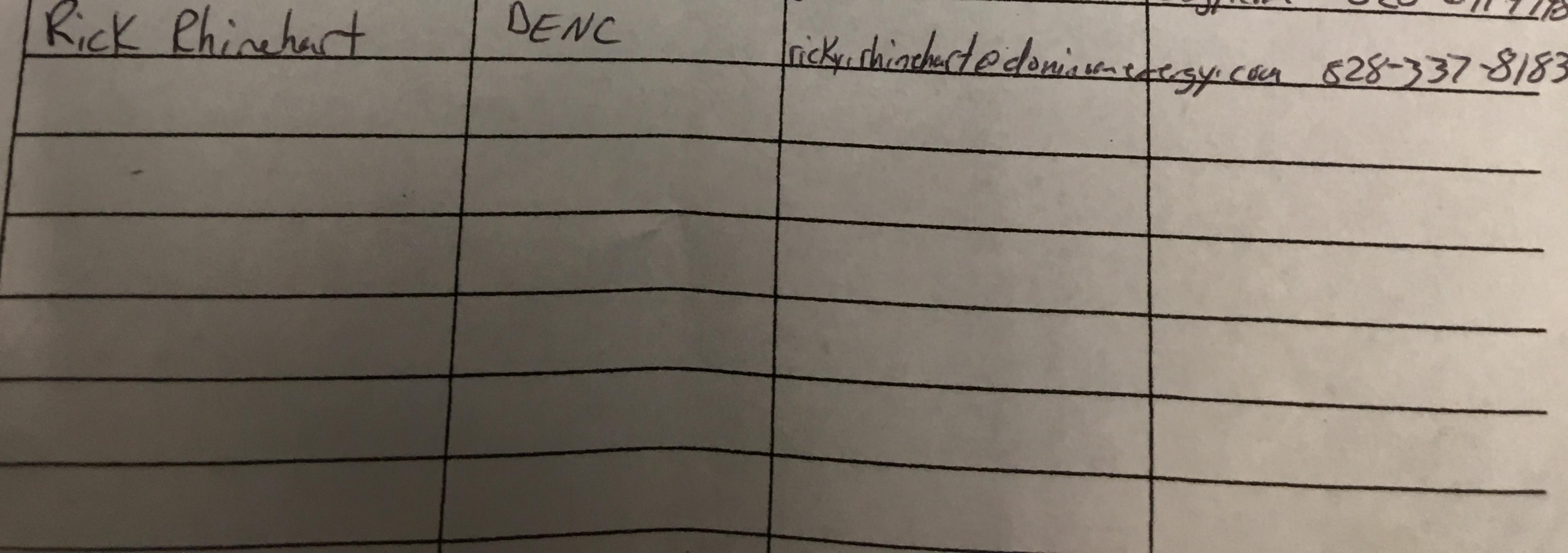
#### STEVEN MOORE MEDIA RELATION SPECIALIST

## VISIT NCUCC.ORG



Use the UCC Issues form to voice your concerns to both local and state level UCC meetings in North Carolina. Available on both the NCUCC website and the NC811 app.

11-1-1 County: **UCC Sign-In Sheet** Date: Plateral Mileral Steri NETIAN(2) l'antell. NC811 336-482-686 BMarchouse Onc 811.015 Prian Monehouse Richard Worlsh Domnion Grang. Riched Walsh Openingen con \* MICHAEL WHITES, DE Southern Cross Muh. Les. L. P. Southerneross ive. com Mach Myens 828670 3517 Dominion Ehergy Bruce, Myers @ Dominion Energy. Com West Warn Waynessille JEntwistle@uAynoulk MC.Gou Jay ENTWISTLE WAYNESUILLE 828-776-1171 STEDHEN ANGEL ANSCO Crick Ohliger Town of clude erick.ohliger@gmail.com 828-400-5137 Koger Higgins lown of Clyde rdhigginsii@gmail.com 828 - 593.9939 Branchaubley Town of Waynesille burdey energesillencinger 828 456-3706 Fiff Stince Town Allon. jotimed whynyby Lerkgor 456-3706 Mary Eller Fawlett Town of Waynesville Infawatte waynesville NC. gor 456-3706 Chip Lance TL4286 DATT. COM 258-7058 AT+T Tim Reese treese@ SCANA. Com Dominion 828-712-0344 Fesse Houston Town of Wayn-sulle jesschouston 24 Rynhossian 828-734-2096 Jish Bowman jushua boumave daniaion ency.com 828-691-194 DENC DENC



#### North Carolina Haywood Utilities Coordination Committee



#### Meeting Minutes Date: 2/12/2020 Place: Fa Buddies Ribs & BBQ Address: 193 Waynesville Plaza Town: Waynesville, NC

#### Called to Order & Welcomed to Guest

- Brian Morehouse called the meeting to order @ 12:11 PM
- o Brian Morehouse went over housekeeping and emergency evacuation.

#### Introductions

- o **Brian Morehouse** started introductions, and then went around the room.
- Safety Share presented by: **Brian Morehouse**
- Topic New Year- Looking forwarding to a "BIG" Year !!!!

#### **Old Business**

• Any Changes to last month's minutes? (NONE)

#### **Officer Reports**

Chair- Officers were voted on- Josh Bowman was elected Chairman for 2020 and Richard Walsh was voted as Co-Chairman for 2020

**Co-Chair/Secretary-** Dominion Energy will be getting a NEW Secretary for this UCC in April 2020

#### **New Business**

- NC 811 / One Call presentation was given by: <u>Brian Morehouse- informed</u> every one of the upcoming NC/SC Joint Conference and encouraged everyone to sign up as sons as they can. This event is going to be big and a "GREAT" event to attend. Please go to the NC811 website and the NCUCC.org website for more details.
- Group voted to keep the UCC at the location for the 2020 year with the time being 12:00PM
- The group voted to move the April 2020 meeting from April 8<sup>th</sup> 2020 to April 1<sup>st</sup> 2020, due to Brian Morehouse, NC811 Western Region Liaison being on vacation. Same location and time. Will go back to regular schedule in June 2020.

• NEW 811 banners were given out with our new Safety Sam message. Asked all to please have them installed as soon as they can and leave up throughout the month of April. Help NC811 spread the message. Showed everyone how to use the QR Reader with IPhone and Android phones, gave out instructions.

#### Open Discussion Reports

- A. NC 811 / One Call Brian provided us with the monthly 811 update. Also Brian talked to us about 811 having 811 come to your office and do an 811 Safety Presentation. Brian Morehouse went over the January 2020 presentation giving the totals for YTD and Monthly number for Tickets called in, average locates per day and (3) hour tickets. (This is included as a PDF on the UCC website) Brian Morehouse went over Damaged Marks and (3) Hour Locates reminding everyone that the rain has come in and if the line has been marked and the rain washes those marks away, then you need to call in a Damage Marks Ticket and that will be a (3) Business Day waiting period. All were reminded to check that Positive Response before sending crews out. Information was given on NC811 being interested in Proclamations and asked the municipalities to help us out in obtaining them. It was shown to everything the conduits that are now being installed and the colors of these conduits. The group stated that they wish there was some way to have it created that the color of the conduits would have to match the colors of the marking that are assigned to each utility. Discussion by all on this with many opinions. Great conversations. Brian Morehouse brought everyone up to date on the LRPC and the continuing efforts being made by this group. Noted—Tickets were down for the month of January by almost 10%. Went over with the group the NC811 app and the advantages of using it. Discussed updates with the Underground Damage Prevention Review Board.
- B. **N.C.D.O.T** <u>NA.</u>
- C. Dominion Energy <u>NO major damages to report in the area. General work continues as stated in the last meetings notes as described. Will be starting a new NCDOT project in March 2020.</u>
- D. **USIC** <u>NA</u>
- E. **Town of Clyde-** General Maint work going on in their area. Reported no major damage since the last meeting
- F. **Ansco-** work has slown way down in the area now that the lighting gig project has been completed. No major issues to report at this time.
- **G.** Town of Waynesville- (2) new 20,000 galleon tanks is now on line. Reports that they have a a few busted lines and all work was completed and no major issues to report at this time. Have two large projects going on at this time and a number of projects in the planning stage. Reports that they are having an issue with USIC marking their electrical lines as if it was Duke Energy's. **This has**

happened in a number of areas. Gave out Supervisor Jeff Seals information for them to reach out and speak with him on this matter. Reported that LNK is still calling UG Tickets in and not waiting the required time for locates to clear. By the time the locator gets out to the site within the (3) Business days, job has already been completed.

H. Next Meeting – <u>Wednesday, April 1<sup>st</sup> 2020 at Fat Buddies Ribs</u> & BBQ, 193 Waynesville Plaza, Waynesville, NC Meeting adjourned at **<u>1:21 pm</u>** 

Minutes submitted by: Brian Morehouse- NC 811 Education Liaison