UCC Sign-In Sheet

County: Hen lessa-Polk Date: 3,9,17

| Name :         | Company        | Engall                      | Rhone Number   |
|----------------|----------------|-----------------------------|----------------|
| Tony woody     | DSNC ENERGY    | William. Woody @ Scana. Com | (828) SSI 5721 |
| Brian JUMPISON | PSNC ENERGY    | bs igneson & Sam com        | (822) 551-6451 |
| 75 Shemak      | ATT            | TS 2396 CAtt, com           | 828 287 5113   |
| BOB GOLDING    | NCDOT          | regolding@ncdot.gov         |                |
| BILL GREEN     | VAUGHOZ MELTON | bdgreen@vaugnnmeiron.com    | 828-506-5381   |
| Carl Ownbey    | NCDOT          | chownbey@ncdot.gov          | 828-891-7911   |
| 1              | `              |                             |                |
|                |                |                             |                |
|                |                |                             |                |
|                |                |                             |                |
|                |                |                             |                |
|                |                |                             |                |
|                |                |                             |                |
|                |                |                             |                |
|                |                |                             |                |
|                |                |                             |                |
|                | 7              |                             |                |
|                |                |                             |                |
|                |                |                             |                |
|                |                |                             | ,              |
|                |                |                             |                |
|                |                |                             |                |
|                |                |                             |                |
|                |                |                             |                |
|                |                |                             |                |
|                |                |                             |                |

#### Henderson-Polk-Trans. UCC



#### March 2017

The first day of spring is March 20<sup>th</sup>, 2017



## NCUCC 75<sup>th</sup> Anniversary

NCUCC Playing Cards & T-Shirts coming to your UCC starting in April.







#### **Locate Requests & Transmissions**

Feb. 2017 vs 2016

YTD Totals 2017

**Tickets** 

2017: 147,102

2016: 139,131

Difference: +5.7%

**Transmissions** 

2017: 822,463

2016: 741,864

Difference: +10.9%

**Tickets: 294,670** 

12.6% over 2016

**Transmissions: 1,657,346** 

19.0% over 2016



# County Ticket Volume





## County Ticket Volume

YTD stats compared with previous year

| YTD          |      | Type Ticket |        |        |                        |        |               |          | % Measured against Total Tickets |        |               |        | ets    |
|--------------|------|-------------|--------|--------|------------------------|--------|---------------|----------|----------------------------------|--------|---------------|--------|--------|
|              |      |             |        |        |                        |        |               |          |                                  |        |               |        |        |
| Henderson    |      | 3 HR        | CNCL   | NEW    | RXMT                   | UPDT   | Total Tickets |          | % 3HR                            | % CNCL | % NEW         | % RXMT | % UPDT |
|              | 2016 | 8           | 47     | 1760   | 37                     | 532    | 2384          | 2016     | 0.3%                             | 2.0%   | 73.8%         | 1.6%   | 22.3%  |
|              | 2017 | 28          | 11     | 2296   | 45                     | 546    | 2926          | 2017     | 1.0%                             | 0.4%   | 78.5%         | 1.5%   | 18.7%  |
| +/- Var      |      | 250.0%      | -76.6% | 30.5%  | 21.6%                  | 2.6%   | 22.7%         | Diff +/- | 0.6%                             | -1.6%  | 4.6%          | 0.0%   | -3.7%  |
|              |      |             |        |        | Avg Locates<br>per Day |        | 73            |          |                                  |        |               |        |        |
|              |      |             |        |        |                        |        |               |          |                                  |        |               |        |        |
| Transylvania |      | 3 HR        | CNCL   | NEW    | RXMT                   | UPDT   | Total Tickets |          | % 3HR                            | % CNCL | % NEW         | % RXMT | % UPDT |
|              | 2016 | 1           | 3      | 488    | 7                      | 33     | 532           | 2016     | 0.2%                             | 0.6%   | 5 91.7%       | 1.3%   | 6.2%   |
|              | 2017 | 3           | 24     | 266    | 6                      | 77     | 376           | 2017     | 0.8%                             | 6.4%   | 70.7%         | 1.6%   | 20.5%  |
| +/- Var      |      | 200.0%      | 700.0% | -45.5% | -14.3%                 | 133.3% | -29.3%        | Diff +/- | 0.6%                             | 5.8%   | <u>-21.0%</u> | 0.3%   | 14.3%  |
|              |      |             |        |        | Avg Locates<br>per Day |        | 9             |          |                                  |        |               |        |        |
| Polk         |      | 3 HR        | CNCL   | NEW    | RXMT                   | UPDT   | Total Tickets |          | % 3HR                            | % CNCL | % NEW         | % RXMT | % UPDT |
|              | 2016 | 3           | 5      | 538    | 10                     | 301    | 857           | 2016     | 0.4%                             | 0.6%   | 62.8%         | 1.2%   | 35.1%  |
|              | 2017 | 11          | 3      | 273    | 12                     | 40     | 339           | 2017     | 3.2%                             | 0.9%   | 80.5%         | 3.5%   | 11.8%  |
| +/- Var      |      | 266.7%      | -40.0% | -49.3% | 20.0%                  | -86.7% | -60.4%        | Diff +/- | 2.9%                             | 0.3%   | 3 17.8%       | 2.4%   | -23.3% |
|              |      |             |        |        | Avg Locates<br>per Day |        | 8             |          |                                  |        |               |        |        |



## County Ticket Volume

2017 Stats Compared with 2016

| Feb.         |      | Type Ticket |        |       |                        |        |               |          | % Measured against Total Tickets |        |          |        | ets     |
|--------------|------|-------------|--------|-------|------------------------|--------|---------------|----------|----------------------------------|--------|----------|--------|---------|
|              |      |             |        |       |                        |        |               |          |                                  |        |          |        |         |
| Henderson    |      | 3 HR        | CNCL   | NEW   | RXMT                   | UPDT   | Total Tickets |          | % 3HR                            | % CNCL | % NEW    | % RXMT | % UPDT  |
|              | 2016 | 6           | 28     | 1024  | 27                     | 372    | 1457          | 2016     | 0.4%                             | 1.9%   | 70.3%    | 1.9%   | 25.5%   |
|              | 2017 | 11          | 2      | 1085  | 21                     | 282    | 1401          | 2017     | 0.8%                             | 0.1%   | 77.4%    | 1.5%   | 20.1%   |
| +/- Var      |      | 83.3%       | -92.9% | 6.0%  | -22.2%                 | -24.2% | -3.8%         | Diff +/- | 0.4%                             | -1.8%  | Z 7.2%   | -0.4%  | 5 -5.4% |
|              |      |             |        |       | Avg Locates<br>per Day |        | 61            |          |                                  |        |          |        |         |
|              |      |             |        |       |                        |        |               |          |                                  |        |          |        |         |
| Transylvania |      | 3 HR        | CNCL   | NEW   | RXMT                   | UPDT   | Total Tickets |          | % 3HR                            | % CNCL | % NEW    | % RXMT | % UPDT  |
|              | 2016 | 0           | 2      | 293   | 2                      | 20     | 317           | 2016     | 0.0%                             | 0.6%   | 6 92.4%  | 0.6%   | 6.3%    |
|              | 2017 | 2           | 1      | 346   | 4                      | 75     | 428           | 2017     | 0.5%                             | 0.2%   | 80.8%    | 0.9%   | 3 17.5% |
| +/- Var      |      | 200.0%      | -50.0% | 18.1% | 100.0%                 | 275.0% | 35.0%         | Diff +/- | 0.5%                             | -0.4%  | Z -11.6% | 0.3%   | 11.2%   |
|              |      |             |        |       | Avg Locates<br>per Day |        | 19            |          |                                  |        |          |        |         |
|              |      |             |        |       |                        |        |               |          |                                  |        |          |        |         |
| Polk         |      | 3 HR        | CNCL   | NEW   | RXMT                   | UPDT   | Total Tickets |          |                                  | % 3HR  | % NEW    | % RXMT | % UPDT  |
|              | 2016 | 0           | 2      | 341   | 6                      | 67     | 416           | 2016     | 0.0%                             | 0.5%   | 82.0%    | 1.4%   | 16.1%   |
|              | 2017 | 4           | 4      | 363   | 6                      | 37     | 414           | 2017     | 1.0%                             | 1.0%   | 87.7%    | 1.4%   | 8.9%    |
| +/- Var      |      | 400.0%      | 100.0% | 6.5%  | 0.0%                   | -44.8% | -0.5%         | Diff +/- | 1.0%                             | 0.5%   | 5.7%     | 0.0%   | 5 -7.2% |
|              |      |             |        |       | Avg Locates<br>per Day |        | 18            |          |                                  |        |          |        |         |



## **County Ticket Distribution**

| HENDERSON            | 1401 |
|----------------------|------|
| BALFOUR              | 6    |
| BARKER HEIGHTS       | 1    |
| BAT CAVE             | 1    |
| BLUE RIDGE           | 5    |
| EAST FLAT ROCK       | 21   |
| EDNEYVILLE           | 12   |
| ETOWAH               | 41   |
| FLAT ROCK            | 155  |
| FLETCHER             | 287  |
| GERTON               | 1    |
| HENDERSONVILLE       | 621  |
| HOOPERS CREEK        | 7    |
| HORSE SHOE           | 19   |
| HUNTER CROSSING      | 2    |
| JETER MOUNTAIN TERRA | 1    |
| LAUREL PARK          | 11   |
| MILLS RIVER          | 154  |
| MOUNTAIN HOME        | 9    |
| SALUDA               | 12   |
| TUXEDO               | 4    |
| VALLEY HILL          | 1    |
| ZIRCONIA             | 30   |



## County Ticket Distribution

| TRANSYLVANIA   | 428 |
|----------------|-----|
| BREVARD        | 270 |
| CEDAR MOUNTAIN | 25  |
| CONNESTEE      | 3   |
| DUNNS ROCK     | 2   |
| LAKE TOXAWAY   | 37  |
| PENROSE        | 11  |
| PISGAH FOREST  | 54  |
| rosman         | 19  |
| SAPPHIRE       | 7   |



# County Ticket Distribution

| POLK        | 400 |
|-------------|-----|
| COLUMBUS    | 142 |
| GREEN CREEK | 26  |
| MILL SPRING | 50  |
| SALUDA      | 113 |
| SUNNY VIEW  | 2   |
| TRYON       | 67  |



#### REMOTE TICKET ENTRY



RTE Tip: It is the excavators responsibility to specify the type of proposed excavation or demolition operation to be conducted when creating a New dig ticket.

New

**Rxmit** 

**DMarks** 

Survey

For more information regarding Excavator responsibilities see 87-122 of the Underground Safety and Damage Prevention Act.



#### **National Safe Digging Month Toolkit**

- Social media infographics and campaign messages
- The 5 steps to safe digging (graphics)
- NSDM proclamation template: So cities and counties can officially make the proclamation! Reach out to your mayors and county commissioners.
- Generic Press Release articles
- Safe digging videos on our YouTube channel
- NSDM, Fire Station Marquee Challenge and Safe Digging Partner graphics with HTML code
- "Can You Dig It?" game graphic HTML code:
   Game starts each year on April 1 at safedigging.me.

#### www.nc811.org/safe-digging-month.html


## Order your NC811 Banner Today

Order from the NC811.org website or contact Ann Rushing at: <a href="mailto:annrushing@nc811.org">annrushing@nc811.org</a>

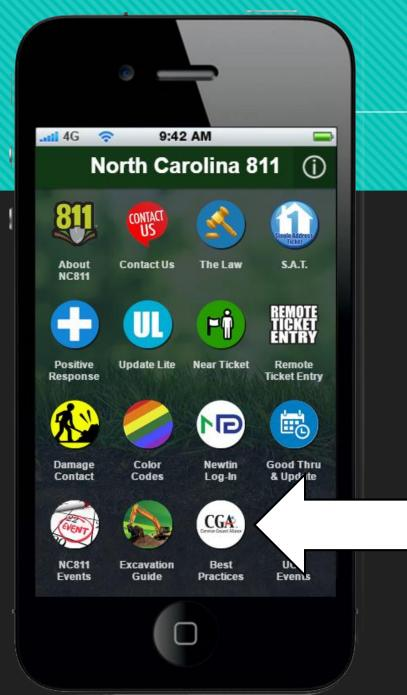
4x8 at \$36.00 each 2x4 at \$16.00 each

Place your orders by March 10th





ncpipesplus.org



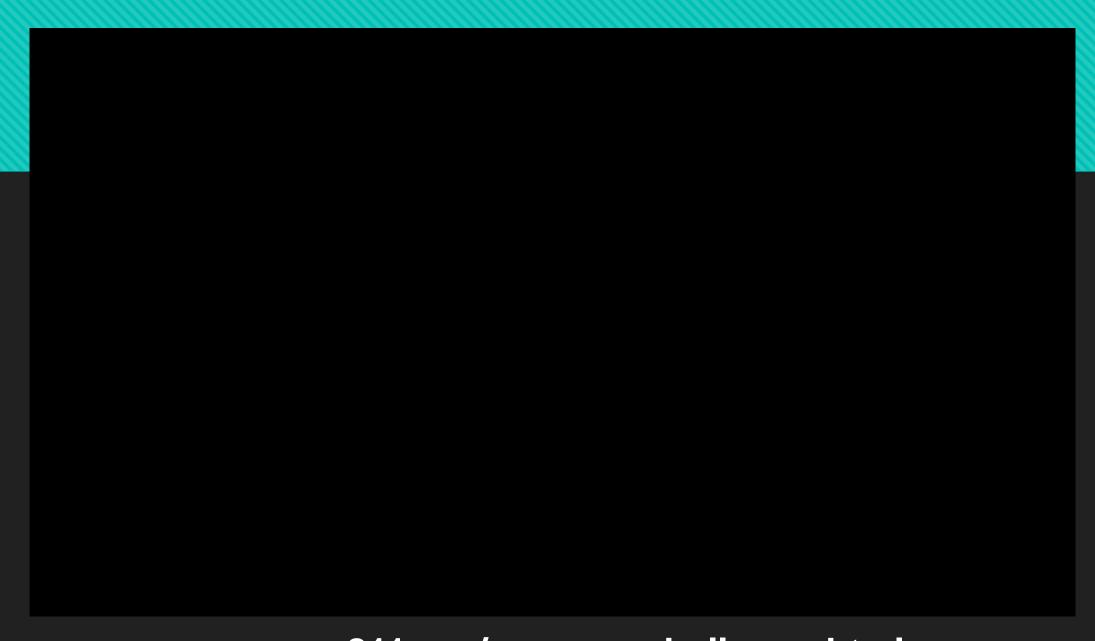


#### **Best Practices**

This button is linked to the Common Ground Alliance website's Best Practices guide.

The CGA identified and validated over 130 "best practices" to enhance safety and prevent damages to underground facilities.

2017119311 FIG SEIO Enerco Silve



www.nc811.org/marqueechallenge.html

# NC Underground Damage Prevention Review Board Meetings

Located at: 2550 Operations Way, Raleigh, NC.

On the corner of Operations Way and Westinghouse Blvd.

- April 18, 2017 10am to 4pm
- July 18, 2017 10am to 4pm
- October 17, 2017 10am to 4pm

#### 2017 NC811 Board Meetings



**1017** 

April 21, 2017 Chetola Resort Blowing Rock, NC **2017** 

July 21, 2017 The 1927 Lake Lure Inn and Spa Lake Lure, NC



For booking info, contact Tonya Hargraves: tonya@nc811.org

#### 2017 State UCC Meetings

March 14<sup>th</sup>, 2017 PSNC Energy 4211 Global Street Raleigh, NC

SC/NC Joint Utility
Coordinating
Committee Conference
Wed, April 5, 2017 thru
Fri, April 7, 2017
10000 Beach Club Dr,
Myrtle Beach, SC 29572






www.nc811.org/safe-digging-partner.html

#### 811 Partners with Lowe's

We have exciting news!
811 and Lowe's have
collaborated to share the
Call Before You Dig message
on their tree wraps. Visit any
Lowe's store nationwide at
1,840 locations.

#811Lowes

1.5 Million tree wraps



Like and follow us on:





Thank you for your time and attention. You can get a PDF copy of this presentation on www.ncucc.org



Use the UCC Issues form to voice your concerns to both local and state level UCC meetings in North Carolina. Available on both the NCUCC website and the NC811 app.