


Virtual UCC Meetings with Zoom

- The meeting room will be locked upon the start of the meeting for security.
- Every meeting will be recorded and the video will be posted on the ncucc.org website
- In the chat section please type your name, company name, email and phone number
- Participant feature raise hand. The meeting facilitator will acknowledge you.
- For those dialing in, *6 will mute and unmute you. When you are not speaking, please
 put your phone on mute.
- If you miss the Zoom meeting you can watch the meeting by using the video link provided on ncucc.org. Visit your county UCC page for a listing of past meeting videos.



A message from the NC811 Executive Director



- SAT 2.0 Immediate processing of single address ticket
- August 11th was a success with interviews/geo-fencing of Home Depot/Find Safety Sam Contest & Racing
- Grants for Tailgate Wraps
- Project planning to reduce update tickets



NC811 Tailgate Wrap Grant Campaign 2020



Municipalities
Rural Water Corporations
Water and Sewer Authorities
Telephone and Cable Co-Op's



Watch the full video on you tube at: https://www.youtube.com/watch?v=rARovcNpiRI



NC811 Data

Locate requests, transmissions, county ticket volume and distribution

Locate Requests / Transmissions





AUG. 2019 vs 2020

TICKETS

2020: 189,362

2019: 195,594

Difference: -3.2%

TRANSMISSIONS

2020: 1,069,125

2019: 1,072,084

Difference: -.3%



Year-to-date

TICKETS

2020: 1,446,029

2019: 1,537,829

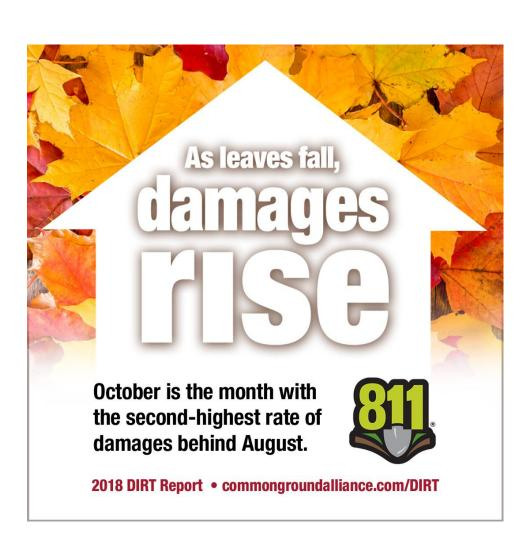
Difference: -6.0%

TRANSMISSIONS

2020: 8,263,063

2019: 8,352,845

Difference: -1.1%



Duplin	3 HR	CNCL	NEW	RXMT	UPDT	TOTAL Tickets
2019	38	8	463	23	96	628
2020	11	2	314	8	37	372
+/- Var	-71.1%	-75.0%	-32.2%	-65.2%	-61.5%	-40.8%
			Avg Locates per Day			18

Sampson	3 HR	CNCL	NEW	RXMT	UPDT	TOTAL Tickets
2019	47	10	624	24	595	1300
2020	15	15	667	12	245	954
+/- Var	-68.1%					
			Avg L	ocates per	Day	45

Columbus	3 HR	CNCL	NEW	RXMT	UPDT	TOTAL Tickets
2019	90	6	587	69	211	963
2020	14	8	721	13	168	924
+/- Var	-84.4%	33.3%	22.8%	-81.2%	-20.4%	-4.0%
			Avg Locates per Day			44

Bladen	3 HR	CNCL	NEW	RXMT	UPDT	TOTAL Tickets
2019	9	2	271	7	125	414
2020	10	3	288	17	96	414
+/- Var	11.1%	50.0%			-23.2%	0.0%
			Avg L	ocates per	Day	20

Duplin	3 HR	CNCL	NEW	RXMT	UPDT	TOTAL Tickets
2019	207	40	3185	183	551	4166
2020	120	27	3023	99	760	4029
+/- Var	-42.0%	-32.5%	-5.1%	-45.9%	37.9%	-3.3%
-			Avg L	ocates pe	r Day	24

Sampson	3 HR	CNCL	NEW	RXMT	UPDT	TOTAL Tickets
2019	155	39	4069	131	2259	6653
2020	92	48	4346	131	2040	6657
+/- Var	-40.6%	23.1%	6.8%	0.0%	-9.7%	0.1%
			Avg L	ocates pe	r Day	39

Columbus	3 HR	CNCL	NEW	RXMT	UPDT	TOTAL Tickets
2019	303	60	3928	148	1701	6140
2020	76	55	5204	109	1500	6944
+/- Var	-74.9%	-8.3%	32.5%			
			Avg L	ocates pe	r Day	41

Bladen	3 HR	CNCL	NEW	RXMT	UPDT	TOTAL Tickets
2019	36	29	2122	68	1092	3347
2020	53	31	2239	98	634	3055
+/- Var	47.2%	6.9%	5.5%	44.1%	-41.9%	-8.7%
			Avg L	ocates pe	r Day	18

County/Place	07 Jul
DUPLIN	559
ALBERTSON	5
BEULAVILLE	90
CALYPSO	7
CEDAR FORK	1
CHINQUAPIN	22
FAISON	6
GREENEVERS	2
HARRELLS	3
KENANSVILLE	38
MAGNOLIA	14
MOUNT OLIVE	26
PINK HILL	27
ROSE HILL	44
SCOTTS STORE	1
TEACHEY	17
WALLACE	67
WARSAW	189

County/Place	07 Jul
SAMPSON	901
AUTRYVILLE	16
BONNETSVILLE	2
CLEMENT	9
CLINTON	395
DELWAY	3
FAISON	4
FALCON	3
GARLAND	86
GARLAND HARRELLS	86 1
	86 1 1
HARRELLS	1
HARRELLS IVANHOE	1
HARRELLS IVANHOE MINGO	1 1 33
HARRELLS IVANHOE MINGO NEWTON GROVE	1 1 33 32
HARRELLS IVANHOE MINGO NEWTON GROVE PLAIN VIEW	1 33 32 40

County/Place	07 Jul
COLUMBUS	823
BEAVER DAM	1
BOARDMAN	3
BOLTON	29
BRUNSWICK	5
BUG HILL	4
CERRO GORDO	9
CHADBOURN	111
CLARENDON	75
DELCO	75
DOTHAN	1
EVERGREEN	6
FAIR BLUFF	16
GUIDEWAY	1
HALLSBORO	8
IRONHILL	5

LAKE WACCAMAW	37
NAKINA	39
PIREWAY	3
PLEASANT PLAINS	2
RICO	2
RIEGELWOOD	38
ROSELAND	2
SANDY PLAIN	2
SANDYFIELD	5
TABOR CITY	59
WHITES CROSSING	4
WHITEVILLE	276
WILLIAMS	4
WILLIAMSON CROSSROAD	1

County/Place	07 Jul
BLADEN	329
ABBOTTSBURG	1
BLADENBORO	7 6
CLARKTON	17
COUNCIL	8
DUBLIN	30
EAST ARCADIA	5
ELIZABETHTOWN	109
KELLY	7
LISBON	8
MURPHYTOWN	8 1 2
ROSINDALE	
ROWAN	3
TAR HEEL	12
WESTBROOK	3
WHITE LAKE	35
WHITE OAK	12



Follow Team NC811 on Facebook @TeamNC811

ELECTION DAY IS COMING

Tuesday, November 3, 2020

The deadline to register online to vote is Friday, October 9, 2020





www.ncsbe.gov



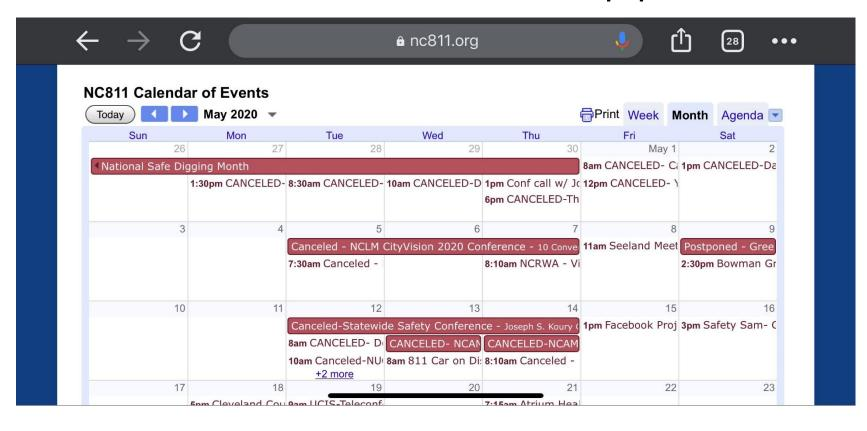


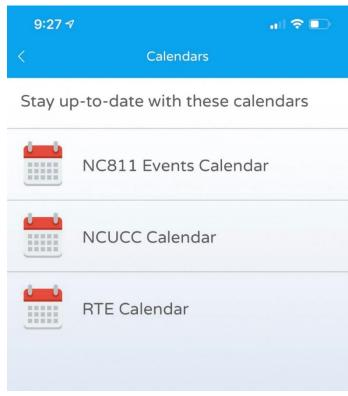






For information on nc811 and ncucc events, visit the calendar section of nc811.org or the nc811 app







Ann Rushing
Education Manager
Office Phone: 336-855-5760
Cell Phone: 336-944-5518

email: annrushing@nc811.org



Brian Morehouse

Education Liaison - Western Region

Office Phone: 336-855-5760 Cell Phone: 336-482-6890

email: bmorehouse@nc811.org



Howard Corey

Education Liaison - Eastern Region

Office Phone: 336-855-5760 Cell Phone: 336-317-5999 email: howard@nc811.org



Parrish Reddick

Education Liaison - Piedmont Region

Office Phone: 336-855-5760 Cell Phone: 336-707-4528 email: parrish@nc811.org



Tami Stout

Education Liaison - SW Region Office Phone: 336-855-5760 Cell Phone: 336-601-8644 email: tami@nc811.org



Steven Moore

Media Relations Specialist Office Phone: 336-855-5760 Cell Phone: 336-382-4109 email: smoore@nc811.org



Thank you for your time and attention.

You can get a PDF copy of this presentation on

www.ncucc.org

Use the UCC Issues form to voice your concerns to both local and state level UCC meetings in North Carolina. Available on both the NCUCC website and the NC811 app.

If you would like to watch this Zoom meeting at a later date or share it with others, please visit ncucc.org. Go to County UCC's. The video will be listed under the month and year the meeting took place.