


Virtual UCC Meetings with Zoom

- The meeting room will be locked upon the start of the meeting for security.
- Every meeting will be recorded and the video will be posted on the ncucc.org website
- In the chat section please type your name, company name, email and phone number
- Participant feature raise hand. The meeting facilitator will acknowledge you.
- For those dialing in, *6 will mute and unmute you. When you are not speaking, please
 put your phone on mute.
- If you miss the Zoom meeting you can watch the meeting by using the video link provided on ncucc.org. Visit your county UCC page for a listing of past meeting videos.



A message from the NC811 Executive Director



- SAT 2.0 Immediate processing of single address ticket
- August 11th was a success with interviews/geo-fencing of Home Depot/Find Safety Sam Contest & Racing
- Grants for Tailgate Wraps
- Project planning to reduce update tickets



NC811 Tailgate Wrap Grant Campaign 2020



Municipalities
Rural Water Corporations
Water and Sewer Authorities
Telephone and Cable Co-Op's



Watch the full video on you tube at: https://www.youtube.com/watch?v=rARovcNpiRI



NC811 Data

Locate requests, transmissions, county ticket volume and distribution

Locate Requests / Transmissions





AUG. 2019 vs 2020

TICKETS

2020: 189,354

2019: 195,594

Difference: -3.19%

TRANSMISSIONS

2020: 1,060,382

2019: 1,072,084

Difference: -1.09%



Year-to-date

TICKETS

2020: 1,446,021

2019: 1,537,829

Difference: -5.96%

TRANSMISSIONS

2020: 8,254,320

2019: 8,352,845

Difference: -1.17%



YTD stats compared with previous year

Cleveland		3 HR	CNCL	NEW	RXMT	UPDT	Total Tickets
	2019	485 434	114 82	8011 6962	360 356	3497 3402	12467 11236
+/- Var	2020	-10.5%	-28.1%	-13.1%	-1.1%	-2.7%	-9.9%
					Avg Locates per Day		66

YTD stats compared with previous year

Gaston	3 HR	CNCL	NEW	RXMT	UPDT	Total Tickets
2019	981	213	20536	493	7565	29788
2020	1042	244	20403	590	7437	29716
+/- Var	6.2%	14.6%	-0.6%	19.7%	-1.7%	-0.2%
				Avg Locates		
				Avg Locates per Day		175

YTD stats compared with previous year

Rutherford	3 HR	CNCL	NEW	RXMT	UPDT	Total Tickets
2019	259	51	4882	200	1547	6939
2020	128	72	4931	163	1488	6782
+/- Var	-50.6%	41.2%	1.0%	-18.5%	-3.8%	-2.3%
				Avg Locates		
				per Day		40

2020 stats compared with 2019

Cleveland		3 HR	CNCL	NEW	RXMT	UPDT	Total Tickets
	2019	41	17	944	23	398	1423
	2020	182	12	1027	99	383	1703
+/- Var		343.9%	-29.4%	8.8%	330.4%	-3.8%	19.7%
					Avg I ocates		
					Avg Locates per Day		81

2020 stats compared with 2019

Gaston	3 HR	CNCL	NEW	RXMT	UPDT	Total Tickets
2019	116	24	2631	87	816	3674
2020	331	20	2532	116	1315	4314
+/- Var	185.3%	-16.7%	-3.8%	33.3%	61.2%	17.4%
				Avg Locates per Day		205

2020 stats compared with 2019

Rutherford		3 HR	CNCL	NEW	RXMT	UPDT	Total Tickets
	2019	39	11	700	23	242	1015
	2020	30	13	776	28	167	1014
+/- V ar		-23.1%	18.2%	10.9%	21.7%	-31.0%	-0.1%
					Avg I ocates		
					Avg Locates per Day		48

County Ticket Distribution

CLEVELAND	1703
BELWOOD	3
BOILING SPRINGS	145
CASAR	31
EARL	2
FALLSTON	12
GROVER	77
KINGS MOUNTAIN	371
KINGSTOWN	1
LATTIMORE	17
LAWNDALE	66
LIGHT OAK	2
MOORESBORO	44
OAKGROVE	2
PATTERSON SPRINGS	8
POLKVILLE	5
SHELBY	891
STONY POINT	1
WACO	25

County Ticket Distribution

GASTON	4314
ALEXIS	6
BELMONT	768
BESSEMER CITY	142
CHERRYVILLE	197
CRAMERTON	163
DALLAS	329
GASTONIA	1538
GROVES	2
HIGH SHOALS	8
KINGS MOUNTAIN	26
LORAY MILLS	1
LOWELL	43
MCADENVILLE	13
MOUNT HOLLY	887
RANLO	23
SOUTH GASTONIA	13
STANLEY	155

County Ticket Distribution

RUTHERFORD	1014
BOSTIC	39
BRICE	10
CAROLEEN	2
CHIMNEY ROCK	28
CHIMNEY ROCK VILLAGE	1
CLIFFSIDE	115
ELLENBORO	73
FOREST CITY	330
GILKEY	3
GREEN HILL	2
HENRIETTA	6
LAKE LURE	72
MOUNT VERNON	1
RUTHERFORDTON	263
SPINDALE	51
THERMAL CITY	2
UNION MILLS	16



Follow Team NC811 on Facebook @TeamNC811



ELECTION DAY IS COMING

Tuesday, November 3, 2020

The deadline to register online to vote is Friday, October 9, 2020

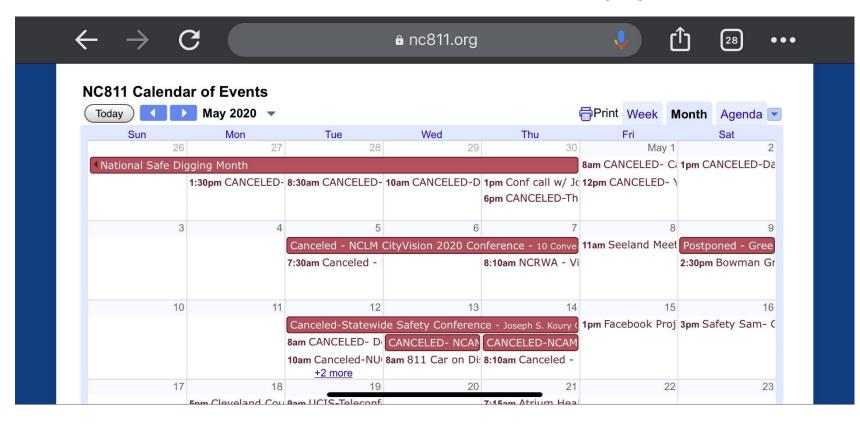


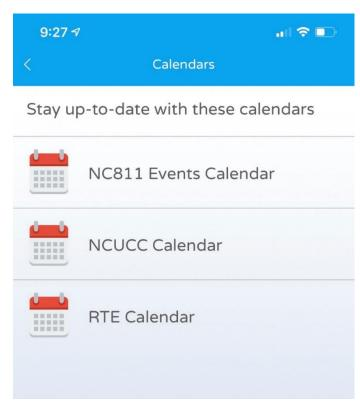


www.ncsbe.gov



For information on nc811 and ncucc events, visit the calendar section of nc811.org or the nc811 app







Ann Rushing
Education Manager
Office Phone: 336-855-5760
Cell Phone: 336-944-5518

email: annrushing@nc811.org



Brian Morehouse

Education Liaison - Western Region

Office Phone: 336-855-5760 Cell Phone: 336-482-6890

email: bmorehouse@nc811.org



Howard Corey

Education Liaison - Eastern Region

Office Phone: 336-855-5760 Cell Phone: 336-317-5999 email: howard@nc811.org



Parrish Reddick

Education Liaison - Piedmont Region

Office Phone: 336-855-5760 Cell Phone: 336-707-4528 email: parrish@nc811.org



Tami Stout

Education Liaison - SW Region Office Phone: 336-855-5760 Cell Phone: 336-601-8644 email: tami@nc811.org



Steven Moore

Media Relations Specialist Office Phone: 336-855-5760 Cell Phone: 336-382-4109 email: smoore@nc811.org



Thank you for your time and attention.

You can get a PDF copy of this presentation on

www.ncucc.org

Use the UCC Issues form to voice your concerns to both local and state level UCC meetings in North Carolina. Available on both the NCUCC website and the NC811 app.

If you would like to watch this Zoom meeting at a later date or share it with others, please visit ncucc.org. Go to County UCC's. The video will be listed under the month and year the meeting took place.