


Virtual UCC Meetings with Zoom

- The meeting room will be locked upon the start of the meeting for security.
- Every meeting will be recorded and the video will be posted on the ncucc.org website
- In the chat section please type your name, company name, email and phone number
- Participant feature raise hand. The meeting facilitator will acknowledge you.
- For those dialing in, *6 will mute and unmute you. When you are not speaking, please
 put your phone on mute.
- If you miss the Zoom meeting you can watch the meeting by using the video link provided on ncucc.org. Visit your county UCC page for a listing of past meeting videos.



A message from the NC811 Executive Director



- SAT 2.0 Immediate processing of single address ticket
- August 11th was a success with interviews/geo-fencing of Home Depot/Find Safety Sam Contest & Racing
- Grants for Tailgate Wraps
- Project planning to reduce update tickets



NC811 Tailgate Wrap Grant Campaign 2020



Municipalities
Rural Water Corporations
Water and Sewer Authorities
Telephone and Cable Co-Op's



Watch the full video on you tube at: https://www.youtube.com/watch?v=rARovcNpiRI



NC811 Data

Locate requests, transmissions, county ticket volume and distribution

Locate Requests / Transmissions





AUG. 2019 vs 2020

TICKETS

2020: 189,362

2019: 195,594

Difference: -3.2%

TRANSMISSIONS

2020: 1,069,125

2019: 1,072,084

Difference: -.3%



Year-to-date

TICKETS

2020: 1,446,029

2019: 1,537,829

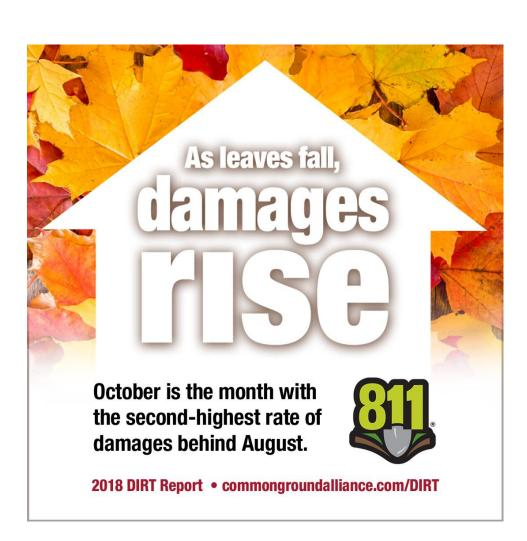
Difference: -6.0%

TRANSMISSIONS

2020: 8,263,063

2019: 8,352,845

Difference: -1.1%



2020 stats compared with 2019

Jones	3 HR	CNCL	NEW	RXMT	UPDT	Total Tickets
2019	3	7	85	1	10	106
2020) 3	3	108	5	11	130
+/- Va	0.0%	-57.1%	27.1%	400.0%	10.0%	22.6%
				Locates p	er day	6

2020 stats compared with 2019

Onslow	3 HR	CNCL	NEW	RXMT	UPDT	Total Tickets
2019	101	30	1677	54	678	2540
2020	32	26	1511	86	296	1951
+/- Var						
•				Locates	per day	93

YTD stats compared with previous year

Jones	3 HR	CNCL	NEW	RXMT	UPDT	Total Tickets
2019	17	12	712	25	270	1036
2020	26	9	664	23	224	946
+/- Var						
				Locates pe	er day	6

YTD stats compared with previous year

Onslow	3 HR	CNCL	NEW	RXMT	UPDT	Total Tickets
2019	454	200	12609	468	3705	17436
2020	355	207	12783	733	2622	16700
+/- Var	-21.8%	3.5%	1.4%	56.6%	-29.2%	-4.2%
				Locates p	er day	98

County Ticket Distribution

County/Place	07 Jul
JONES	139
HARGETTS CROSSROADS	2
MAYSVILLE	10
PLEASANT HILL	4
POLLOCKS	1
POLLOCKSVILLE	63
SASSERS MILL	1
TRENTON	57
WISE FORK	1

County Ticket Distribution

BEAR CREEK BELGRADE CAMP LEJEUNE CATHERINE LAKE GREGORY FORKS HALF MOON HAWS RUN HOLLY RIDGE HUBERT JACKSONVILLE MIDWAY PARK NEW RIVER STATION 2 2 2 3 3 4 4 6 7 7 7 7 7 7 7 7 7 7 7 7 7 7 7 7 7	County/Place	07 Jul
BELGRADE CAMP LEJEUNE CATHERINE LAKE GREGORY FORKS HALF MOON HAWS RUN HOLLY RIDGE HUBERT JACKSONVILLE MIDWAY PARK NEW RIVER STATION 130 140 140 140 140 140 140 140	ONSLOW	2180
CAMP LEJEUNE CATHERINE LAKE GREGORY FORKS HALF MOON HAWS RUN HOLLY RIDGE HUBERT JACKSONVILLE MIDWAY PARK NEW RIVER STATION 140 221 222 223 224 225 226 227 227 227 227 227 227	BEAR CREEK	2
CATHERINE LAKE GREGORY FORKS HALF MOON HAWS RUN HOLLY RIDGE HUBERT JACKSONVILLE MIDWAY PARK NEW RIVER STATION 2 2 2 2 2 2 2 3 3 4 4 4 4 4 4 4 4 4 4 4	BELGRADE	13
GREGORY FORKS HALF MOON HAWS RUN HOLLY RIDGE HUBERT JACKSONVILLE MIDWAY PARK NEW RIVER STATION GREGORY FORKS 3 3 3 4 6 7 7 7 7 7 7 7 7 7 7 7 7	CAMP LEJEUNE	140
HALF MOON HAWS RUN HOLLY RIDGE HUBERT JACKSONVILLE MIDWAY PARK NEW RIVER STATION 22 A C C C C C C C C C C C C C C C C C C	CATHERINE LAKE	2
HAWS RUN HOLLY RIDGE HUBERT JACKSONVILLE MIDWAY PARK NEW RIVER STATION 2 2 2 2 3 4 4 4 4	GREGORY FORKS	3
HOLLY RIDGE HUBERT JACKSONVILLE MIDWAY PARK NEW RIVER STATION 144 A 64	HALF MOON	2
HUBERT 134 JACKSONVILLE 828 MIDWAY PARK 9 NEW RIVER STATION 46	HAWS RUN	2
JACKSONVILLE828MIDWAY PARK9NEW RIVER STATION46	HOLLY RIDGE	144
MIDWAY PARK STATION 46	HUBERT	134
NEW RIVER STATION 46	JACKSONVILLE	828
	MIDWAY PARK	9
NORTH TOPSAIL BEACH 65	NEW RIVER STATION	46
	NORTH TOPSAIL BEACH	65
PALA ALTO 2	PALA ALTO	2

PINEY GREEN	52
PUMPKIN CENTER	1
RICHLANDS	162
SNEADS FERRY	415
SOUTHWEST	6
SURF CITY	22
SWANSBORO	117
TARAWA TERRACE I	5
TARAWA TERRACE II	2
VERONA	3
WHITE OAK ESTATES	3



Follow Team NC811 on Facebook @TeamNC811

ELECTION DAY IS COMING

Tuesday, November 3, 2020

The deadline to register online to vote is Friday, October 9, 2020





www.ncsbe.gov



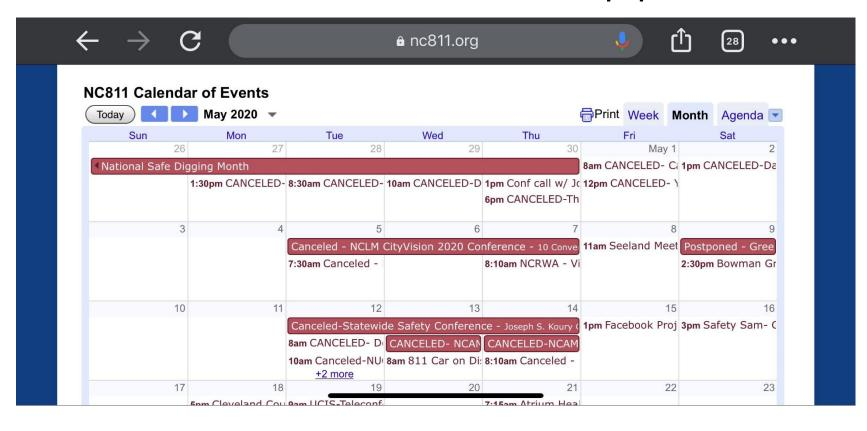


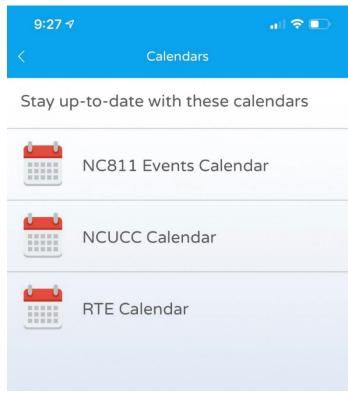






For information on nc811 and ncucc events, visit the calendar section of nc811.org or the nc811 app







Ann Rushing
Education Manager
Office Phone: 336-855-5760
Cell Phone: 336-944-5518

email: annrushing@nc811.org



Brian Morehouse

Education Liaison - Western Region

Office Phone: 336-855-5760 Cell Phone: 336-482-6890

email: bmorehouse@nc811.org



Howard Corey

Education Liaison - Eastern Region

Office Phone: 336-855-5760 Cell Phone: 336-317-5999 email: howard@nc811.org



Parrish Reddick

Education Liaison - Piedmont Region

Office Phone: 336-855-5760 Cell Phone: 336-707-4528 email: parrish@nc811.org



Tami Stout

Education Liaison - SW Region Office Phone: 336-855-5760 Cell Phone: 336-601-8644 email: tami@nc811.org



Steven Moore

Media Relations Specialist Office Phone: 336-855-5760 Cell Phone: 336-382-4109 email: smoore@nc811.org



Thank you for your time and attention.

You can get a PDF copy of this presentation on

www.ncucc.org

Use the UCC Issues form to voice your concerns to both local and state level UCC meetings in North Carolina. Available on both the NCUCC website and the NC811 app.

If you would like to watch this Zoom meeting at a later date or share it with others, please visit ncucc.org. Go to County UCC's. The video will be listed under the month and year the meeting took place.