


Virtual UCC Meetings with Zoom

- The meeting room will be locked upon the start of the meeting for security.
- Every meeting will be recorded and the video will be posted on the ncucc.org website
- In the chat section please type your name, company name, email and phone number
- Participant feature raise hand. The meeting facilitator will acknowledge you.
- For those dialing in, *6 will mute and unmute you. When you are not speaking, please put your phone on mute.
- If you miss the Zoom meeting you can watch the meeting by using the video link provided on ncucc.org. Visit your county UCC page for a listing of past meeting videos.



A message from the NC811 Executive Director



- SAT 2.0 Immediate processing of single address ticket
- August 11th was a success with interviews/geo-fencing of Home Depot/Find Safety Sam Contest & Racing
- Grants for Tailgate Wraps
- Project planning to reduce update tickets



NC811 Tailgate Wrap Grant Campaign 2020



Municipalities
Rural Water Corporations
Water and Sewer Authorities
Telephone and Cable Co-Op's



Watch the full video on you tube at: https://www.youtube.com/watch?v=rARovcNpiRI



NC811 Data

Locate requests, transmissions, county ticket volume and distribution

Locate Requests / Transmissions





AUG. 2019 vs 2020

TICKETS

2020: 189,354

2019: 195,594

Difference: -3.19%

TRANSMISSIONS

2020: 1,060,382

2019: 1,072,084

Difference: -1.09%



Year-to-date

TICKETS

2020: 1,446,021

2019: 1,537,829

Difference: -5.96%

TRANSMISSIONS

2020: 8,254,320

2019: 8,352,845

Difference: -1.17%



Vance	3 HR	CNCL	NEW	RXMT	UPDT	TOTAL Tickets
2019	24	0	404	25	33	486
2020	7	7	325	11	38	388
+/- Var	-70.8%	100%	-19.6%	-56.0%	15.2%	-20.2%
				Avg		
				Locates per Day		18

3 HR	CNCL	NEW	RXMT	UPDT	TOTAL Tickets
25	2	211	18	68	324
3	0	157	3	4	167
-88.0%	-100.0%	-25.6%	-83.3%	-94.1%	-48.5%
			Avg		
					8
	25 3	25 2 3 0	25 2 211 3 0 157	25 2 211 18 3 0 157 3 -88.0% -100.0% -25.6% -83.3%	25 2 211 18 68 3 0 157 3 4 -88.0% -100.0% -25.6% -83.3% -94.1% Avg Locates

Franklin	3 HR	CNCL	NEW	RXMT	UPDT	TOTAL Tickets
2019	56	13	968	53	322	1412
2020	23	9	952	23	362	1369
+/- Var	-58.9%	-30.8%	-1.7%	-56.6%	12.4%	-3.0%
				Avg		
				Locates per Day		65

Granville	3 HR	CNCL	NEW	RXMT	UPDT	TOTAL Tickets
2019	26	2	515	15	178	736
2020	27	11	574	18	175	805
+/- Var	3.8%	450.0%	11.5%	20.0%	-1.7%	9.4%
				Avg		
				Locates per Day		38

Vance	3 HR	CNCL	NEW	RXMT	UPDT	TOTAL Tickets
2019	89	22	2956	109	597	3773
2020	125	32	2705	86	422	3370
+/- Var	40.4%	45.5%	-8.5%	-21.1%	-29.3%	-10.7%
				Avg		
				Locates per Day		20

Warren	3 HR	CNCL	NEW	RXMT	UPDT	TOTAL Tickets
2019	84	8	1652	86	366	2196
2020	42	14	1396	53	364	1869
+/- Var	-50.0%	75.0%	-15.5%	-38.4%	-0.5%	-14.9%
				Avg		
				Locates		
				per Day		11

Franklin	3 HR	CNCL	NEW	RXMT	UPDT	TOTAL Tickets
2019	262	94	7040	263	2319	9978
2020	152	103	7877	188	2186	10506
+/- Var	-42.0%	9.6%	11.9%	-28.5%	-5.7%	5.3%
				Avg		
				Locates per Day		62

Granville	3 HR	CNCL	NEW	RXMT	UPDT	TOTAL Tickets
2019	161	62	4076	143	1215	5657
2020	116	54	4210	123	1323	5826
+/- Var	-28.0%	-12.9%	3.3%	-14.0%	8.9%	3.0%
				Avg		
				Locates per Day		34

County Ticket Distribution

County/Place	Aug
VANCE	388
DABNEY	6
DREWRY	4
HENDERSON	313
KITTRELL	46
MIDDLEBURG	10
TOWNSVILLE	4
WILLIAMSBORO	5

County Ticket Distribution

County/Place	Aug
WARREN	167
ARCOLA	1
AXTELL	1
CHURCH HILL	3
ELAMS	6
EMBRO	2
ENTERPRISE	3
GROVE HILL	1
MACON	36
MANSON	11
NORLINA	25
OLD BETHLEHEM	1
VAUGHAN	2
WARRENTON	74
WISE	1

County Ticket Distribution ___

County/Place	Aug
FRANKLIN	1369
BUNN	76
CENTERVILLE	3
DADDYSVILLE	1
FRANKLINTON	271
INGLESIDE	1
LOUISBURG	334
PEARCES	5
PILOT	9
PINE RIDGE	1
ROCKY FORD	2
SUTTON	2
WAKE FOREST	36
WHITE LEVEL	1
YOUNGSVILLE	627

County Ticket Distribution ___

County/Place	08 Aug
GRANVILLE	805
BELLTOWN	1
BULLOCK	4
BUTNER	70
CREEDMOOR	282
CULBRETH	4
GRASSY CREEK	1
GRISSOM	8
OAK HILL	1
OXFORD	346
STEM	52
STOVALL	14
WILTON	22



Follow Team NC811 on Facebook @TeamNC811



ELECTION DAY IS COMING

Tuesday, November 3, 2020

The deadline to register online to vote is Friday, October 9, 2020

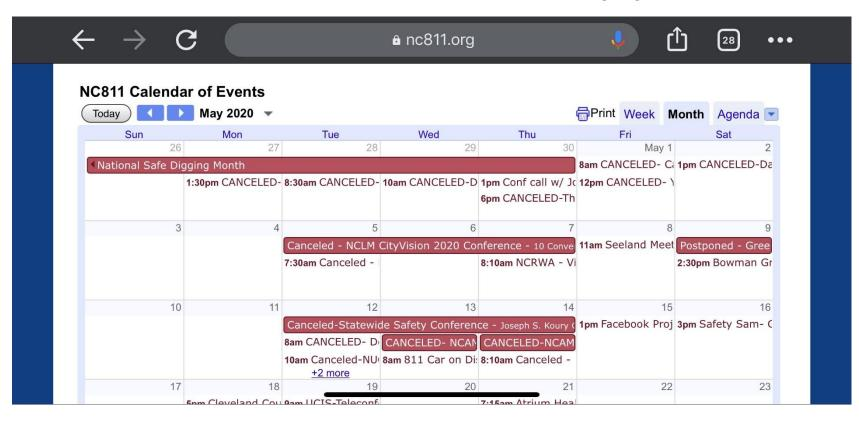


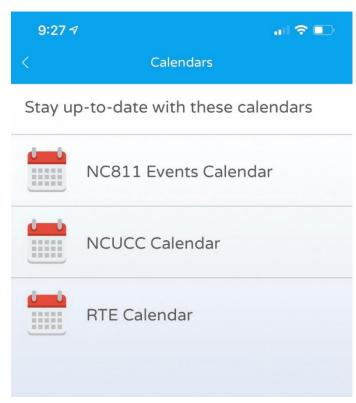


www.ncsbe.gov



For information on nc811 and ncucc events, visit the calendar section of nc811.org or the nc811 app







Ann Rushing
Education Manager
Office Phone: 336-855-5760
Cell Phone: 336-944-5518

email: annrushing@nc811.org



Brian Morehouse

Education Liaison - Western Region

Office Phone: 336-855-5760 Cell Phone: 336-482-6890

email: bmorehouse@nc811.org



Howard Corey

Education Liaison - Eastern Region

Office Phone: 336-855-5760 Cell Phone: 336-317-5999 email: howard@nc811.org



Parrish Reddick

Education Liaison - Piedmont Region

Office Phone: 336-855-5760 Cell Phone: 336-707-4528 email: parrish@nc811.org



Tami Stout

Education Liaison - SW Region Office Phone: 336-855-5760 Cell Phone: 336-601-8644 email: tami@nc811.org



Steven Moore

Media Relations Specialist Office Phone: 336-855-5760 Cell Phone: 336-382-4109 email: smoore@nc811.org



Thank you for your time and attention.

You can get a PDF copy of this presentation on

www.ncucc.org

Use the UCC Issues form to voice your concerns to both local and state level UCC meetings in North Carolina. Available on both the NCUCC website and the NC811 app.

If you would like to watch this Zoom meeting at a later date or share it with others, please visit ncucc.org. Go to County UCC's. The video will be listed under the month and year the meeting took place.