

## Virtual UCC Meetings

 Follow these video instructions to find your virtual meeting link and how to make the most of the meeting in the new MICROSOFT TEAMS platform.

https://www.youtube.com/watch?v=GC5zGkdxqb0

- In the chat section please type your name, company name & email.
- Participant feature raise hand. The meeting facilitator will acknowledge you.
- Enter the meeting with your microphone on mute and unmute your mic when you need to speak.
- Every meeting will be recorded, and the video will be posted on the ncucc.org website. You can watch the meeting by using the video link provided on ncucc.org. Visit your county UCC page for a listing of past meeting videos.

## PLANTTHEMINTHESPRING

WiscoStyle.com

#### **BY SUMMER THEY'RE IN FULL BLOOM!**



## July 2021

#### Cumberland County UCC

## **CONSTRUCTION WORKER**




What my friends think I do



What society thinks I do



What my boss thinks I do



What my kid thinks I do



What my ex thinks I do



What I actually do



Video Challenge Contest

nc811.org/811daychallenge

#811DayChallenge



### A message from our Executive Director

- NC811 is working on another prompt for updates that confirms the excavator understands the purpose of the notification type.
- Event center hybrid meeting format being tested this month.
- Increasing use of online tools pushing us to 73% online tickets.
- Stay safe out there: help educate about the reason marks and flags are present.




## NORTH CAROLINA 811 DATA

Locate requests, transmissions, county ticket volume and distribution



## LOCATE REQUESTS & TRANSMISSIONS FOR NORTH CAROLINA





#### TICKETS

2021: 210,816 2020: 195,058

Difference: 8.1%

#### TRANSMISSIONS

2021: 1,180,569 2020: 1,103,410 Difference: 7%





#### TICKETS

2021: 1,169,472 2020: 1,061,222 Difference: 10.2%

#### TRANSMISSIONS

2021: 6,563,872 2020: 6,080,819 Difference: 7.9%

## COUNTY TICKET VOLUME

2021 stats compared with 2020

		3 HR	CNCL	NEW	RXMT	UPDT	TOTAL
	2020	86	32	2262	61	975	3416
	2021	115	60	3975	54	1490	5694
	+/- Var	33.7%	87.5%	75.7%	-11.5%	52.8%	66.7%
1					Locates pe	er day	285

## COUNTY TICKET VOLUME

YTD stats compared with previous year

		3 HR	CNCL	NEW	RXMT	UPDT	TOTAL
	2020	341	215	13792	342	6363	21053
	2021	569	251	18895	442	7264	27421
+	-/- Var	66.9%	16.7%	37.0%	29.2%	14.2%	30.2%
					Locates pe	er day	218

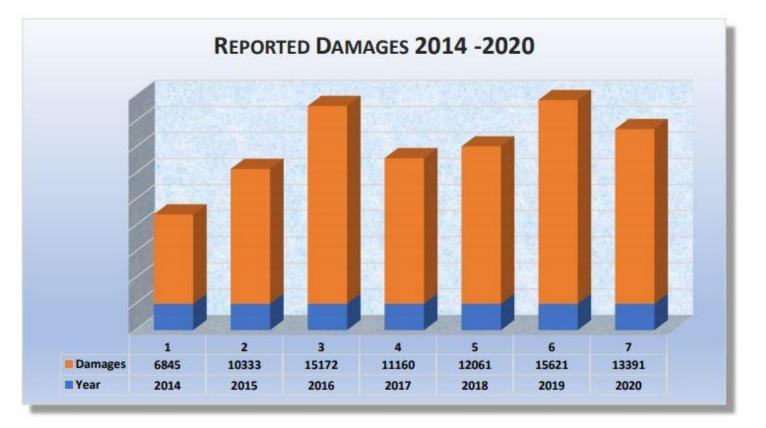
## COUNTY TICKET DISTRIBUTION



BETHANY CROSSROADS5CEDAR CREEK6CUMBERLAND6EAST FAYETTEVILLE33EASTOVER292FALCON1119FAYETTEVILLE4188FENIX1FORT BRAGG192GODWIN79GRAYS CREEK41HOPE MILLS358LINDEN87POPE AIR FORCE BASE44SPRING LAKE62VANDER6	County/Place	06 Jun		
CEDAR CREEK66CUMBERLAND66EAST FAYETTEVILLE33EASTOVER292FALCON1119FAYETTEVILLE4188FENIX11FORT BRAGG192GODWIN79GRAYS CREEK41HOPE MILLS358LINDEN87POPE AIR FORCE BASE44SPRING LAKE62VANDER66	CUMBERLAND	5694		
CUMBERLAND66EAST FAYETTEVILLE33EASTOVER292FALCON1119FAYETTEVILLE4188FENIX1FORT BRAGG192GODWIN79GRAYS CREEK41HOPE MILLS358LINDEN87POPE AIR FORCE BASE44SPRING LAKE62VANDER64	BETHANY CROSSROADS	5		
EAST FAYETTEVILLE3EASTOVER292FALCON1119FAYETTEVILLE4188FENIX1FORT BRAGG192GODWIN799GRAYS CREEK411HOPE MILLS358LINDEN877POPE AIR FORCE BASE447SPRING LAKE622VANDER667	CEDAR CREEK	6		
EASTOVER292FALCON1119FAYETTEVILLE4188FENIX1FORT BRAGG192GODWIN79GRAYS CREEK41HOPE MILLS358LINDEN87POPE AIR FORCE BASE44SPRING LAKE62VANDER64	CUMBERLAND	6		
FALCON1119FAYETTEVILLE4188FENIX1FORT BRAGG192GODWIN799GRAYS CREEK411HOPE MILLS3558LINDEN877POPE AIR FORCE BASE447SPRING LAKE627VANDER677	EAST FAYETTEVILLE	3		
FAYETTEVILLE4188FENIX1FORT BRAGG192GODWIN792GRAYS CREEK41HOPE MILLS358LINDEN87POPE AIR FORCE BASE44SPRING LAKE62STEDMAN117VANDER6	EASTOVER	292		
FENIX1FORT BRAGG192GODWIN79GRAYS CREEK41HOPE MILLS358LINDEN87POPE AIR FORCE BASE44SPRING LAKE62STEDMAN117VANDER6	FALCON	119		
FORT BRAGG192GODWIN79GRAYS CREEK41HOPE MILLS358LINDEN87POPE AIR FORCE BASE44SPRING LAKE62STEDMAN117VANDER6	FAYETTEVILLE	4188		
GODWIN79GRAYS CREEK41HOPE MILLS358LINDEN87POPE AIR FORCE BASE44SPRING LAKE62STEDMAN117VANDER64	FENIX	1		
GRAYS CREEK41HOPE MILLS358LINDEN87POPE AIR FORCE BASE44SPRING LAKE62STEDMAN117VANDER64	FORT BRAGG	192		
HOPE MILLS358LINDEN87POPE AIR FORCE BASE44SPRING LAKE62STEDMAN117VANDER64	GODWIN	79		
LINDEN87POPE AIR FORCE BASE44SPRING LAKE62STEDMAN117VANDER66	GRAYS CREEK	41		
POPE AIR FORCE BASE44SPRING LAKE62STEDMAN117VANDER64	HOPE MILLS	358		
SPRING LAKE62STEDMAN117VANDER66	LINDEN	87		
STEDMAN117VANDER66	POPE AIR FORCE BASE	44		
VANDER 6	SPRING LAKE	62		
	STEDMAN	117		
WADE 88	VANDER	6		
	WADE	88		

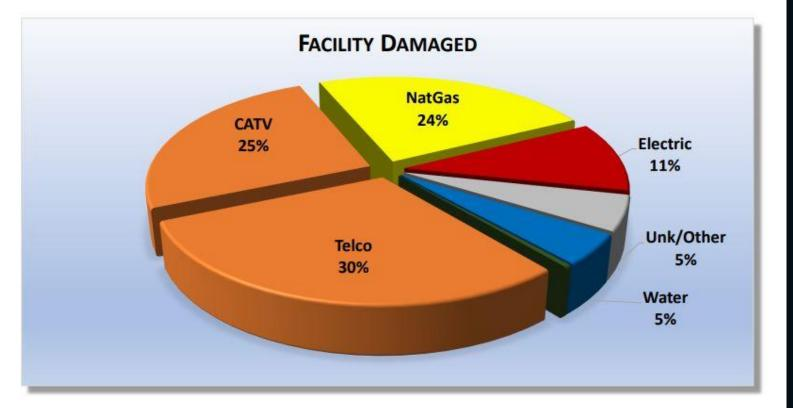


# 2020 DAMAGES RECAP



NC811, Year 2020: 13,391 Damage Events in 97 Counties

Facility Damaged	Events	% of Grand Total		
Telco	3982	29.74%		
CATV	3362	25.11%		
NatGas	3195	23.86%		
Electric	1446	10.80%		
Unk/Other	721	5.38%		
Water	629	4.70%		
Sewer	56	0.42%		
Grand Total	13391	100%		



NC811, Year 2020: 13,391 Damage Events in 97 Counties



2020 DAMAGES RECAP

## Carolina www.nc811.org

# 2020 DAMAGES RECAP

## Who Was Doing What When Something Was Damaged? Excavator Unk/ Gran

		Excav	ator	_	_						
	Contractor	Municipality	Occupant	Utility	Unk/ Other	State	Developer	County	Farmer	Grand Total	GT%
Water	1543	372	35	140	12	1	- 4	7	1	2115	15.79%
Telco	1963	2	3	19	5		1			1993	14.88%
Unk/Other*	1272	50	172	8	148	3	2	3		1658	12.38%
Electric	1423	58	6	116	4	1		2		1610	12.02%
NatGas	1248	78	3	83	3			1		1416	10.57%
Sewer	989	139	34	30	8		3			1203	8.98%
Landscaping	498	1	158	1	14		2			674	5.03%
CATV	531		1		3					535	4.00%
Fencing	382		86	1	7		1			477	3.56%
Drainage	225	11	45		20	5			1	307	2.29%
Irrigation	209	6	29	1						245	1.83%
Grading	219	1	20		3					243	1.81%
Road Work	213	6	4		2	4	3			232	1.73%
Storm Drain/Culv	154	13	4		2	3	1			177	1.32%
Driveway	67	2	23		6	1				99	0.74%
Construction	78		4		3					85	0.63%
Pole	62	5	2	10	1					80	0.60%
Street Light	63									63	0.47%
Curb/Sidewalk	51	9	1	1						62	0.46%
Site Dev	41		2							43	0.32%
Traffic Signal	34									34	0.25%
Milling	12									12	0.09%
Demolition	10									10	0.07%
Traffic Sign	4	1	1							6	0.04%
Railroad	2				1					3	0.02%
Agriculture	1		1		1					3	0.02%
Waterway Imp	2									2	0.01%
Eng/Surveying	2									2	0.01%
Liquid Pipeline				1						1	0.01%
Steam	1									1	0.01%
Grand Total	11299	754	634	411	243	18	17	13	2	13391	100%
	84.38%	5.63%	4.73%	3.07%	1.81%	0.13%	0.13%	0.10%	0.01%		

\*Unk/Other = Work types known, but not categorized

NC811, Year 2020: 13,391 Damage Events in 97 Counties



# 2021 CALENDAR OF EVENTS

## iRacing





NC811 and Full Throttle Performance Sim Racing League have teamed up to bring you all the racing action for the 2nd half of the 2021 racing season. NC811 will be the title sponsor for the events coming to you from August to November 2021. A 12 regular season race schedule with a (4) race championship run will determine the 811 Call Before You Dig Championship Cup for 2021. These races will be streamed live to you every Sunday night at 8 pm. This is some action-packed racing with a 43-car grid. Come follow this exciting racing adventure.

https://www.facebook.com/fullthrottlesimracing

# MEETINGS



#### 2Q21 Friday, July 16 Teams Meeting 8:30 to 10:30

Contact Stephanie Brown for a meeting invite. Stephanie@nc811.org NC Underground Damage Prevention Review Board

Tuesday, July 20 Virtual Meeting Starts at 10

#### **State UCC Meeting**

Tuesday, July 13 Teams Meeting Starts at 10



August 18, 2021 Teams Meeting 11:00 – 1:00

Go to the UCC events calendar for a link to join. *ncucc.org* 

# For information on NC811 & NCUCC events, visit the calendar section of nc811.org or the nc811 app.

Sunday		Monday	Tuesday	Wednesday	Thursday	Friday	Saturday
Jun 27 🛪	×.	28 🔆 1:30 PM Coastal Carolina (	29	30 12:30 PM 🗞 NCRWA Train	Jul 1	2	3
4		5 Independence Day Holida	6	7	8	9	10
11		12	13	14	15 6 PM City of Oxford Bike I	16 8:30 AM 또 NC811 2Q Boa	17
18 4 PM NCBIA-Annual Con	f	19 8 AM NCBIA Annual Confi	20 8 AM NCBIA-Annual Conf 10 AM Underground I <i>C</i> 1 PM Cape Fear CC - Elect	21 8 AM NCBIA-Annual Conf	22 1 PM 😥 Fayetteville Techi	23	24
25		26	27 9 AM Ag Safety Day - Roc	28	29 10 AM <i>P</i> Lowe's Tool Rer 12 PM NUCA Open	30	31



# **EDUCATION TEAM** NC811



Ann Rushing Education Manager Office Phone: 336-855-5760 Cell Phone: 336-944-5518 email: <u>annrushing@nc811.org</u>



#### **Brian Morehouse**

Education Liaison Western Region Office Phone: 336-855-5760 Cell Phone: 336-482-6890 email: <u>bmorehouse@nc811.org</u>



Howard Corey Education Liaison Eastern Region Office Phone: 336-855-5760 Cell Phone: 336-317-5999 email: <u>howard@nc811.org</u>



#### **Parrish Reddick**

Education Liaison Piedmont Region Office Phone: 336-855-5760 Cell Phone: 336-707-4528 email: <u>parrish@nc811.org</u>



Tami Stout Education Liaison SW Region Office Phone: 336-855-5760 Cell Phone: 336-601-8644 email: tami@nc811.org



#### **Steven Moore**

Media Relations Specialist Office Phone: 336-855-5760 Cell Phone: 336-382-4109 email: <u>smoore@nc811.org</u>



Thank you for your time and attention. You can get a PDF copy of this presentation on

#### www.ncucc.org



Use the UCC Issues form to voice your concerns to both local and state level UCC meetings in North Carolina. Available on both the NCUCC website and the NC811 app. If you would like to watch this TEAM meeting at a later date or share it with others, please visit ncucc.org. Go to County UCC's. The video will be listed under the month and year the meeting took place.