

Virtual UCC Meetings

 Follow these video instructions to find your virtual meeting link and how to make the most of the meeting in the new MICROSOFT TEAMS platform.

https://www.youtube.com/watch?v=GC5zGkdxqb0

- In the chat section please type your name, company name & email.
- Participant feature raise hand. The meeting facilitator will acknowledge you.
- Enter the meeting with your microphone on mute and unmute your mic when you need to speak.
- Every meeting will be recorded, and the video will be posted on the ncucc.org website. You can watch the meeting by using the video link provided on ncucc.org. Visit your county UCC page for a listing of past meeting videos.

PLANTTHEMINTHESPRING

WiscoStyle.com

BY SUMMER THEY'RE IN FULL BLOOM!



July 2021

Jones/Onslow UCC

CONSTRUCTION WORKER




What my friends think I do



What society thinks I do



What my boss thinks I do



What my kid thinks I do



What my ex thinks I do



What I actually do



Video Challenge Contest

nc811.org/811daychallenge

#811DayChallenge



A message from our Executive Director

- NC811 is working on another prompt for updates that confirms the excavator understands the purpose of the notification type.
- Event center hybrid meeting format being tested this month.
- Increasing use of online tools pushing us to 73% online tickets.
- Stay safe out there: help educate about the reason marks and flags are present.




NORTH CAROLINA 811 DATA

Locate requests, transmissions, county ticket volume and distribution



LOCATE REQUESTS & TRANSMISSIONS FOR NORTH CAROLINA





TICKETS

2021: 210,816 2020: 195,058

Difference: 8.1%

TRANSMISSIONS

2021: 1,172,567 2020: 1,103,410 Difference: 6.3%





TICKETS

2021: 1,169,472 2020: 1,061,222 Difference: 10.2%

TRANSMISSIONS

2021: 6,555,870 2020: 6,080,819 Difference: 7.8%

2021 stats compared with 2020

| | Jones | | 3 HR | CNCL | NEW | RXMT | UPDT | Total Tickets |
|---|-------|---------|--------|---------|--------|-----------------|---------|------------------|
| | | 2020 | 1 | 1 | 67 | 3 | 40 | 112 |
| | | 2021 | 5 | 52 | 420 | 6 | 473 | 956 |
| | | +/- Var | 400.0% | 5100.0% | 526.9% | 100.0% | 1082.5% | 753.6% |
| 1 | | | | | | Locates per day | | 48 |

2021 stats compared with 2020

| | Onslow | 3 HR | CNCL | NEW | RXMT | UPDT | Total Tickets |
|---|---------|-------------|-------|-------|-----------------|-------|------------------|
| | 2020 | 31 | 23 | 1661 | 69 | 375 | 2159 |
| | 2021 | 38 | 29 | 2063 | 72 | 740 | 2942 |
| | +/- Var | 22.6% | 26.1% | 24.2% | 4.3% | 97.3% | 36.3% |
| 1 | | | | | Locates per day | | 147 |

YTD stats compared with previous year

| Jones | 3 HR | CNCL | NEW | RXMT | UPDT | Total Tickets |
|---------|--------|---------|--------|-----------------|--------|------------------|
| 2020 | 18 | 5 | 464 | 14 | 176 | 677 |
| 2021 | 54 | 67 | 1053 | 25 | 787 | 1986 |
| +/- Var | 200.0% | 1240.0% | 126.9% | 78.6% | 347.2% | 193.4% |
| | | | | Locates per day | | 16 |

YTD stats compared with previous year

| Onslow | 3 HR | CNCL | NEW | RXMT | UPDT | Total Tickets |
|---------|--------|--------|-------|-----------------|-------|------------------|
| 2020 | 269 | 165 | 9621 | 584 | 1930 | 12569 |
| 2021 | 193 | 129 | 10433 | 398 | 3128 | 14281 |
| +/- Var | -28.3% | -21.8% | 8.4% | -31.8% | 62.1% | 13.6% |
| | | | | Locates per day | | 113 |

COUNTY TICKET DISTRIBUTION

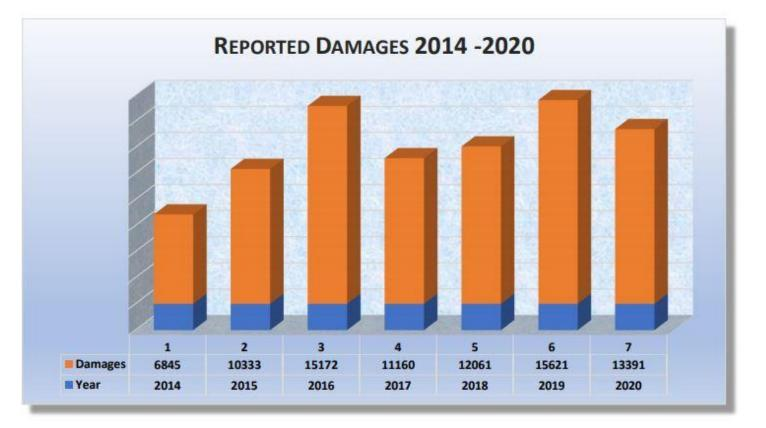
| County/Place | 06 Jun |
|---------------------|--------|
| JONES | 956 |
| COMFORT | 2 |
| HARGETTS CROSSROADS | 3 |
| JONES CORNER | 22 |
| MAYSVILLE | 81 |
| PLEASANT HILL | 2 |
| POLLOCKS | 2 |
| POLLOCKSVILLE | 794 |
| TRENTON | 44 |
| WISE FORK | 6 |

COUNTY TICKET DISTRIBUTION

| County/Place | 06 Jun | HOLLY RIDGE | 154 | TARAWA TERRACE I | 5 |
|--------------------|--------|---------------------|------|-------------------|------------------|
| ONSLOW | 2942 | HUBERT | 134 | TARAWA TERRACE II | 2 |
| ARAGONA VILLAGE | 1 | JACKSONVILLE | 1426 | VERONA | 1 |
| BEAR CREEK | 1 | MIDWAY PARK | 17 | WALNUT CREEK | 1 |
| BELGRADE | 10 | NEW RIVER STATION | 16 | WHITE OAK ESTATES | 258 |
| BRANCHWOOD | 1 | NORTH TOPSAIL BEACH | 45 | | |
| CAMP LEJEUNE | 249 | PALA ALTO | 2 | | |
| CATHERINE LAKE | 2 | PINEY GREEN | 12 | | |
| COUNTRY CLUB HILLS | 1 | PUMPKIN CENTER | 2 | | |
| DIXON | 4 | RAINTREE | 1 | "公司"的"公司"的"公司" | |
| FOLKSTONE | 3 | RICHLANDS | 160 | 「「「なる」を示い | |
| GUM BRANCH | 2 | SNEADS FERRY | 273 | Cart Kon | |
| HALF MOON | 2 | SOUTHWEST | 6 | Sol Bar | |
| HAW BRANCH | 3 | SURF CITY | 19 | all marked where | |
| HAWS RUN | 2 | SWANSBORO | 127 | Star Star | the second state |

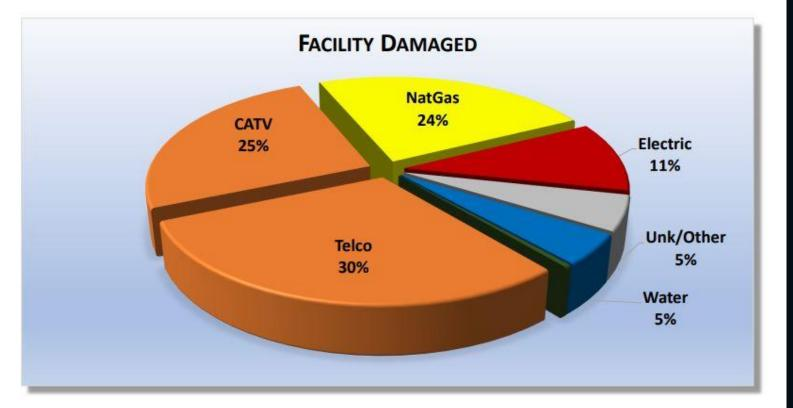


2020 DAMAGES RECAP



NC811, Year 2020: 13,391 Damage Events in 97 Counties

| Facility Damaged | Events | % of Grand Total |
|------------------|--------|------------------|
| Telco | 3982 | 29.74% |
| CATV | 3362 | 25.11% |
| NatGas | 3195 | 23.86% |
| Electric | 1446 | 10.80% |
| Unk/Other | 721 | 5.38% |
| Water | 629 | 4.70% |
| Sewer | 56 | 0.42% |
| Grand Total | 13391 | 100% |



NC811, Year 2020: 13,391 Damage Events in 97 Counties



2020 DAMAGES RECAP

Carolina www.nc811.org

2020 DAMAGES RECAP

Who Was Doing What When Something Was Damaged? Excavator Unk/ Gran

| | | Excav | ator | _ | _ | | | | | | |
|------------------|------------|--------------|----------|---------|---------------|-------|-----------|--------|--------|----------------|--------|
| | Contractor | Municipality | Occupant | Utility | Unk/ Other | State | Developer | County | Farmer | Grand Total | GT% |
| Water | 1543 | 372 | 35 | 140 | 12 | 1 | 4 | 7 | 1 | 2115 | 15.79% |
| Telco | 1963 | 2 | 3 | 19 | 5 | | 1 | | | 1993 | 14.88% |
| Unk/Other* | 1272 | 50 | 172 | 8 | 148 | 3 | 2 | 3 | | 1658 | 12.38% |
| Electric | 1423 | 58 | 6 | 116 | 4 | 1 | | 2 | | 1610 | 12.02% |
| NatGas | 1248 | 78 | 3 | 83 | 3 | | | 1 | | 1416 | 10.57% |
| Sewer | 989 | 139 | 34 | 30 | 8 | | 3 | | | 1203 | 8.98% |
| Landscaping | 498 | 1 | 158 | 1 | 14 | | 2 | | | 674 | 5.03% |
| CATV | 531 | | 1 | | 3 | | | | | 535 | 4.00% |
| Fencing | 382 | | 86 | 1 | 7 | | 1 | | | 477 | 3.56% |
| Drainage | 225 | 11 | 45 | | 20 | 5 | | | 1 | 307 | 2.29% |
| Irrigation | 209 | 6 | 29 | 1 | | | | | | 245 | 1.83% |
| Grading | 219 | 1 | 20 | | 3 | | | | | 243 | 1.81% |
| Road Work | 213 | 6 | 4 | | 2 | 4 | 3 | | | 232 | 1.73% |
| Storm Drain/Culv | 154 | 13 | 4 | | 2 | 3 | 1 | | | 177 | 1.32% |
| Driveway | 67 | 2 | 23 | | 6 | 1 | | | | 99 | 0.74% |
| Construction | 78 | | 4 | | 3 | | | | | 85 | 0.63% |
| Pole | 62 | 5 | 2 | 10 | 1 | | | | | 80 | 0.60% |
| Street Light | 63 | | | | | | | | | 63 | 0.47% |
| Curb/Sidewalk | 51 | 9 | 1 | 1 | | | | | | 62 | 0.46% |
| Site Dev | 41 | | 2 | | | | | | | 43 | 0.32% |
| Traffic Signal | 34 | | | | | | | | | 34 | 0.25% |
| Milling | 12 | | | | | | | | | 12 | 0.09% |
| Demolition | 10 | | | | | | | | | 10 | 0.07% |
| Traffic Sign | 4 | 1 | 1 | | | | | | | 6 | 0.04% |
| Railroad | 2 | | | | 1 | | | | | 3 | 0.02% |
| Agriculture | 1 | | 1 | | 1 | | | | | 3 | 0.02% |
| Waterway Imp | 2 | | | | | | | | | 2 | 0.01% |
| Eng/Surveying | 2 | | | | | | | | | 2 | 0.01% |
| Liquid Pipeline | | | | 1 | | | | | | 1 | 0.01% |
| Steam | 1 | | | | | | | | | 1 | 0.01% |
| Grand Total | 11299 | 754 | 634 | 411 | 243 | 18 | 17 | 13 | 2 | 13391 | 100% |
| | 84.38% | 5.63% | 4.73% | 3.07% | 1.81% | 0.13% | 0.13% | 0.10% | 0.01% | 1 | |

*Unk/Other = Work types known, but not categorized

NC811, Year 2020: 13,391 Damage Events in 97 Counties



2021 CALENDAR OF EVENTS

iRacing





NC811 and Full Throttle Performance Sim Racing League have teamed up to bring you all the racing action for the 2nd half of the 2021 racing season. NC811 will be the title sponsor for the events coming to you from August to November 2021. A 12 regular season race schedule with a (4) race championship run will determine the 811 Call Before You Dig Championship Cup for 2021. These races will be streamed live to you every Sunday night at 8 pm. This is some action-packed racing with a 43-car grid. Come follow this exciting racing adventure.

https://www.facebook.com/fullthrottlesimracing

MEETINGS



2Q21 Friday, July 16 Teams Meeting 8:30 to 10:30

Contact Stephanie Brown for a meeting invite. Stephanie@nc811.org NC Underground Damage Prevention Review Board

Tuesday, July 20 Virtual Meeting Starts at 10

State UCC Meeting

Tuesday, July 13 Teams Meeting Starts at 10



August 18, 2021 Teams Meeting 11:00 – 1:00

Go to the UCC events calendar for a link to join. *ncucc.org*

For information on NC811 & NCUCC events, visit the calendar section of nc811.org or the nc811 app.

| Sunday | | Monday | Tuesday | Wednesday | Thursday | Friday | Saturday |
|-----------------------------|----|------------------------------------|---|------------------------------|---|------------------------------|----------|
| Jun 27 🛪 | ×. | 28 🔆 1:30 PM Coastal Carolina (| 29 | 30 12:30 PM 🗞 NCRWA Train | Jul 1 | 2 | 3 |
| 4 | | 5 Independence Day Holida | 6 | 7 | 8 | 9 | 10 |
| 11 | | 12 | 13 | 14 | 15 6 PM City of Oxford Bike I | 16 8:30 AM 또 NC811 2Q Boa | 17 |
| 18 4 PM NCBIA-Annual Con | f | 19 8 AM NCBIA Annual Confi | 20 8 AM NCBIA-Annual Conf 10 AM Underground I <i>C</i> 1 PM Cape Fear CC - Elect | 21 8 AM NCBIA-Annual Conf | 22 1 PM 😥 Fayetteville Techi | 23 | 24 |
| 25 | | 26 | 27 9 AM Ag Safety Day - Roc | 28 | 29 10 AM <i>P</i> Lowe's Tool Rer 12 PM NUCA Open | 30 | 31 |



EDUCATION TEAM NC811



Ann Rushing Education Manager Office Phone: 336-855-5760 Cell Phone: 336-944-5518 email: <u>annrushing@nc811.org</u>



Brian Morehouse

Education Liaison Western Region Office Phone: 336-855-5760 Cell Phone: 336-482-6890 email: <u>bmorehouse@nc811.org</u>



Howard Corey Education Liaison Eastern Region Office Phone: 336-855-5760 Cell Phone: 336-317-5999 email: <u>howard@nc811.org</u>



Parrish Reddick

Education Liaison Piedmont Region Office Phone: 336-855-5760 Cell Phone: 336-707-4528 email: <u>parrish@nc811.org</u>



Tami Stout Education Liaison SW Region Office Phone: 336-855-5760 Cell Phone: 336-601-8644 email: tami@nc811.org



Steven Moore

Media Relations Specialist Office Phone: 336-855-5760 Cell Phone: 336-382-4109 email: <u>smoore@nc811.org</u>



Thank you for your time and attention. You can get a PDF copy of this presentation on

www.ncucc.org



Use the UCC Issues form to voice your concerns to both local and state level UCC meetings in North Carolina. Available on both the NCUCC website and the NC811 app. If you would like to watch this TEAM meeting at a later date or share it with others, please visit ncucc.org. Go to County UCC's. The video will be listed under the month and year the meeting took place.