

Virtual UCC Meetings

- Follow these video instructions to find your virtual meeting link and how to make the most of the meeting in the new MICROSOFT TEAMS platform.
 - https://www.youtube.com/watch?v=GC5zGkdxqb0
- In the chat section please type your name, company name & email.
- Participant feature raise hand. The meeting facilitator will acknowledge you.
- Enter the meeting with your microphone on mute and unmute your mic when you need to speak.
- Every meeting will be recorded, and the video will be posted on the ncucc.org website. You can watch the meeting by using the video link provided on ncucc.org. Visit your county UCC page for a listing of past meeting videos.





CONSTRUCTION WORKER




What my friends think I do



What society thinks I do



What my boss thinks I do



What my kid thinks I do



What my ex thinks I do



What I actually do



Video Challenge Contest

nc811.org/811daychallenge



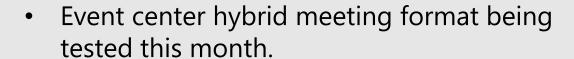






A message from our Executive Director

 NC811 is working on another prompt for updates that confirms the excavator understands the purpose of the notification type.



- Increasing use of online tools pushing us to 73% online tickets.
- Stay safe out there: help educate about the reason marks and flags are present.



NORTH CAROLINA 811 DATA

Locate requests, transmissions, county ticket volume and distribution



LOCATE REQUESTS & TRANSMISSIONS FOR NORTH CAROLINA





JUNE. 2020 VS 2021

TICKETS

2021: 210,816

2020: 195,058

Difference: 8.1%

TRANSMISSIONS

2021: 1,172,567

2020: 1,103,410

Difference: 6.3%





TICKETS

2021: 1,169,472

2020: 1,061,222

Difference: 10.2%

TRANSMISSIONS

2021: 6,555,870

2020: 6,080,819

Difference: 7.8%

COUNTY TICKET VOLUME

YTD stats compared with previous year

	3 HR	CNCL	NEW	RXMT	UPDT	TOTAL
2020	321	47	3658	181	1046	5253
2021	322	48	3694	189	1693	5946
	0.3%	2.1%	1.0%	4.4%	61.9%	13.2%

Locates per day

COUNTY TICKET VOLUME

2021 stats compared with 2020

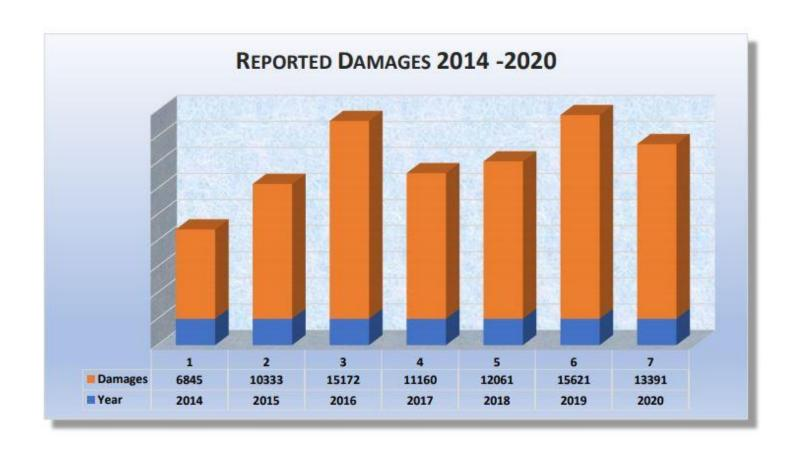
	3 HR	CNCL	NEW	RXMT	UPDT	TOTAL	
2020	1473	257	18971	829	6303	27833	
2021	1728	227	21309	982	8671	32917	
	17.3%	-11.7%	12.3%	18.5%	37.6%	18.3%	

COUNTY TICKET DISTRIBUTION

UNION	5946	
FAIRVIEW	26	
INDIAN TRAIL	1311	
MARSHVILLE	175	
MARVIN	76	
MINERAL SPRINGS	15	
MINT HILL	11	
MONROE	1649	
NEW SALEM	16	
STALLINGS	379	
UNIONVILLE	105	
WAXHAW	1519	
WEDDINGTON	412	
WESLEY CHAPEL	128	
WINGATE	91	

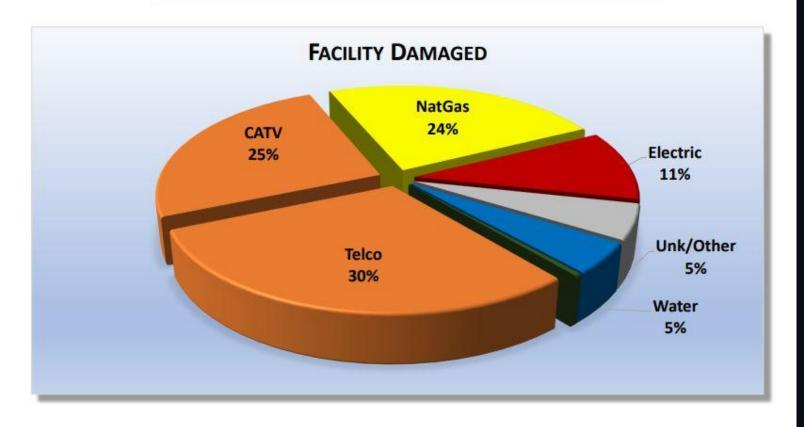


2020 DAMAGES RECAP



NC811, Year 2020: 13,391 Damage Events in 97 Counties

Facility Damaged	Events	% of Grand Total		
Telco	3982	29.74%		
CATV	3362	25.11%		
NatGas	3195	23.86%		
Electric	1446	10.80%		
Unk/Other	721	5.38%		
Water	629	4.70%		
Sewer	56	0.42%		
Grand Total	13391	100%		



NC811, Year 2020: 13,391 Damage Events in 97 Counties



2020 DAMAGES RECAP



2020 DAMAGES RECAP

Who Was Doing What When Something Was Damaged?

		Excavator									
			1 p - 1 - 1 - 1 - 1 - 1 - 1 - 1 - 1 - 1		Unk/	Sales de Co	Warner and Park	100000000000000000000000000000000000000		Grand	
	0.0000000000000000000000000000000000000	Municipality		-					1 1177	Total	GT%
Water	1543	372	35	140	12	1	4	7	1		15.79%
Telco	1963	2	3	19	5	1100	1			1993	14.88%
Unk/Other*	1272	50	172	8	148	3	2	3		1658	12.38%
Electric	1423	58	6	116	4	1		2		1610	12.02%
NatGas	1248	78	3	83	3		-	1		1416	10.57%
Sewer	989	139	34	30	8		3			1203	8.98%
Landscaping	498	1	158	1	14		2			674	5.03%
CATV	531		1		3					535	4.00%
Fencing	382		86	1	7		1			477	3.56%
Drainage	225	11	45		20	5			1	307	2.29%
Irrigation	209	6	29	1						245	1.83%
Grading	219	1	20		3					243	1.81%
Road Work	213	6	4		2	4	3			232	1.73%
Storm Drain/Culv	154	13	4		2	3	1			177	1.32%
Driveway	67	2	23		6	1				99	0.74%
Construction	78		4		3					85	0.63%
Pole	62	5	2	10	1					80	0.60%
Street Light	63									63	0.47%
Curb/Sidewalk	51	9	1	1						62	0.46%
Site Dev	41		2							43	0.32%
Traffic Signal	34									34	0.25%
Milling	12									12	0.09%
Demolition	10									10	0.07%
Traffic Sign	4	1	1							6	0.04%
Railroad	2				1					3	0.02%
Agriculture	1		1		1					3	0.02%
Waterway Imp	2									2	0.01%
Eng/Surveying	2									2	0.01%
Liquid Pipeline				1						1	0.01%
Steam	1			2/72						1	0.01%
Grand Total	11299	754	634	411	243	18	17	13	2	13391	100%
	84.38%	5.63%	4 73%	3.07%	1 81%	0 13%	0.13%	0.10%	0.01%		

*Unk/Other = Work types known, but not categorized

NC811, Year 2020: 13,391 Damage Events in 97 Counties



2021 CALENDAR OF EVENTS



MEETINGS



2Q21

Friday, July 16 Teams Meeting

8:30 to 10:30

Contact Stephanie Brown for a meeting invite.
Stephanie@nc811.org

NC Underground Damage Prevention Review Board

Tuesday, July 20 Virtual Meeting Starts at 10

State UCC Meeting

Tuesday, July 13
Teams Meeting
Starts at 10



August 18, 2021 Teams Meeting 11:00 – 1:00

Go to the UCC events calendar for a link to join.

ncucc.org

For information on NC811 & NCUCC events, visit the calendar section of nc811.org or the nc811 app.

Sunday		Monday	Tuesday	Wednesday	Thursday	Friday	Saturday
	- -	28 ** 1:30 PM Coastal Carolina •	29	30 12:30 PM NCRWA Trai i	Jul 1	2	3
4		5 Independence Day Holida	6	7	8	9	10
11		12	13	14	15 6 PM City of Oxford Bike I	16 8:30 AM (7) NC811 2Q Boa	17
18 4 PM NCBIA-Annual Cor		19 8 AM NCBIA Annual Conf	20 8 AM NCBIA-Annual Conf 10 AM Underground I 1 PM Cape Fear CC - Elect	21 8 AM NCBIA-Annual Conf	22 1 PM & Fayetteville Tech	23	24
25		26	27 9 AM Ag Safety Day - Roc	28	29 10 AM / Lowe's Tool Rer 12 PM NUCA Open	30	31



iRacing





NC811 and Full Throttle Performance Sim Racing League have teamed up to bring you all the racing action for the 2nd half of the 2021 racing season. NC811 will be the title sponsor for the events coming to you from August to November 2021. A 12 regular season race schedule with a (4) race championship run will determine the 811 Call Before You Dig Championship Cup for 2021. These races will be streamed live to you every Sunday night at 8 pm. This is some action-packed racing with a 43-car grid. Come follow this exciting racing adventure.

https://www.facebook.com/fullthrottlesimracing



Ann Rushing
Education Manager
Office Phone: 336-855-5760
Cell Phone: 336-944-5518

email: annrushing@nc811.org



Brian Morehouse

Education Liaison Western Region

Office Phone: 336-855-5760 Cell Phone: 336-482-6890

email: bmorehouse@nc811.org



Howard Corey

Education Liaison Eastern Region Office Phone: 336-855-5760 Cell Phone: 336-317-5999 email: howard@nc811.org



Parrish Reddick

Education Liaison Piedmont Region

Office Phone: 336-855-5760 Cell Phone: 336-707-4528 email: parrish@nc811.org



Tami StoutEducation Liaison

SW Region

Office Phone: 336-855-5760 Cell Phone: 336-601-8644 email: tami@nc811.org



Steven Moore

Media Relations Specialist
Office Phone: 336-855-5760
Cell Phone: 336-382-4109
email: smoore@nc811.org



Thank you for your time and attention. You can get a PDF copy of this presentation on

www.ncucc.org



Use the UCC Issues form to voice your concerns to both local and state level UCC meetings in North Carolina. Available on both the NCUCC website and the NC811 app.

If you would like to watch this TEAM meeting at a later date or share it with others, please visit ncucc.org.
Go to County UCC's. The video will be listed under the month and year the meeting took place.