UCC Sign-In Sheet

County: Lower Cop. Fea Date: 2 15 12020

Name	Company	Email	Phone Number
Howard Core	NC 811	howard encilling	336-317-5999
Josh England	SEC		910-431-2780
Tim Dean	BEMC	timmy. dean @ berne. org	(910) 471-7676
KEITH KEEN	CITY OF NIMINGTON	Keith keen e wilmingtonne gal	(910) 899-8294
* Derry Hammond	City of Wilmington	Jerry, Hammond Dwilningtonne gov	(910) 341 - 5899
Philip Shuster	City of Wilmington	philip. shuster@wilmingtonne.g	w and in angui
Bret Russell	City of Welmington	bret, rusself a Vilminotonne cog ov	910 341-5890
Moles Ackler	Southrast Connections	1 / /	
	Contract Contractions	Milesa @ Seconnections.con	9:0.800.0269
		-	

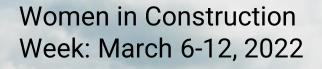




Virtual UCC Meetings

- Follow these video instructions to find your virtual meeting link and how to make the most of the meeting in the new MICROSOFT TEAMS platform. https://www.youtube.com/watch?v=GC5zGkdxqb0
- In the chat section please type your name, company name & email.
- Participant feature raise hand. The meeting facilitator will acknowledge you.
- 4. Enter the meeting with your microphone on mute and unmute your mic when you need to speak.
- 5. Every meeting will be recorded, and the video will be posted on the ncucc.org website. You can watch the meeting by using the video link provided on ncucc.org. Visit your county UCC page for a listing of past meeting videos.








February 2022 Lower Cape Fear UCC

- Weather as always playing a factor on volume
- Lots of new growth happening so this is addition to existing expectations around fiber and telecom
- Excavation safety conference Feb 28 - Mar 4 in Phoenix
- Landscape conference Feb 8 in Wilson: visit event calendar for more details!
- Stay safe! Stay warm!



A message from the NC811 Executive Director

Louis Panzer



NC811 Data Insights

Locate requests, transmissions, county ticket volume and distribution



Locate Requests & Transmissions for NC



Jan. 2022 vs 2021 **TICKETS** 2022: 173,918 2021: 163,565 Difference: 6.3%

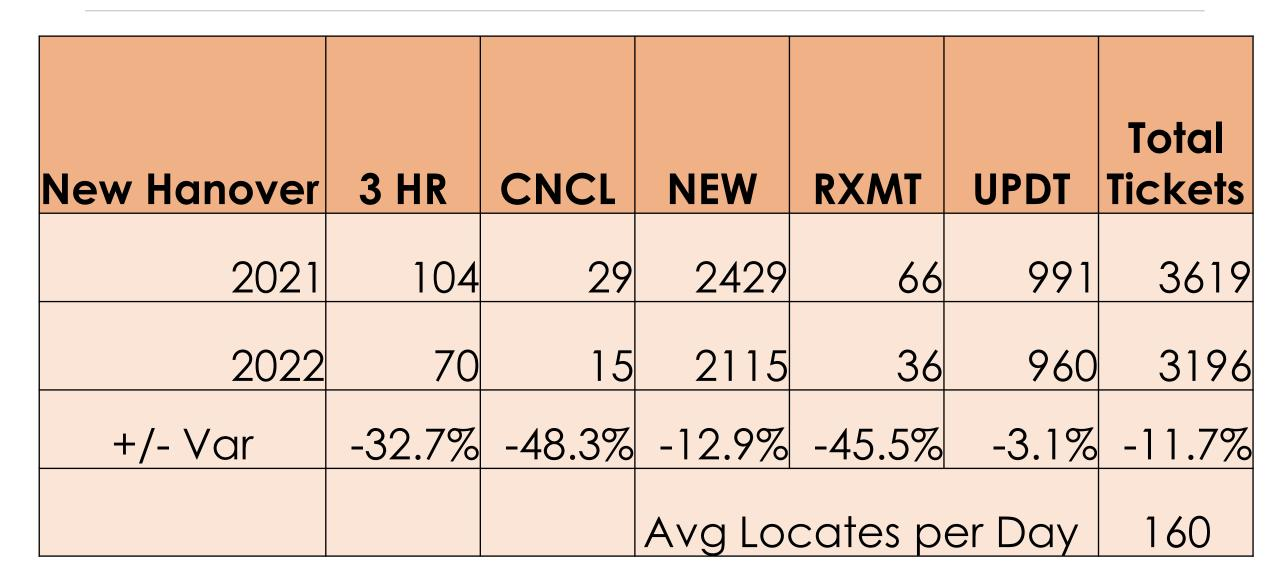
TRANSMISSIONS

2022: 971,614 2021: 936,626 Difference: 3.7% Year-to-Date **TICKETS** 2022: 173,918 2021: 163,565 Difference: 6.3%

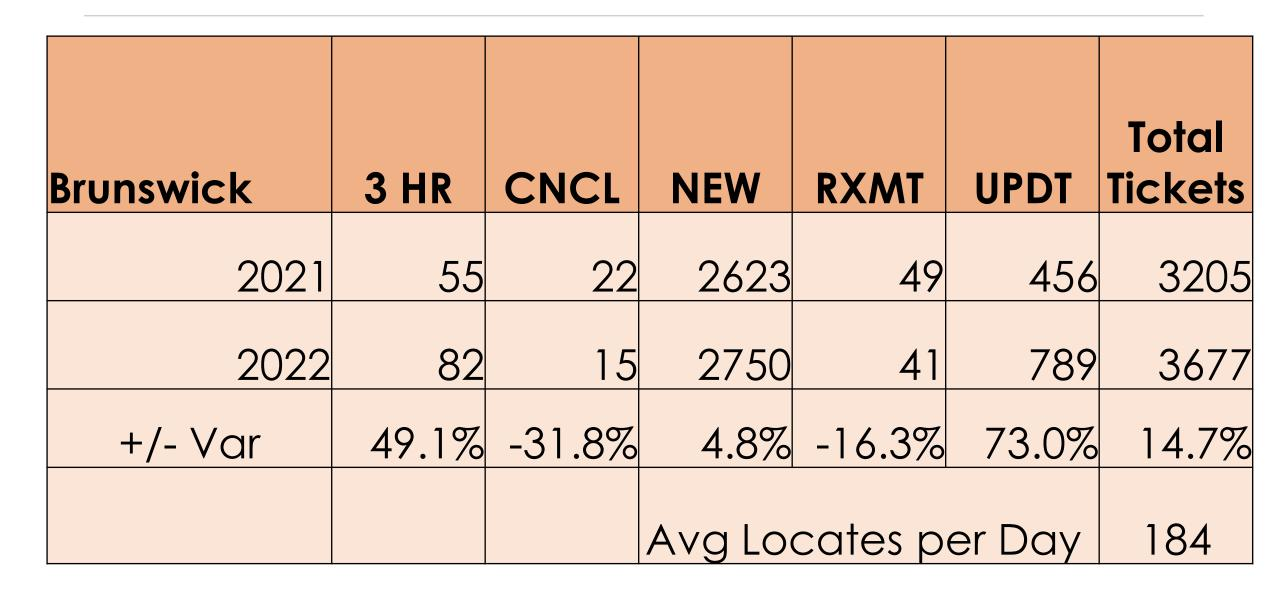
TRANSMISSIONS

2022: 971,614 2021: 936,626 Difference: 3.7%

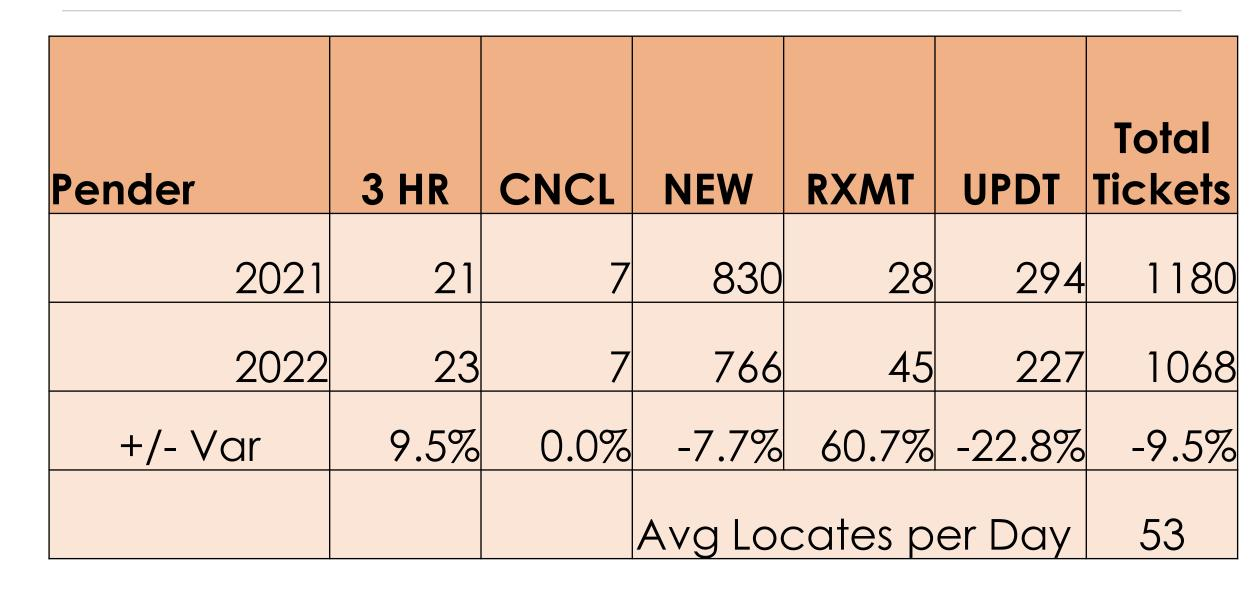
2022 stats compared with 2021



2022 stats compared with 2021



2022 stats compared with 2021



New Hanover	3 HR	CNCL	NEW	RXMT	UPDT	Total Tickets
2021	104	29	2429	66	991	3619
2022	70	15	2115	36	960	3196
+/- Var	-32.7%					-11.7%
			Avg Lo	cates p	er Day	160

Brunswick	3 HR	CNCL	NEW	RXMT	UPDT	Total Tickets
2021	55	22	2623	49	456	3205
2022	82	15	2750	41	789	3677
+/- Var	49.1%	-31.8%	4.8%	-16.3%	73.0%	14.7%
			Avg Lo	cates p	er Day	184

Pender	3 HR	CNCL	NEW	RXMT	UPDT	Total Tickets
2021	21	7	830	28	294	1180
2022	23	7	766	45	227	1068
+/- Var	9.5%				-22.8%	
			Avg Loo	cates p	er Day	53

COUNTY TICKET DISTRIBUTION

County/Place	01 Jan
NEW HANOVER	3196
AIRLIE	2
BAYSHORE	8
CAROLINA BEACH	152
CASTLE HAYNE	156
HIGHTSVILLE	2
KINGS GRANT	8
KIRKLAND	14
KURE BEACH	40
MASONBORO	13
MURRAYSVILLE	27
MYRTLE GROVE	29
MYRTLE GROVE JUNCTIO	3
OGDEN	16

SEA BREEZE	1
SEAGATE	1
SILVER LAKE	9
WILMINGTON	2621
WILMINGTON BEACH	5
WINDEMERE	1
WRIGHTSBORO	40
WRIGHTSVILLE	3
WRIGHTSVILLE BEACH	45

COUNTY TICKET DISTRIBUTION

County/Place	01 Jan
BRUNSWICK	3677
ASH	23
BALD HEAD ISLAND	35
BELVILLE	13
BOILING SPRING LAKES	181
BOLIVIA	248
BRICK LANDING	2
CALABASH	167
CAROLINA SHORES	101
CASWELL BEACH	22
HICKMANS CROSSROADS	1
HOLDEN BEACH	107
LELAND	936
LONGWOOD	4
NAVASSA	29

NORTHWEST	43
OAK ISLAND	567
OCEAN ISLE BEACH	181
SAINT JAMES	128
SANDY CREEK	3
SEASIDE	2
SHALLOTTE	214
SOUTHPORT	308
SUNSET BEACH	95
SUNSET HARBOR	1
SUPPLY	188
TOWN CREEK	9
VARNAMTOWN	5
WINNABOW	64

COUNTY TICKET DISTRIBUTION

County/Place	01 Jan
PENDER	1068
ATKINSON	17
BURGAW	85
CURRIE	35
HAMPSTEAD	525
MAPLE HILL	5
PENDERLEA	1
ROCKY POINT	104
SAINT HELENA	3
SCOTTS HILL	9
SURF CITY	108
TOPSAIL	121
TOPSAIL BEACH	25
WALLACE	4
WATHA	12
WILLARD	14

Ta Carn www.nc811.org

0 E

CALENDARS

11 12 6 7 8 2 3 18 19 13 14 15 16 10 25 26 21 21 22 23 24

12

20

MAV

20 21 15 9 10 4 27 21 22 16 17 11 28 29 23 24 18 30 31 25

AUGUST

5 16 10 23 17 10 30 3, 24 25

37

16 1) 24

22 28

23

11 18

FEBRUARY MON THE WED

JUN THE WED I

10 11 5 17 18 19 13 14 24 25 26 27 21 21 28 29 20 21 21 28 29

SEPTEMBER

3 4 5 6 7 1 16 10 11 12 6 7 1 10 11 18 19 13 14 8 24 25 26 20 21 15 28 29 29

DECEMBER

10 11 12 0 14 18 19 13 14 14 25 26 21 21 15 28 21 28 29

JANUARY

12

13

21

15 22

6

9

12

CALENDAR OF EVENTS



BOARD MEETING

1Q22

Friday, April 22nd, 2022 **8:30 am to 10:30 am**

Four Points by Sheraton in Asheville contact to Stephanie for details. stephanie@nc811.org






NC UNDERGROUND DAMAGE PREVENTION REVIEW BOARD

Tuesday, April 19th, 2022 Hybrid Meeting Starts at 10 am

Visit: https://udprb.nc.gov/





Visit: https://udprb.nc.gov/

Reminder:

Tell your story when making complaints to UGDPRB. Good variation of photos to represent the area in question. Potential violators need to respond and tell their side of the story as well.

STATE UCC MEETING



Tuesday, March 8th, 2022 Starts at 10 am Hybrid Meeting

Visit the <u>https://ncucc.org/</u> calendar page for more info





March 16th, 2022 Hybrid Meeting 11:00 am – 1:00 pm

Visit the <u>https://ncucc.org/</u> calendar page for a link



JOINT SC/NC UTILITY COORDINATING COMMITTEE CONFERENCE 2022



LOCATION: Hyatt Regency, 220 North Main St, Greenville, SC

WHEN: Wednesday, May 4, 2022 – Friday, May 6, 2022

CONFERENCE: The joint UCC conference draws attendees from both states, and typically draws 200-250 attendees from various public and private utilities and service providers. Locating, construction, safety, and design companies will be present. We will have presentations on Protection of Utilities, Work Zone Safety, Design/Build, and Damage Prevention. Vendors will exhibit their products and services and a locator training class will be offered.

ncucc.org/joint-nc-sc-uccc



From now until April 29th, enter for your chance to win **\$811**

https://nc811.org/treasure-hunt/



Women in Construction Week: March 6-12, 2022

The focus of Women in Construction (WIC) Week is to highlight women as a viable component of the construction industry. WIC Week also provides an occasion for NAWIC's thousands of members across the country to raise awareness of the opportunities available for women in the construction industry and to emphasize the growing role of women in the industry. It is also a time for local chapters to give back to their communities.

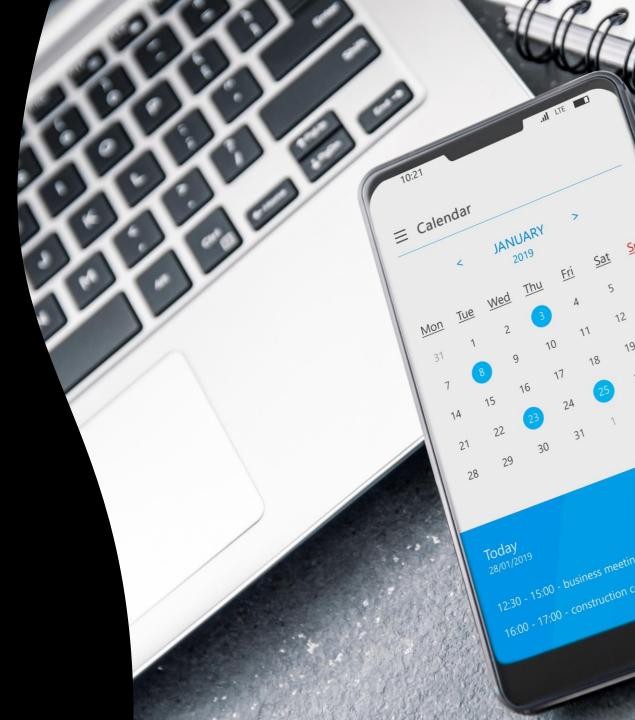
https://www.nawic.org/nawic/WICWeek.asp







For information on NC811 & NCUCC events, visit the calendar section of nc811.org or the nc811 app.



NC811 EDUCATION TEAM



Ann Rushing

Education Manager Office Phone: 336-855-5760 Cell Phone: 336-944-5518 email: annrushing@nc811.org



Brian Morehouse

Education Liaison - Western Region Office Phone: 336-855-5760 Cell Phone: 336-482-6890 email: bmorehouse@nc811.org



Howard Corey

Education Liaison -Eastern Region Office Phone: 336-855-5760 Cell Phone: 336-317-5999 email: howard@nc811.org



Parrish Reddick Education Liaison -Piedmont Region Office Phone: 336-855-5760 Cell Phone: 336-707-4528 email: parrish@nc811.org



Tami Groves

Education Liaison - SW Region Office Phone: 336-855-5760 Cell Phone: 336-601-8644 email: tami@nc811.org



Steven Moore

Media Relations Specialist Office Phone: 336-855-5760 Cell Phone: 336-382-4109 email: smoore@nc811.org





Thank you for your time and attention. You can get a PDF copy of this presentation at

www.ncucc.org

If this meeting was virtual, a video of the meeting is available at ncucc.org. Go to County UCC's. The video will be listed under the month and year the meeting took place.