UCC Sign-In Sheet

County: Duplin / Sampson Ul Date: 4 122 12022

| Name | Company | Email | Phone Number |
|--|---------------------|------------------------------------|-----------------------|
| Haward Corey | Vermeer All Roads | Howard encelling | 336-317-5959 |
| Haward Corry Matt Sharpe | Vermeer All Roads | matt. sharpe @ vermeerallroads.com | 919-302-4455 |
| Aundria Grady | Star Communications | agrady & stmc-net | 910-564.7859 |
| Megan Andrews | Centurylink/Lumen | Megan, andrews@Lumen.co | N 910-214 (2018 |
| J | | | <u>- 210 211-0040</u> |
| | | | |
| | | | |
| | | | |
| | | | |
| | | | |
| | | | |
| | | | |
| | | | |
| | | | |
| | | | |
| | | | |
| ······································ | | | |
| | | | |
| | | | |
| | | - | |
| | | | |
| | | | |
| | | | |
| | | | **** |
| | | | |
| | I | | |

Virtual UCC Meetings


Follow these video instructions to find your virtual meeting link and how to make the most of the meeting in the new MICROSOFT TEAMS platform. https://www.youtube.com/watch?v=GC5zGkdxqb0

In the chat section please type your name, company name & email.

Participant feature - raise hand. The meeting facilitator will acknowledge you.

Enter the meeting with your microphone on mute and unmute your mic when you need to speak.

Every meeting will be recorded, and the video will be posted on the ncucc.org website. You can watch the meeting by using the video link provided on ncucc.org. Visit your county UCC page for a listing of past meeting videos.





NORTH CAROLINA 811 MONTHLY UPDATE

JUNE 2022

Duplin/Sampson UCC

A message from the NC811 Executive Director

Norfield launches Locator Logix! Visit here to view demo <u>https://www.norfielddp.com/locatorlogix.html</u>

LRPC continuing to work on trending "system noise" Can you help us eliminate some?

Letters were mailed to 89 excavators that caused a damage with no ticket.

Stay safe, stay hydrated and stay cool!



IMPROVE THE SAFETY OF WORKSITES THROUGH ACCURATE AND ON-TIME LOCATES.

Locator LOGiX is a web-based locate management system designed for utilities and utility locators to manage their utility line locate requests sent by an 811 center.

Keep all parties in sync with advanced communication features such as alerts, broadcast messages from 811 centers, and even Electronic Positive Responses so utilities can communicate directly to the 811 center and excavators on the work being done.

Locator LOGiX modernizes your location procedures with state-ofthe-art intelligence including advanced work planning, scheduling and load balancing capabilities.

CLICK TO WATCH DEMO

Contact us at sales@norfielddp.com





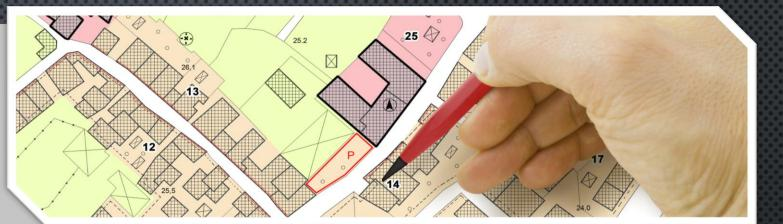
Annual

RESPONSE AND LOCATOR ASSIGNMENTS
PREDICTIVE ANALYTICS FOR RISK
ASSESSMENT
ACCURATE GIS MAPPING
ROBUST REPORTING
ADVANCED SEARCH FUNCTIONALITY
ELECTRONIC POSITIVE RESPONSE (EPR)

https://www.norfielddp.com/locatorlogix.html



Apartments on 1 parcel with multiple addresses




A ticket for each building address on the one parcel, helps both the excavator & the locator.



NC811 Data Insights

Locate requests, transmissions, county ticket volume and distribution



Locate Requests & Transmissions for NC

May. 2021 vs 2022 TICKETS 2022: 218,177 2021: 190,330 Difference: 14.6% TRANSMISSIONS 2022: 1,162,546 2021: 1,053,726 Difference: 10.3%

Year-to-Date TICKETS 2022: 1,013,733 2021: 958,656 Difference: 5.7% TRANSMISSIONS 2022: 5,514,862 2021: 5,383,303 Difference: 2.4%

COUNTY TICKET VOLUME 2022 stats compared with 2021

| Duplin | 3 HR | CNCL | NEW | RXMT | UPDT | Total Tickets |
|---------|--------|------|---------|--------|-------|------------------|
| 2021 | 38 | 4 | 426 | 24 | 174 | 666 |
| 2022 | 114 | 4 | 468 | 67 | 281 | 934 |
| +/- Var | 200.0% | 0.0% | 9.9% | 179.2% | 61.5% | 40.2% |
| | | | Locates | per da | У | 47 |

COUNTY TICKET VOLUME 2022 stats compared with 2021

| Sampson | 3 HR | CNCL | NEW | RXMT | UPDT | Total Tickets |
|---------|-------|--------|---------|----------|--------|------------------|
| 2021 | 20 | 5 | 539 | 8 | 462 | 1034 |
| 2022 | 31 | 2 | 741 | 13 | 255 | 1042 |
| +/- Var | 55.0% | -60.0% | 37.5% | 62.5% | -44.8% | 0.8% |
| | | | Locates | s per da | У | 52 |

COUNTY TICKET VOLUME YTD stats compared with previous year

| Duplin | 3 HR | CNCL | NEW | RXMT | UPDT | Total Tickets | |
|--------|--------|--------|---------|----------|-------|------------------|--|
| 2021 | 147 | 26 | 2178 | 103 | 874 | 3328 | |
| 2022 | 308 | 21 | 2252 | 127 | 1013 | 3721 | |
| 4 | 109.5% | -19.2% | 3.4% | 23.3% | 15.9% | 11.8% | |
| | | | Locates | s per da | У | 36 | |

COUNTY TICKET VOLUME YTD stats compared with previous year

| Sampson | 3 HR | CNCL | NEW | RXMT | UPDT | Total Tickets |
|---------|------|--------|---------|----------|--------|------------------|
| 2021 | 97 | 39 | 3203 | 90 | 2312 | 5741 |
| 2022 | 99 | 25 | 3452 | 95 | 1507 | 5178 |
| +/- Var | 2.1% | -35.9% | 7.8% | 5.6% | -34.8% | -9.8% |
| | | | Locates | s per da | Ý | 50 |

COUNTY TICKET DISTRIBUTION

| County/Place | 05 May 📗 |
|--------------|----------|
| DUPLIN | 934 |
| ALBERTSON | 17 |
| BEULAVILLE | 60 |
| CHINQUAPIN | 20 |
| FAISON | 11 |
| GREENEVERS | 9 |
| KENANSVILLE | 36 |
| MAGNOLIA | 45 |
| MOUNT OLIVE | 16 |
| PIN HOOK | 2 |
| PINK HILL | 37 |
| ROSE HILL | 345 |
| TEACHEY | 92 |
| WALLACE | 135 |
| WARSAW | 106 |

COUNTY TICKET DISTRIBUTION

| | 05 |
|----------------|------|
| County/Place | May |
| SAMPSON | 1042 |
| AUTRYVILLE | 31 |
| BONNETSVILLE | 11 |
| CLEMENT | 49 |
| CLINTON | 420 |
| FAISON | 6 |
| FALCON | 3 |
| GARLAND | 26 |
| NEWTON GROVE | 84 |
| PLAIN VIEW | 50 |
| ROSEBORO | 41 |
| SALEMBURG | 48 |
| SPIVEYS CORNER | 26 |
| TURKEY | 240 |

DAMAGES REPORTED FOR MAY 2022

| ALAMANCE | 5 |
|-----------|----|
| ALEXANDER | 1 |
| ALLEGHANY | 1 |
| ANSON | 5 |
| ASHE | 0 |
| AVERY | 1 |
| BEAUFORT | 0 |
| BERTIE | 0 |
| BLADEN | 2 |
| BRUNSWICK | 12 |
| BUNCOMBE | 24 |
| BURKE | 0 |
| CABARRUS | 43 |
| CALDWELL | 5 |
| CAMDEN | 1 |
| CARTERET | 5 |
| CASWELL | 0 |
| CATAWBA | 13 |
| СНАТНАМ | 6 |
| CHEROKEE | 0 |
| CHOWAN | 0 |
| CLAY | 1 |
| CLEVELAND | 4 |
| COLUMBUS | 1 |

| CUMBERLAND | 45 |
|------------|----|
| CURRITUCK | 0 |
| DARE | 7 |
| DAVIDSON | 8 |
| DAVIE | 2 |
| DUPLIN | 1 |
| DURHAM | 45 |
| EDGECOMBE | 0 |
| FORSYTH | 42 |
| FRANKLIN | 10 |
| GASTON | 25 |
| GATES | 0 |
| GRAHAM | 1 |
| GRANVILLE | 2 |
| GREENE | 0 |
| GUILFORD | 52 |
| HALIFAX | 1 |
| HARNETT | 18 |
| HAYWOOD | 1 |
| HENDERSON | 7 |
| HERTFORD | 1 |
| HOKE | 2 |
| HYDE | 0 |
| IREDELL | 22 |
| JACKSON | 2 |

| JOHNSTON | 21 |
|-------------|-----|
| JONES | 3 |
| LEE | 13 |
| LENOIR | 0 |
| LINCOLN | 11 |
| MACON | 0 |
| MADISON | 0 |
| MARTIN | 0 |
| MCDOWELL | 0 |
| MECKLENBURG | 191 |
| MITCHELL | 0 |
| MONTGOMERY | 1 |
| MOORE | 7 |
| NASH | 2 |
| NEW HANOVER | 16 |
| NORTHAMPTON | 0 |
| ONSLOW | 27 |
| ORANGE | 11 |
| PAMLICO | 1 |
| PASQUOTANK | 1 |
| PENDER | 6 |
| PERQUIMANS | 0 |
| PERSON | 1 |
| PITT | 37 |
| POLK | 2 |

| RANDOLPH | 9 |
|--------------|-------------|
| RICHMOND | 4 |
| ROBESON | 3 |
| ROCKINGHAM | 3 |
| ROWAN | 10 |
| RUTHERFORD | 4 |
| SAMPSON | 0 |
| SCOTLAND | 1 |
| STANLY | 3 |
| STOKES | 3 2 4 |
| SURRY | 4 |
| SWAIN | 0 |
| TRANSYLVANIA | 3 |
| TYRRELL | 0 |
| UNION | 53 |
| VANCE | 1 |
| WAKE | 165 |
| WARREN | 0 |
| WASHINGTON | 0 |
| WATAUGA | 2 |
| WAYNE | 2 |
| WILKES | 0 |
| WILSON | 13 |
| YADKIN | 0 |
| YANCEY | 0 |
| RANDOLPH | 9 |
| | |

TOP 10 CALLERS FOR DUPLIN COUNTY

| Rank | Name | Totals |
|------|--|--------|
| 1 | DEN UNDERGROUND | 157 |
| 2 | ARREAGA UNDERGROUND INC. | 141 |
| 3 | ALL IN ONE DIRECTIONAL DRILLING AND EXCA | 73 |
| 4 | PIEDMONT UTILITY GROUP, LLC | 62 |
| 5 | PARKER STOCKSTILL CONSTRUCTION, INC | 58 |
| 6 | SOUTHEASTERN CABLE CONTRACTORS | 49 |
| 7 | SPENCE WATER SYSTEMS | 32 |
| 8 | MASTEC | 24 |
| 9 | AROD UNDERGROUND, INC | 17 |
| 10 | BMCO CONSTRUCTION | 15 |

TOP 10 CALLERS FOR SAMPSON COUNTY

| Rank | Name | Totals |
|------|--------------------------|--------|
| 1 | DEN UNDERGROUND | 281 |
| 2 | DEWBERRY | 67 |
| 3 | UNDERGROUND CONSTRUCTION | 64 |
| 4 | NORTH STATE CABLE | 58 |
| 5 | MASTEC | 41 |
| 6 | BARNHILL CONTRACTING CO | 34 |
| 7 | SOUTH RIVER EMC | 34 |
| 8 | MASTEC | 33 |
| 9 | DUKE ENERGY | 31 |
| 10 | HERRING RIVENBARK | 31 |

CALENDAR OF EVENTS

Carolina www.nc811.org

MEETINGS

NC811 Board Meeting

2Q22 Friday, July 22nd, 2022 8:30 am to 10:30 am Chetola Resort at Blowing Rock

contact Stephanie Brown for details. stephanie@nc811.org NC Underground Damage Prevention Review Board

Thursday, August 4th, 2022 NC811 Event Center - Greensboro Starts at 10 am

Visit: <u>https://udprb.nc.gov</u>

MEETINGS

State UCC

Tuesday, July 12th, 2022 NC811 Events Center, Greensboro Starts at 10 am

Go to <u>https://ncucc.org/</u> for the virtual meeting link

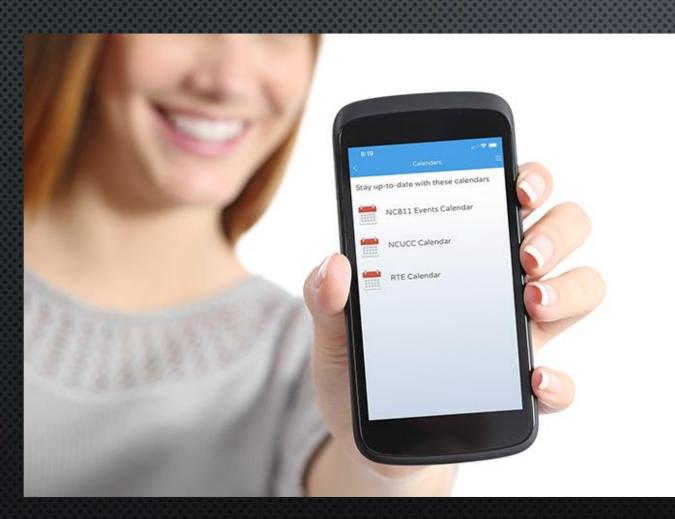
NC Locate Resolution Partnership Committee

Wednesday, July 20th, 2022

Virtual Teams Meeting 11 am – 1 pm

Go to <u>https://ncucc.org/</u> for the virtual meeting link

CALENDAR



For information on NC811 & NCUCC events, visit the calendar section of nc811.org or the nc811 app.

NC811 Education Team



Ann Rushing Education Manager Office Phone: 336-855-5760 Cell Phone: 336-944-5518 email: annrushing@nc811.org



Brian Morehouse Education Liaison - Western Region Office Phone: 336-855-5760 Cell Phone: 336-482-6890 email: bmorehouse@nc811.org



Howard Corey Education Liaison - Eastern Region Office Phone: 336-855-5760 Cell Phone: 336-317-5999 email: howard@nc811.org



Parrish Reddick Education Liaison - Piedmont Region Office Phone: 336-855-5760 Cell Phone: 336-707-4528 email: parrish@nc811.org



Tami Groves Education Liaison - SW Region Office Phone: 336-855-5760 Cell Phone: 336-601-8644 email: tami@nc811.org



Steven Moore Media Relations Specialist Office Phone: 336-855-5760 Cell Phone: 336-382-4109 email: smoore@nc811.org

Thank you for your time and attention. A copy of this presentation is available at WWW.NCUCC.OR





If this meeting was virtual or hybrid, a video is available on ncucc.org. Go to County UCC's. The video will be listed under the month and year the meeting took place.