

NC811.ORG

In the chat section please type your name, company name & email.

Participant feature – raise hand. The meeting facilitator will acknowledge you.


Enter the meeting with your microphone on mute and unmute your mic when you need to speak.

Every meeting will be recorded, and the video will be posted on the ncucc.org website. You can watch the meeting by using the video link provided on ncucc.org. Visit your county UCC page for a listing of past meeting videos.



Safety Moment: DEER HIT





A few words from Louis Panzer


- DIRT report released: damages trending flat or slightly up
- New membership agreements being required for associate members.
 Clarifying the release of liability to NC 811 of actions taken by those members.
- Congratulations to Bobby Gurganus as our very first recipient of the safe digging challenge coin!







ID Your Marks



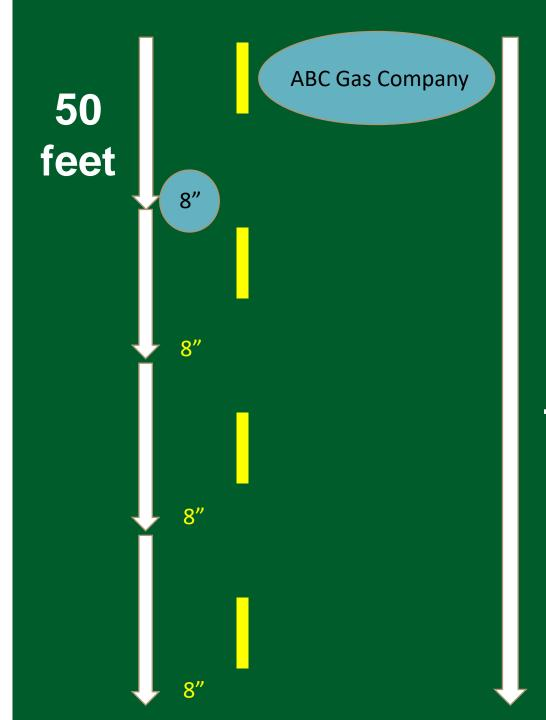
Locators, be sure to identify the facility operator who owns the line being marked.

See the Underground Utility Safety and Damage Prevention Act section 87-121 (1a) for marking identity info

PLEASE NOTE

If the diameter or width of the facility is greater than four inches, the dimension of the facility shall be indicated at least every 50 feet in the area of the proposed excavation or demolition. An operator who operates multiple facilities in the area of the proposed excavation or demolition shall locate each facility.

The operator's identity, marked as provided in subdivision (1) of this subsection, in the area where the proposed excavation or demolition is to occur. At a minimum, the operator's identity shall be marked at the beginning point, at intervals of 200 linear feet, and at the end point of the proposed excavation or demolition.



200 feet



Our first Safe Digging Partner Most Valuable Professional Award goes to Bobby Gurganus with Piedmont Natural Gas



Damage Prevention Most Valuable Professional https://nc811.org/coin-challenge/

NC811 Data Insights



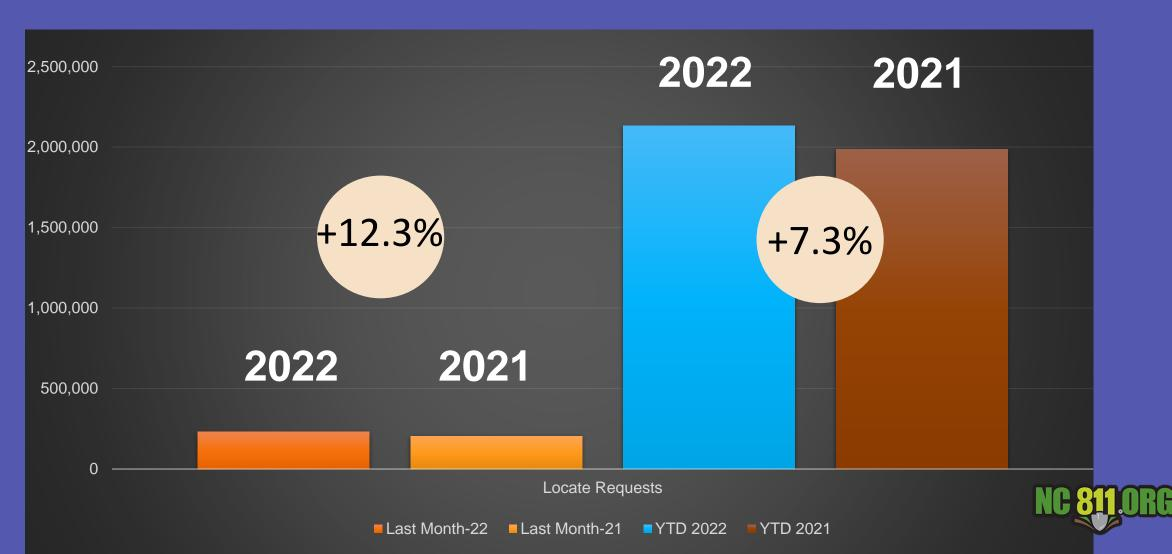
Transmissions

County ticket volume and distribution



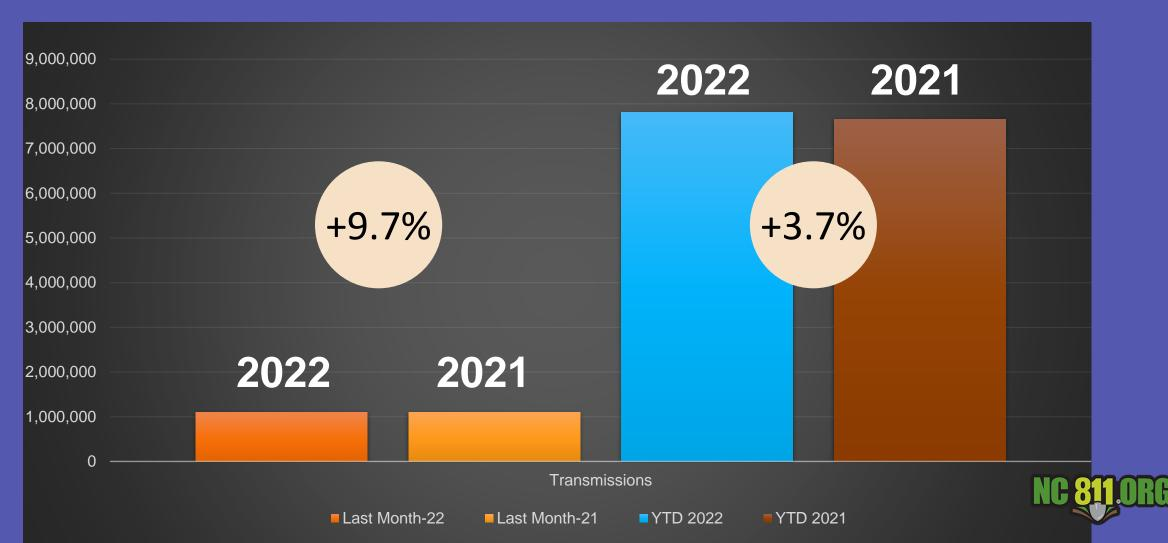
LOCATE REQUESTS IN NORTH CAROLINA

OCT 2022 vs 2021 YTD 2022 vs 2021



TRANSMISSIONS IN NORTH CAROLINA

OCT 2022 vs 2021 YTD 2022 vs 2021



County Ticket Volume

2022 stats compared with 2021



Cabarrus	3 HR	CNCL	NEW	RXMT	UPDT	Total Tickets
2021	224	26	3697	96	987	5030
		1.0		400	0.40=	
2022	319	46	3811	129	2425	6730
320 avg tix						
per day	42.4%	76.9%	3.1%	34.4%	145.7%	33.8%

County Ticket Volume

YTD stats compared with previous year



Cabarrus	3 HR	CNCL	NEW	RXMT	UPDT	Total Tickets
	4074	070	00100	00-	10100	
2021	1871	273	30182	985	13120	46431
2022	2709	406	35154	1093	15347	54709
	44.8%	48.7%	16.5%	11.0%	17.0%	17.8%

County Ticket Distribution



CABARRUS	6730
CABARRUS	75
CONCORD	3747
HARRISBURG	954
KANNAPOLIS	1647
LOCUST	26
MIDLAND	154
MOUNT PLEASANT	111

2022 stats compared with 2021



Rowan	3 HR	CNCL	NEW	RXMT	UPDT	Total Tickets
2021	85	6	1280	53	680	2104
2022		17	1849			3696
176 avg tix						
per day	64.7%	183.3%	44.5%	-15.1%	141.9%	75.7%

County Ticket Volume

YTD stats compared with previous year



3 HR	CNCL	NEW	RXMT	UPDT	Total Tickets
738	13/	12652	518	<i>1</i> 516	19559
730	134	13033	310	4510	19339
964	223	16212	494	7132	25025
30 6 %	66 <i>1</i> %	10 70/	-1 G0/ ₋	57 0%	27.9%
	738	738 134 964 223	738 134 13653 964 223 16212	738 134 13653 518 964 223 16212 494	738 134 13653 518 4516 964 223 16212 494 7132

County Ticket Distribution

ROWAN	3696
CHINA GROVE	383
CLEVELAND	67
EAST SPENCER	23
ENOCHVILLE	10
FAITH	9
GOLD HILL	28
GRANITE QUARRY	33
KANNAPOLIS	358
LANDIS	57
MOUNT ULLA	60
ROCKWELL	89
SALISBURY	2382
SPENCER	123
WOODLEAF	48

County Ticket Volume

2022 stats compared with 2021



Stanly	3 HR	CNCL	NEW	RXMT	UPDT	Total Tickets
2021	42	11	829	23	608	1513
2022	42	10	807	30	651	1540
73 avg tix	0.00/	Ω 10/	_2 70/	20 <i>1</i> 0/	7 10/	1 00/
per day	0.0%	-9.1%	-2.7%	30.4%	7.1%	1.8%

County Ticket Volume		YTD stats co	ompared with pre	vious year	NC811ORG	
Stanly	3 HR	CNCL	NEW	RXMT	UPDT	Total Tickets
2021	375	111	6719	220	4627	12052
2022	308	106	7589	240	5312	13555
		100		210	0012	1000
	-17.9%	-4.5%	12.9%	9.1%	14.8%	12.5%

County Ticket Distribution



STANLY	1540
ALBEMARLE	527
LOCUST	164
NEW LONDON	107
NORWOOD	160
OAKBORO	163
RICHFIELD	36
STANFIELD	363

Damages Reported for October 2022

ALAMANCE	1
ALEXANDER	
ALLEGHANY	
ANSON	
ASHE	
AVERY	
BEAUFORT	
BERTIE	
BLADEN	
BRUNSWICK	1
BUNCOMBE	2
BURKE	
CABARRUS	4
CALDWELL	
CAMDEN	
CARTERET	
CASWELL	
CATAWBA	1
CHATHAM	
CHEROKEE	
CHOWAN	
CLAY	
CLEVELAND	1
COLUMBUS	
CRAVEN	1

CUMBERLAND	22
CURRITUCK	
DARE	3
DAVIDSON	12
DAVIE	3
DUPLIN	5
DURHAM	75
EDGECOMBE	2 3 12 3 5 75
FORSYTH	40
FRANKLIN	4
GASTON	17
GATES	0 0 8
GRAHAM	0
GRANVILLE	8
GREENE	0
GUILFORD	56
HALIFAX	0
HARNETT	11
HAYWOOD	0 11 2 13
HENDERSON	13
HERTFORD	0
HOKE	5
HYDE	0
IREDELL	33
JACKSON	1

JOHNSTON	37
JONES	1
LEE	16
LENOIR	4
LINCOLN	10
MACON	3
MADISON	C
MARTIN	1
MCDOWELL	2
MECKLENBURG	167
MITCHELL	C
MONTGOMERY	2
MOORE	5
NASH	6
NEW HANOVER	16
NORTHAMPTON	2
ONSLOW	17
ORANGE	15
PAMLICO	3
PASQUOTANK	3
PENDER	
PERQUIMANS	C
PERSON	1
PITT	75
POLK	3

RANDOLPH	10
RICHMOND	0
ROBESON	0 6
ROCKINGHAM	6
ROWAN	16
RUTHERFORD	2
SAMPSON	2 5 0
SCOTLAND	0
STANLY	4 0 2 0
STOKES	0
SURRY	2
SWAIN	0
TRANSYLVANIA	1
TYRRELL	O
UNION	37
VANCE	1
WAKE	150
WARREN	1
WASHINGTON	0
WATAUGA	2
WAYNE	0
WILKES	3
WILSON	3 2 1
YADKIN	1
YANCEY	0

Damages Reported for October 2022



ALAMANCE	12
ALEXANDER	2
ALLEGHANY	0
ANSON	1
ASHE	0
AVERY	0
BEAUFORT	0
BERTIE	1
BLADEN	0
BRUNSWICK	18
BUNCOMBE	28
BURKE	2
CABARRUS	40
CALDWELL	5
CAMDEN	0
CARTERET	3
CASWELL	1
CATAWBA	16
CHATHAM	6
CHEROKEE	0
CHOWAN	0
CLAY	1
CLEVELAND	10
COLUMBUS	2
CRAVEN	12

CUMBERLAND	22
CURRITUCK	2
DARE	3
DAVIDSON	12
DAVIE	3 5
DUPLIN	5
DURHAM	75
EDGECOMBE	1
FORSYTH	40
FRANKLIN	4
GASTON	17
GATES	0
GRAHAM	0
GRANVILLE	8
GREENE	0
GUILFORD	56
HALIFAX	0
HARNETT	11
HAYWOOD	2
HENDERSON	13
HERTFORD	0
HOKE	5
HYDE	0
IREDELL	33
JACKSON	1

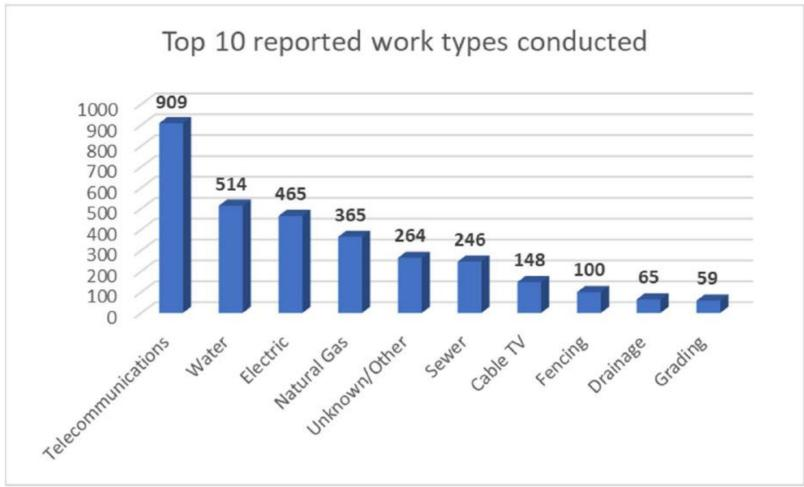
JOHNSTON	37
JONES	1
LEE	16
LENOIR	4
LINCOLN	10
MACON	3
MADISON	0
MARTIN	1
MCDOWELL	2
MECKLENBURG	167
MITCHELL	0
MONTGOMERY	2
MOORE	5
NASH	6
NEW HANOVER	16
NORTHAMPTON	2
ONSLOW	17
ORANGE	15
PAMLICO	3
PASQUOTANK	3
PENDER	9
PERQUIMANS	0
PERSON	1
PITT	75
POLK	3

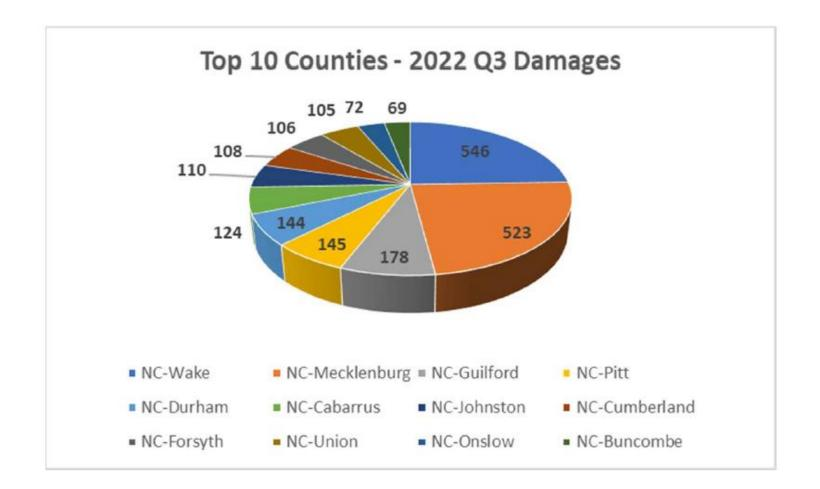
RANDOLPH	10
RICHMOND	0
ROBESON	6
ROCKINGHAM	6
ROWAN	16
RUTHERFORD	2
SAMPSON	5
SCOTLAND	0
STANLY	4
STOKES	0
SURRY	2
SWAIN	0
TRANSYLVANIA	1
TYRRELL	0
UNION	37
VANCE	1
WAKE	150
WARREN	1
WASHINGTON	0
WATAUGA	2
WAYNE	0
WILKES	3
WILSON	2
YADKIN	1
YANCEY	0



2022 Q3 Incidents by Work Type

Grand Total	3386
Milling	1
Bldg. Demolition	1
Agriculture	2
Traffic Sign	2
Railroad	2
Traffic Signal	4
Site Development	5
Bldg. Construction	7
Street Light	9
Curb/Sidewalk	13
Driveway	16
Irrigation	21
Road Work	25
Landscaping	45
Storm Drain/Culvert	45
Pole	53
Grading	59
Drainage	65
Fencing	100
Cable TV	148
Sewer	246
Unknown/Other	264
Natural Gas	365
Electric	465
Water	514
Telecommunications	909







NOTES:

3386 Total incidents reported to NC 811 in the quarter.

Of these: 3297 were damages, 89 were reported near misses (2.6%).

Top 3 Counties = 37% of TOTAL incidents reported

Of the top 10 counties, 3 represent 56% of that group.

Important Dates





Tuesday, January 17, 2023

NC811 Events Center, Greensboro Starts at 10 am Visit: https://udprb.nc.gov


State NCUCC Meeting

Tuesday, January 10, 2023 NC811 Events Center 5009 High Point Rd Greensboro, NC Starts at 10 am Visit: https://ncucc.org/

NC Locate Resolution Partnership Committee

Wednesday, November 16, 2022

NC811 Events Center, Greensboro Hybrid Meeting, 11 am – 1 pm Go to https://ncucc.org/ for the virtual meeting link



Friday, November 11th

State Holidays are excluded from and not part of the three (3) working day notice, nor are they part of the life of the ticket in accordance with the NC General Statues. NC811, Inc. is open and will accept and process all notifications on Observed Holidays.





State Holidays are excluded from and not part of the three (3) working day notice, nor are they part of the life of the ticket in accordance with the NC General Statues.

Have a Happy Thanksgiving

Tower Lighting

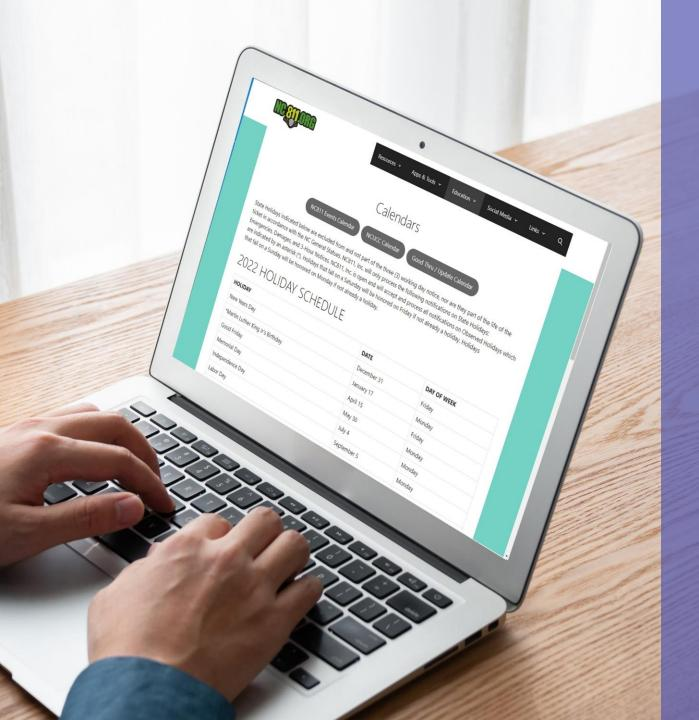


18th Annual American Tobacco Tower Lighting Nov 30, including 2,000 free light wands

On November 30th, 2022, the American Tobacco Campus will light up for the holidays.

Wednesday, November 30th, 2022 6 to 8 p.m. American Tobacco Amphitheater 318 Blackwell Street, Durham

This event is FREE!



CALENDAR

For information on NC811 & NCUCC events, visit the calendar section of nc811.org or the nc811 app.



OUR EDUCATION TEAM





Tami Groves
Education Liaison
Southwest Region



Ann Rushing Education Manager



Howard Corey
Education Liaison
Eastern Region

OUR EDUCATION TEAM





Parrish Reddick Education Liaison Piedmont Region



Tyler Ross Education Liaison Western Region



Steven Moore

Media Relations Specialist



THANKYOU!

A copy of this presentation is available at WWW.ncucc.org

If this meeting was virtual or hybrid, a video is available on ncucc.org. Go to County UCC's. The video will be listed under the month and year the meeting took place.



UCC Sign-In Sheet

County CABARRUS ROWAN STANDAte: 11.10.2027

Name	Company	Email	Phone Number
Ann Rushing	NC811	annrushing@nc811.org	336-944-5518
CHRIS M'CANIESS	ACCULATE DOCATING SERVICES	Chris@ accepte locating sucs. com	336.8dt.0410
CARIS EBanieth	Endger	C. Ebanie +41(a) 3Adger INC. com	704-288-2481
JASON MCSWAIN	LUMEN	jason. Mcswain@ Lumen.com	704-351-5634
Joshua Dubois	Heath Consultants	Joshva. Dobojs Cheathus. com	980-297-1311
Jac Johnston	Compass Otility Cons.	joe @ compassitility net	704 870 1411
JONATHAN ELZY	USIC - Supervisor	jongthanelzy@usicilc.com	704-562-4233
Strawn Kelly	Badger Daylighty	SKELLYP badgerine. Lom	828-772-4863
Jimmy GRAY	Dominion Energy of it	jimmy, gray @dominions, com	
Sout Sherrill	Hyper Networks	Shyritle Hyporatuulesine.com	980-256-0206
Mike McEwer	PiedmoNT NATURAL GAS	Michael. mcewered dukewargy.com	704-288-9263
Marshel Herring	PNG	Marshel, herring@duke=energy.co	un 704-506-5688
		0	
		,	