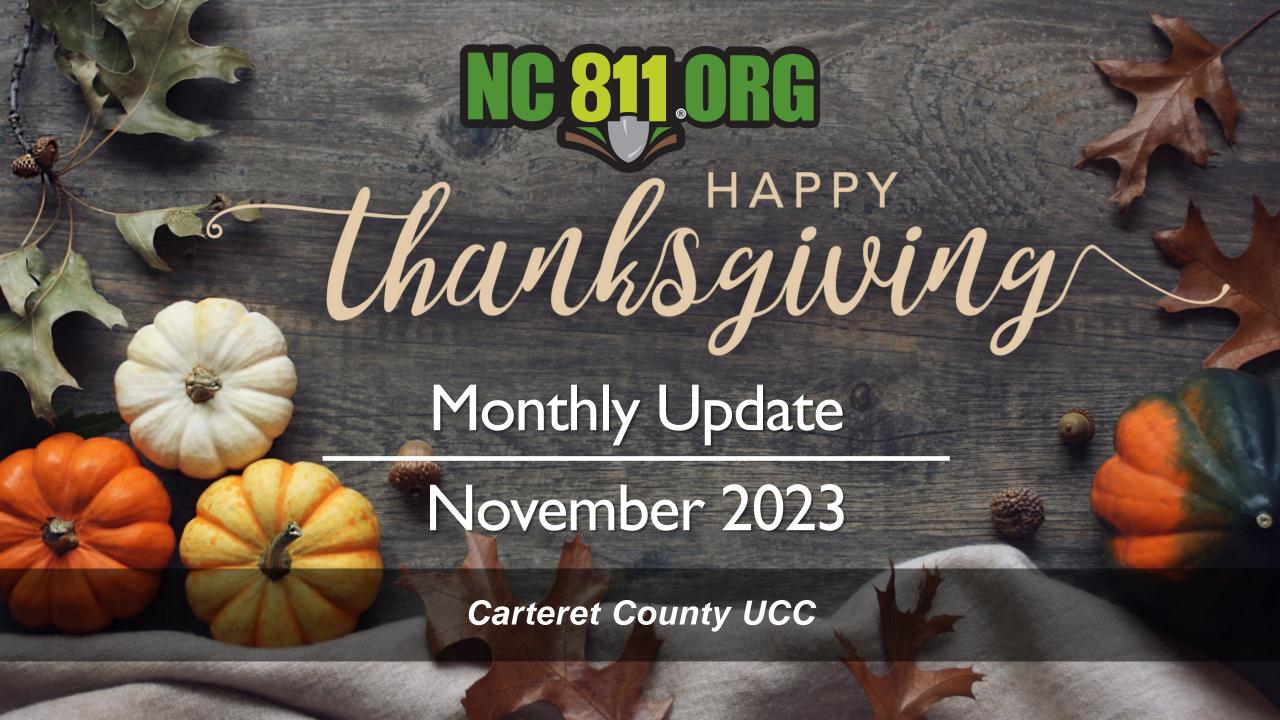
**UCC Sign-In Sheet** 

County: Cartery f Date: 11 18 12023

Name	Company	Email	Phone Number
Havard Core;	N C 811	prosade regions	336587-5888
JEAN LEWIS	PNG	ray lewise duke-energy com	704-290-7458
CANIEL BOLANGE	WCNC	3	252 393 1515
Stephen Probehalla	WCWC		252 393-1515
Ryan Weston	CCEC		910.581-6998
Jeff Starnes	ccec		252-725-3491
			,
		-	
			Charles and the second



# EVENTS IN NOVEMBER





# STATE UCC MEETING





Tue 11/14/2023 10:00 AM - 12:00 PM Dominion Energy

15 Overland Industrial Blvd, Asheville, NC





# NCLRPC MEETING





Wed 11/15/2023 11:00 AM - 1:00 PM NC811 Conference Center 5009 High Point Rd, Greensboro, NC



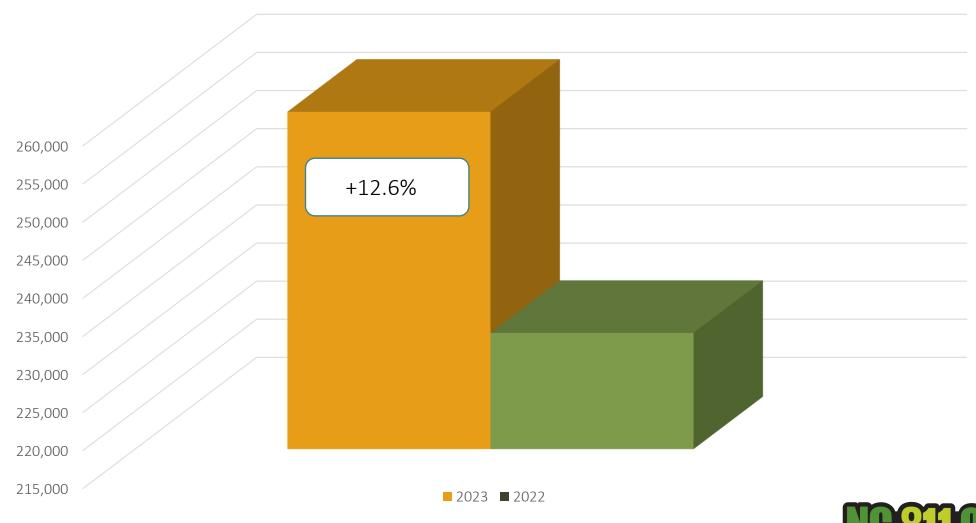


# Nov. 23 and the 24\*

State Holidays are excluded from and not part of the three (3) working day notice, nor are they part of the life of the ticket in accordance with the NC General Statues. NC811, Inc. will only process the following notifications on State Holidays: Emergencies, Damages, and 3-Hour Notices. NC811, Inc. is open and will accept and process all notifications on Observed Holidays which are indicated by an asterisk (\*).

#### Locate Requests for NC

#### October 2023 vs 2022

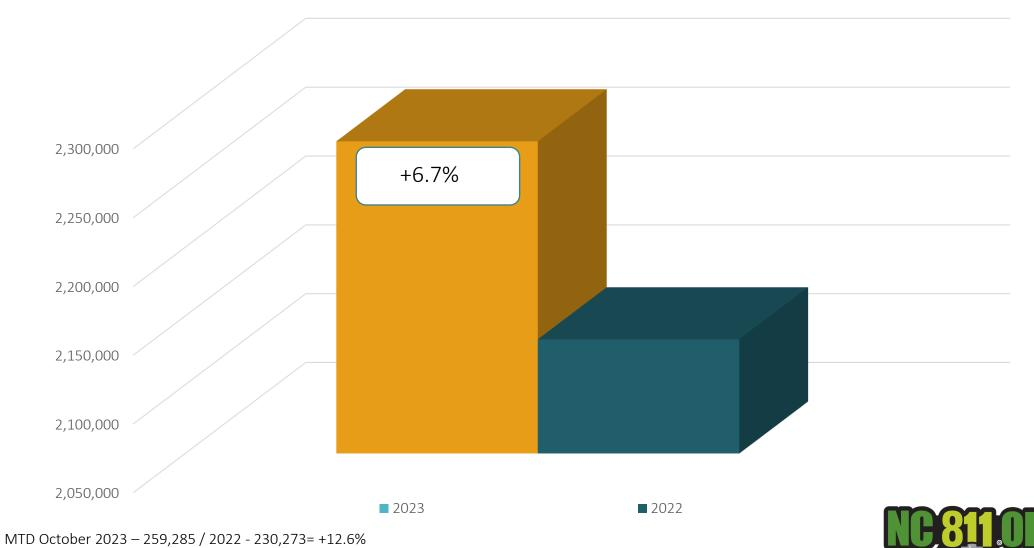


MTD October 2023 – 259,285 / 2022 - 230,273= +12.6% YTD 2023 – 2,276,908 / 2022 – 2,133,045= +6.7% Updates for Oct 2023 – (76,043) = 29.3% of volume / Sept. 29.2.% = +.1% (Increase the month before)



#### Locate Requests for NC

#### YTD 2023 vs 2022

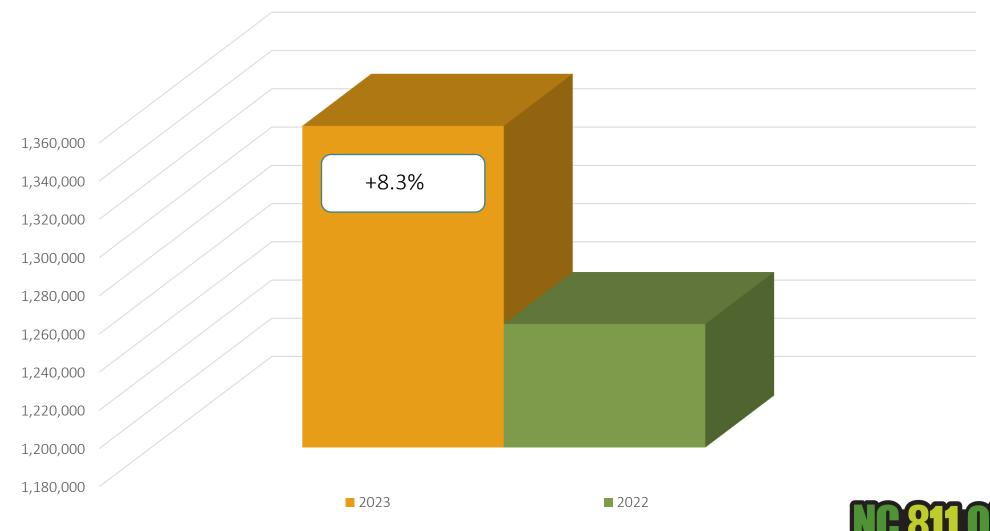


MTD October 2023 - 259,285 / 2022 - 230,273 = +12.6%YTD 2023 - 2,276,908 / 2022 - 2,133,045 = +6.7%Updates for Oct 2023 - (76,043) = 29.3% of volume / Sept. 29.2.% = +.1% (Increase the month before)



#### Transmissions for NC

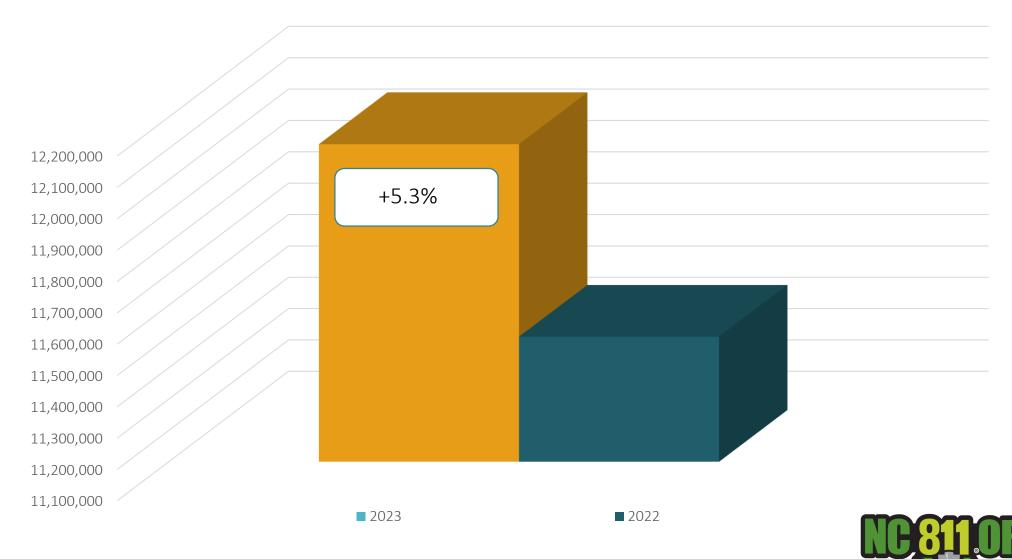
#### October 2023 vs 2022



Transmissions MTD 2023 – 1,348,282 / 2022 – 1,244,657= +8.3% Transmissions YTD 2023 – 12,113,248/ 2022 – 11,499,223 = +5.3%

#### Transmissions for NC

#### YTD 2023 vs 2022



Transmissions MTD 2023 - 1,348,282 / 2022 - 1,244,657= +8.3% Transmissions YTD 2023 - 12,113,248/ 2022 - 11,499,223 = +5.3%

#### County Ticket Volume

#### October 2023 vs 2022



	0 1 10				C - T	TOTAL
Carteret	3 HR	CNCL	NEW	RXMT	UPDT	Tickets
2022	46	11	824	15	356	1252
2023	78	8	1054	19	242	1401
+/- Var	69.6%	-27.3%	27.9%	26.7%	-32.0%	11.9%
		Avg Locates per Day			64	

#### County Ticket Volume

#### YTD vs Previous Year



Carteret	3 HR	CNCL	NEW	RXMT	UPDT	TOTAL Tickets
2022	377	75	8992	207	3089	12740
2023	674	83	9561	201	3221	13740
+/- Var	78.8%	10.7%	6.3%	-2.9%	4.3%	7.8%
		Avg Locates per Day			65	

#### County Ticket Distribution



County/Place	10 Oct
CARTERET	1401
ATLANTIC	12
ATLANTIC BEACH	75
BEAUFORT	350
BOGUE	5
BROAD CREEK	3
CAPE CARTERET	30
CEDAR ISLAND	1
CEDAR POINT	28
DAVIS	1
EMERALD ISLE	102
GLOUCESTER	5
HARKERS ISLAND	18
INDIAN BEACH	6
MARSHALLBERG	3
MOREHEAD CITY	388

NEWPORT	234
NORTH RIVER	1
OTWAY	7
PELETIER	14
PINE KNOLL SHORES	71
SALTER PATH	2
SEALEVEL	6
SMYRNA	2
STELLA	35
STRAITS	1
WILLISTON	1

## DAMAGES



#### Damages reported for October



NC-Alamance	37
NC-Alexander	2
NC-Anson	1
NC-Ashe	1
NC-Bladen	6
NC-Brunswick	28
NC-Buncombe	30
NC-Burke	9
NC-Cabarrus	30
NC-Caldwell	4
NC-Carteret	7
NC-Catawba	22
NC-Chatham	11
NC-Chowan	2
NC-Clay	1
NC-Cleveland	9
NC-Columbus	6
NC-Craven	16
NC-Cumberland	41
NC-Currituck	5
NC-Dare	3
NC-Davidson	13

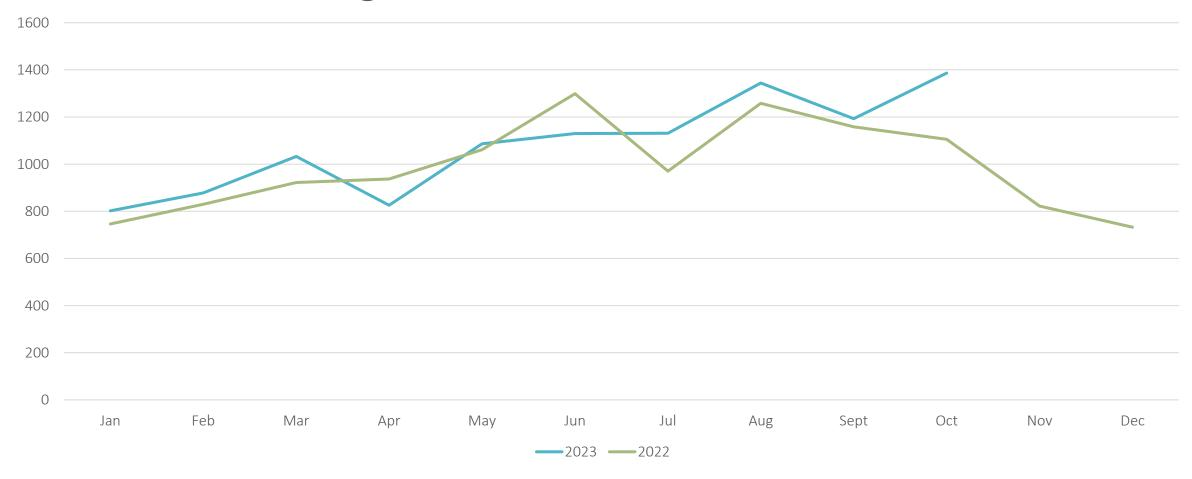
NC-Davie	7
NC-Duplin	4
NC-Durham	69
NC-Edgecombe	2
NC-Forsyth	60
NC-Franklin	6
NC-Gaston	38
NC-Gates	4
NC-Granville	5
NC-Greene	3
NC-Guilford	53
NC-Harnett	42
NC-Haywood	2
NC-Henderson	22
NC-Hoke	3
NC-Iredell	30
NC-Johnston	13
NC-Jones	1
NC-Lee	15
NC-Lenoir	6
NC-Lincoln	6
NC-Macon	2
NC-Madison	2
NC-McDowell	3
NC-Mecklenburg	202

NC-Montgomery	2
NC-Moore	9
NC-Nash	5
NC-New Hanover	2 9 5 21 3
NC-Northampton	3
NC-Onslow	14
NC-Orange	64
NC-Pasquotank	1
NC-Pender	8
NC-Person	3
NC-Pitt	18
NC-Polk	1
NC-Randolph	12
NC-Richmond	1 3 9 17
NC-Robeson	3
NC-Rockingham	9
NC-Rowan	17
NC-Rutherford	5
NC-Scotland	4
NC-Stanly	2
NC-Stokes	3
NC-Transylvania	5 4 2 3 3 34
NC-Union	34
NC-Vance	2
NC-Wake	235

NC-Warren	1
NC-Washington	1
NC-Wayne	12
NC-Wilkes	1
NC-Wilson	6
NC-Yadkin	2
NC-Yancey	1

**Grand Total 1386** 

#### Damages in North Carolina 2022 vs 2023



#### Top 10 Callers for - Carteret



Rank	Name	Totals
1	MASTEC	121
2	A T UTILITIES, LLC	112
3	SPEEDIES UNDERGROUND SERVICES, INC	84
4	MUDD INVESTMENTS	81
5	UMANA DIRECTIONAL BORING LLC	76
6	PARKER STOCKSTILL CONSTRUCTION, INC	70
7	MID ATLANTIC CABLE SOLUTIONS	52
8	ELJ INC	39
9	CARTERET CRAVEN EMC	36
10	J&S NURSERY	29

#### ATC's 19th Annual Tower Lighting


November 29, 2023, 7:00 pm - 8:30 pm American Tobacco Campus 345 Blackwell St, Durham, NC 27701













## ANN RUSHING

**Education Manager** 





## HOWARD COREY

Eastern Liaison





### STEVEN MOORE

Media Relation Specialist





## PARRISH REDDICK

Piedmont Liaison





## TAMI GROVES

Southwest Liaison





TYLER ROSS

Western Liaison



