Jones/Onslow UCC Meeting

Sign-in Sheet for February 15, 2024

Your Name	Company Name	Email Address	Contact Number
Bridgelde Herring	StakeCenter	antile	252.294.0918
Michael Humphrey	JOEMC	mhumphrey@soenc.com	910-338-9511
Nate Kowalczyk	JOEML	n Kowalczyk@joenc.com	910-388-6536
DARLENE GOONEDRY	SEGRA	Markene.goodheart@segra.com	910.412-8292
ED FOLEY	TIDE WARD ASSOC	BY CPOFFICE ETIDEWATERENC. COM	252-395-6101
BobyGugmus	PNG	onfile	252-670-9613
DAVE PETTIT	DOT	FILE	910-581-8653
tyler Bodravik	City of Jacksonville	+bodnarik@jacksonvillnc.gov	910-967-1062
Wesley Foy	COJ	Wfoy@ Jacksonville nc. gov	910-938-6500
Crary Pullings	COJ	of pullings @ Jackson villenc. (700	910-9/5-5380
Ed Batson	057<	0, 0	9,0-619-5166
SEFF PARKER	USIC ,		910-619-9288
JIM Smith	NCDO T	+ wsmithI@nodot.gov	910-376-1385
4 Janlon	FCC		919-398-2312
5 Josh Quin	Fcc		910-388-7200

Jones/Onslow UCC Meeting

Sign-in Sheet for February 15, 2024

Your Name	Company Name	Email Address	Contact Number
Tyler Smith	ONWASA		
Howard Corey	NCBI	howard one 811019	336-317-5999
RILEY MACKE	онулья		
ED FOLE	TIDEWATER ASSIC	CPOFFICE PTIDEWASENEWS. COM	252-393-6101
Kevin Rodriquez	DAWasa		
Myrne Roy	ONWA3 A	ways awasa con	910-937-7529
Thomas Reconny	ONWASA	freconnu@ onwasa.com	910 330 8247
Brad Lorenc 2	ONWASA	Blorencz Conwasa. com	724 202 6846
Ralph Murphy	ONWASA	on Aile	
Sherry Joves	BNWASA	on file	
Brian Ohler	onwasa	on file	
2			
3			
1			
5			



NC811 MONTHLY UPDATE FEBRUARY 2024

JONES/ONSLOW UCC

PRESENTED BY HOWARD COREY

2024 BANNERS

Contact your local NC811 liaison to place your pre-order now.





120 banners will be available for free. First come, first serve.

2024 TAILGATE WRAPS

Contact your local NC811 liaison for more information.

26 wraps will be available through our grant program.





nc811.org/dare-to-dig

April is National Safe Digging Month and it's almost time to get digging!! Entering the contest only takes a few minutes and you could win \$300 just by digging a few virtual holes.







Visit our booth all that weekend!







March 1-3, 2024 NC State Fairgrounds 4285 Trinity Road Raleigh, N.C. 27607

IMPORTANT DATES



NCUDPRB

Tuesday, April 23

NC811 Events Center, Greensboro

Visit https://udprb.nc.gov
for location info

NCLRPC

Wednesday, March 20th

NC811 Events Center, Greensboro

Visit https://ncucc.org
for meeting link

BOARD

Friday, April 19th 8:00 am

Chetola Resort Blowing Rock, NC

contact
Stephanie Brown for details.
stephanie@nc811.org

STATE UCC

Tuesday, March 12th 10 am

4211 Global St, Raleigh, NC 27610

Hybrid meeting. See ncucc calendar for a link





UGDPRB – OVERVIEW OF 1/23/2024 CASES

- 56 Cases on Agenda
 - 55 Reviewed with action
 - 1 Tabled
- 8 Dismissed for lack of evidence
- 18 Issued Pipes Plus Training
- **\$73,500** issued in fines





TIP OF THE MONTH

A ticket number does not equal a valid ticket!

When a notice is requested for the purpose of excavation or demolition, the information provided by the excavator must be correct.

Incorrect information can lead to delays for the dig crews, damages at the excavation site, member operators not being notified.

DATA INSIGHTS

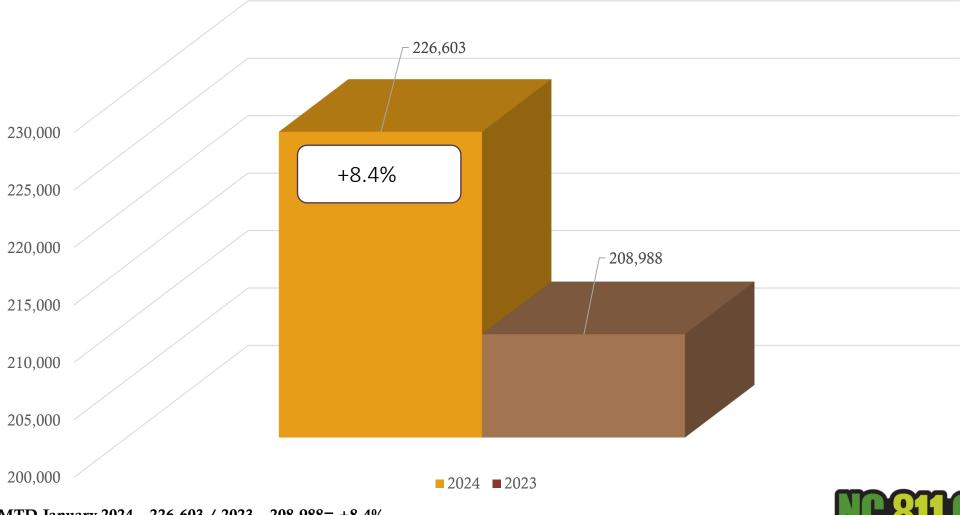
Locate Request, Transmissions,
County ticket volume and distribution



Locate Requests for NC

January 2024 vs 2023

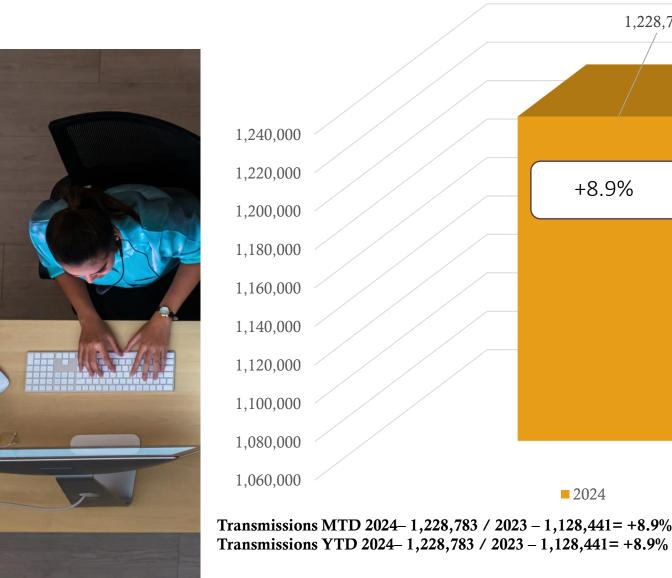


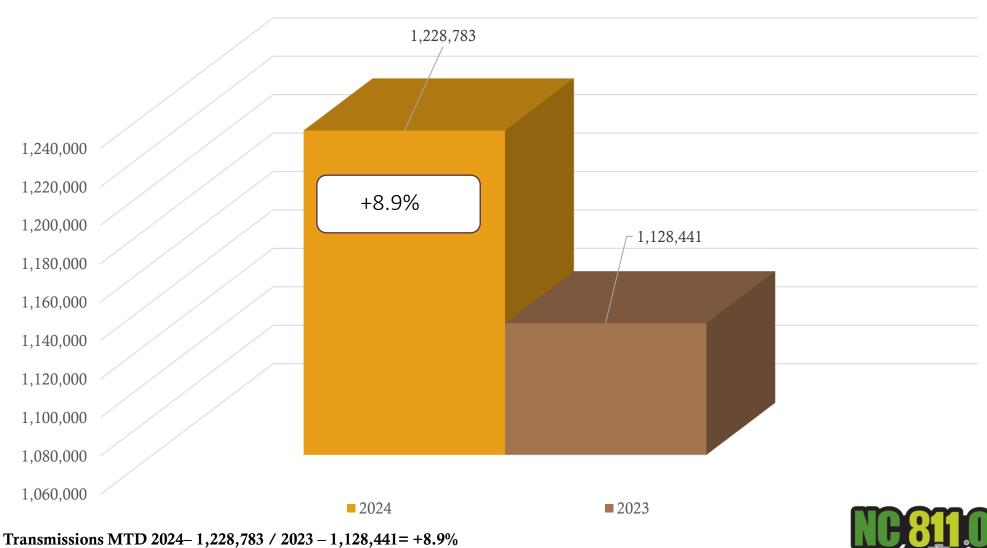


MTD January 2024 – 226,603 / 2023 – 208,988 = +8.4% YTD 2024 – 226,603 / 2023 – 208,988 = +8.4 % Updates for January 2024 – (73,868) = 32.6% of volume / December 32.7% = -.1% (Decrease the month before)

Transmissions for NC

January 2024 vs 2023





COUNTY TICKET VOLUME

2024 VS 2023



						TOTAL
Jones	3 HR	CNCL	NEW	RXMT		Tickets
2023	9	0	163	6	19	197
2024	1	1	179	2	69	252
+/- Var	-88.9%	50%	9.8%	-66.7%	263.2%	
		A	vg Locat	es per Day		13

COUNTY TICKET VOLUME

2024 VS 2023



						TOTAL
Onslow	3 HR	CNCL	NEW	RXMT	UPDT	Tickets
2023	27	13	1822	30	558	2450
2024	17	40	1932	29	585	2603
+/- Var	-37.0%	207.7%	6.0%	-3.3%	4.8%	6.2%
		Av	g Locate	es per Day	J	137

COUNTY TICKET VOLUME YTD VS PREVIOUS YEAR



Jones	3 HR	CNCL	NEW	RXMT	UPDT	TOTAL Tickets
2023		0	163		19	
2023	7	U	103	<u> </u>	17	177
2024	1	1	179	2	69	252
+/- Var	-88.9%	50%	9.8%	-66.7%	263.2%	27.9%
		A	vg Locat	es per Day	y	13

COUNTY TICKET VOLUME YTD VS PREVIOUS YEAR



Onslow	3 HR	CNCL	NEW	RXMT		TOTAL Tickets
2023	27	13	1822	30	558	2450
2024	17	40	1932	29	585	2603
+/- Var	-37.0%			-3.3%		
		Av	g Locat	es per Day	I	137

COUNTY TICKET DISTRIBUTION - JANUARY

County/Place	01 Jan	
JONES		252
CASWELL		1
COMFORT		4
HARGETTS CROSSROADS		3
MAYSVILLE		43
OAK GROVE		2
PLEASANT HILL		6
POLLOCKSVILLE		70
RAVENSWOOD		5
TRENTON		117
WISE FORK		1



COUNTY TICKET DISTRIBUTION - JANUARY

County/Place	01 Jan
ONSLOW	2603
ANGOLA	2
ARAGONA VILLAGE	2
BEAR CREEK	1
BELGRADE	9
BETHEA	1
CAMP LEJEUNE	153
FOLKSTONE	2
GUM BRANCH	2
HALF MOON	6
HAW BRANCH	4
HAWS RUN	6
HOLLY RIDGE	196
HUBERT	100
JACKSONVILLE	1366
MIDWAY PARK	17

NEW RIVER STATION	15
NORTH TOPSAIL BEACH	100
PALA ALTO	1
PINEY GREEN	109
PUMPKIN CENTER	15
RICHLANDS	139
SILVERDALE	1
SNEADS FERRY	248
SOUTHWEST	1
SURF CITY	5
SWANSBORO	93
TARAWA TERRACE I	9



DAMAGES



Damages Reported for January



NC-Alamance	21
NC-Alexander	3
NC-Anson	1
NC-Beaufort	2
NC-Bladen	3
NC-Brunswick	20
NC-Buncombe	17
NC-Burke	2
NC-Cabarrus	14
NC-Caldwell	4
NC-Carteret	7
NC-Catawba	14
NC-Chatham	17
NC-Clay	1
NC-Cleveland	19
NC-Columbus	2
NC-Craven	20
NC-Cumberland	27
NC-Currituck	4
NC-Dare	7
NC-Davidson	4
NC-Davie	2

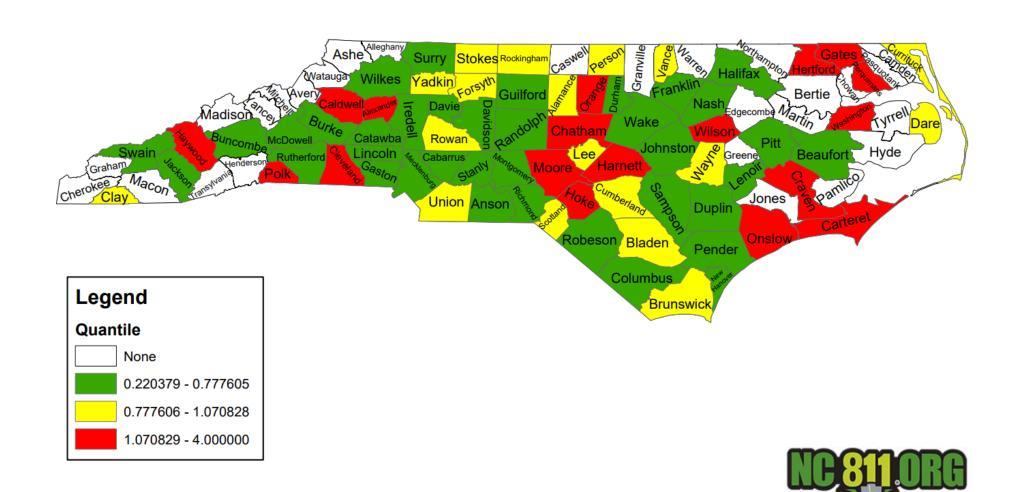
NC-Duplin	
NC-Durham	52
NC-Forsyth	44
NC-Franklin	3
NC-Gaston	11
NC-Gates	3
NC-Guilford	29
NC-Halifax	1
NC-Harnett	23
NC-Haywood	6
NC-Henderson	3
NC-Hertford	5
NC-Hoke	5
NC-Iredell	15
NC-Jackson	1
NC-Johnston	18
NC-Lee	8
NC-Lenoir	2
NC-Lincoln	5
NC-McDowell	1
NC-Mecklenburg	131
NC-Montgomery	1
NC-Moore	19
NC-Nash	3
NC-New Hanover	17

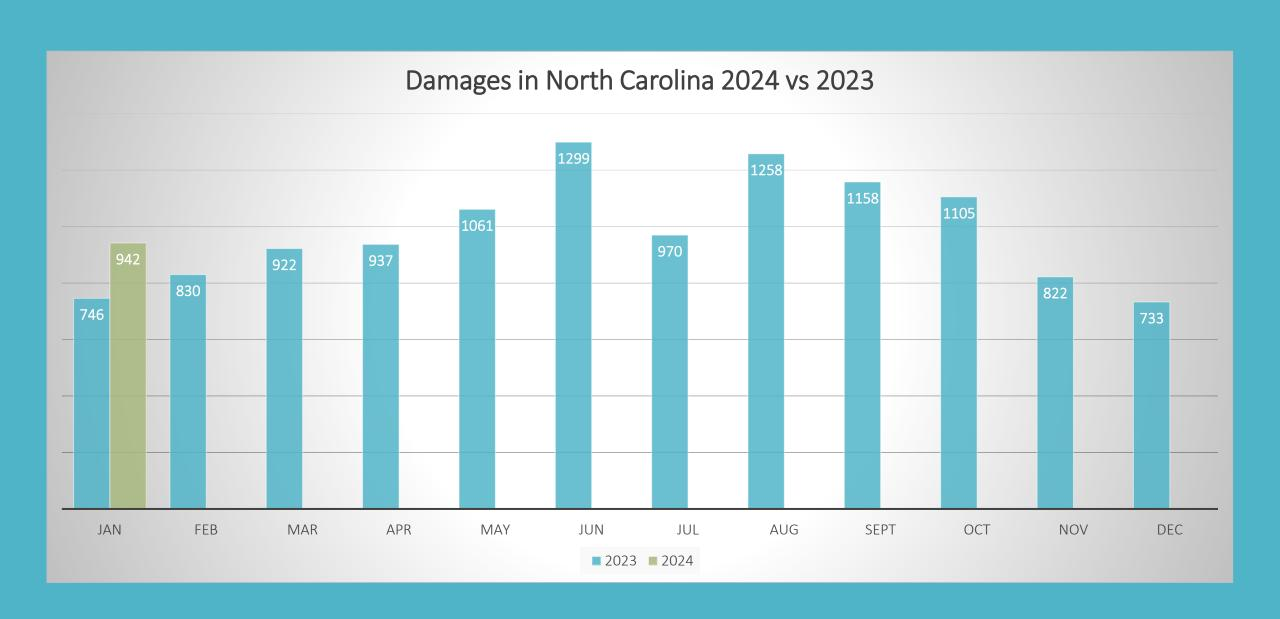
NC-Onslow	19
NC-Orange	78
NC-Pender	9
NC-Perquimans	1
NC-Person	3
NC-Pitt	9 2
NC-Polk	2
NC-Randolph	4
NC-Richmond	1
NC-Robeson	4
NC-Rockingham	7
NC-Rowan	10
NC-Rutherford	2
NC-Sampson	2 2 2 3 3 1
NC-Scotland	2
NC-Stanly	3
NC-Stokes	3
NC-Surry	1
NC-Swain	1
NC-Union	32
NC-Vance	2
NC-Wake	113
NC-Washington	1
NC-Wayne	7
NC-Wilkes	1
NC-Wilson	4
NC-Yadkin	2

Grand Total 942

Damages per 1000 Transmissions

January 2024





Top 10 Callers for - Jones



Rank	Name	Totals
1	STRATEGIC UTILITIES LLC	60
2	RG COMMUNICATIONS, INC	46
3	MASTEC	32
4	A C SCHULTES OF CAROLINA, INC.	17
5	JONES ONSLOW EMC	13
6	TREJO CONSTRUCTION	12
7	LAMBERTS CABLE SPLICING, LLC	9
8	SOUTHEASTERN CABLE CONTRACTORS	8
9	DUKE ENERGY	5
10	DUKE ENERGY	4

Top 10 Callers for - Onslow



Rank	Name	Totals
1	BROTHERS PIPE, LLC	234
2	RG COMMUNICATIONS, INC	143
3	MASTEC	133
4	SOUTHEASTERN CABLE CONTRACTORS	129
5	WG UNDERGROUND	120
6	JONES ONSLOW EMC	112
7	CANOS SERVICES, LLC	71
8	CAPE FEAR UTILITIES, LLC	55
9	THORNTONS PLUMBING	51
10	M&W LAND IMPROVEMENT, INC.	48





THANK YOU

A copy of this presentation is available at www.ncucc.org

If this meeting was virtual or hybrid, a video is available on ncucc.org. Go to County UCC's.

The video will be listed under the month and year the meeting took place.