

NC811 MONTHLY UPDATE JUNE 2024

ANSON UCC

JUNE IS NATIONAL SAFETY MONTH



RECEIPTION OF THE SECOND SECON

UPCOMING MEETINGS

- NC State UCC Meeting Tuesday, July 9 from 10 to 12 Charlotte Water, 4100 W Tyvola Rd, Charlotte
- Underground Damage Prevention Review Board Wednesday, July 10 from 10 to 4 NC811 Events Center, Greensboro https://udprb.nc.gov/Reporting-a-Violation
- Locate Resolution Partnership Committee
 Wednesday, July 17 from 11 to 1
 NC811 Events Center, Greensboro
 <u>https://ncucc.org/locate-resolution-partnership-committee/</u>



UPCOMING MEETINGS

 NC811 Board Meeting Friday, July 19 from 8 to 12 Crowne Plaza Resort, 1 Resort Dr, Asheville

Contact Virginia: virginia@nc811.org







TRENCH SAFETY STAND DOWN WEEK

JUNE 17-23, 2024


What is a Safety Stand Down?

A Safety Stand Down presents the opportunity for employers to talk directly to employees and others about safety. These Stand Downs will focus on trench & excavation hazards and reinforce the importance of using trench protective systems and protecting workers from trenching hazards. *Visit: http://nuca.com/tssd/*

CALENDAR

NC811 & NCUCC event calendars can be found on nc811.org or the nc811 app





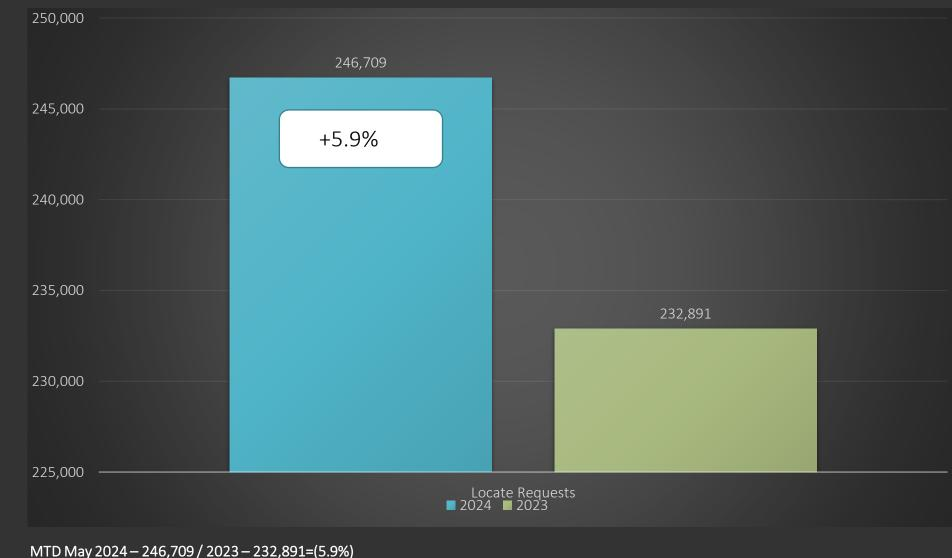


DATA INSIGHTS

Locate Request, Transmissions, County ticket volume and distribution

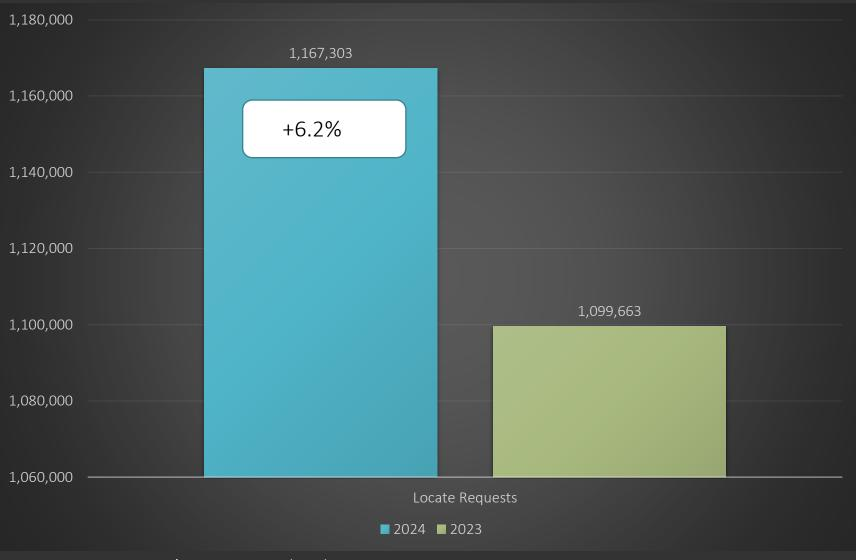


Locate Requests for NC - May 2024 vs 2023



YTD 2024 – 1,167,303/ 2023 – 1,099,663 = +6.2 % Updates for March 2024 – (79,139) = 32.1% of volume / April 31% = -1.1% (Increase the month before)

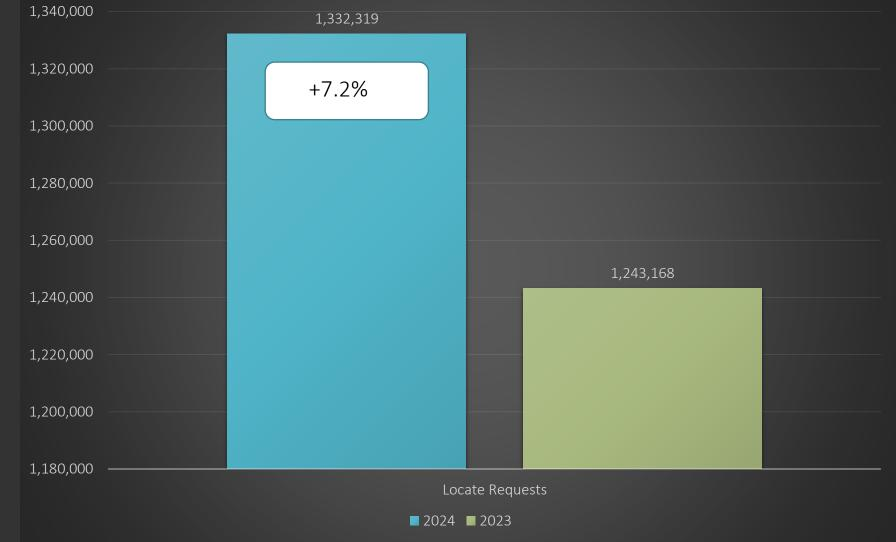
Locate Requests for NC - YTD





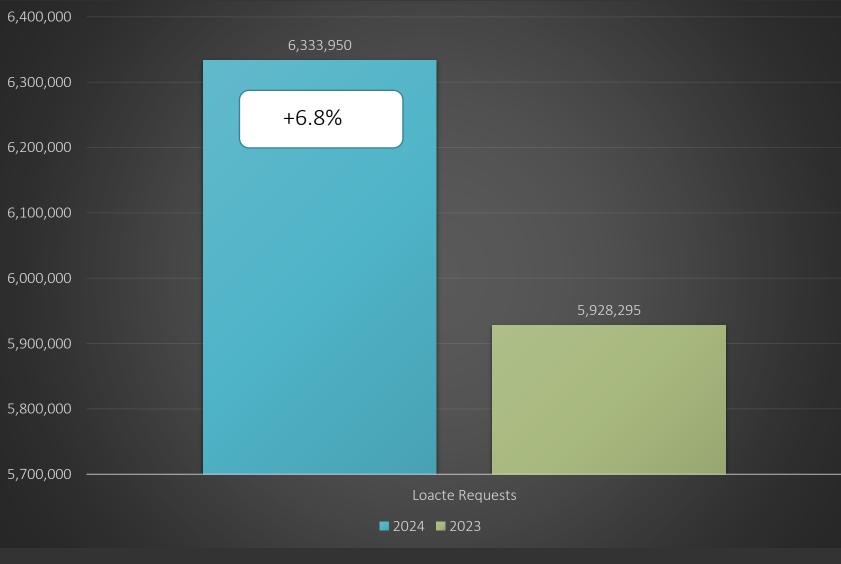


Transmissions for NC - May 24 vs 23



Transmissions MTD 2024–1,332,319 / 2023 – 1,243,168= (+7.2%) Transmissions YTD 2024– 6,333,950/ 2023 – 5,928,295= +6.8%

Transmissions for NC - YTD 2024



Transmissions MTD 2024– 1,332,319 / 2023 – 1,243,168= (+7.2%) Transmissions YTD 2024– 6,333,950/ 2023 – 5,928,295= +6.8%



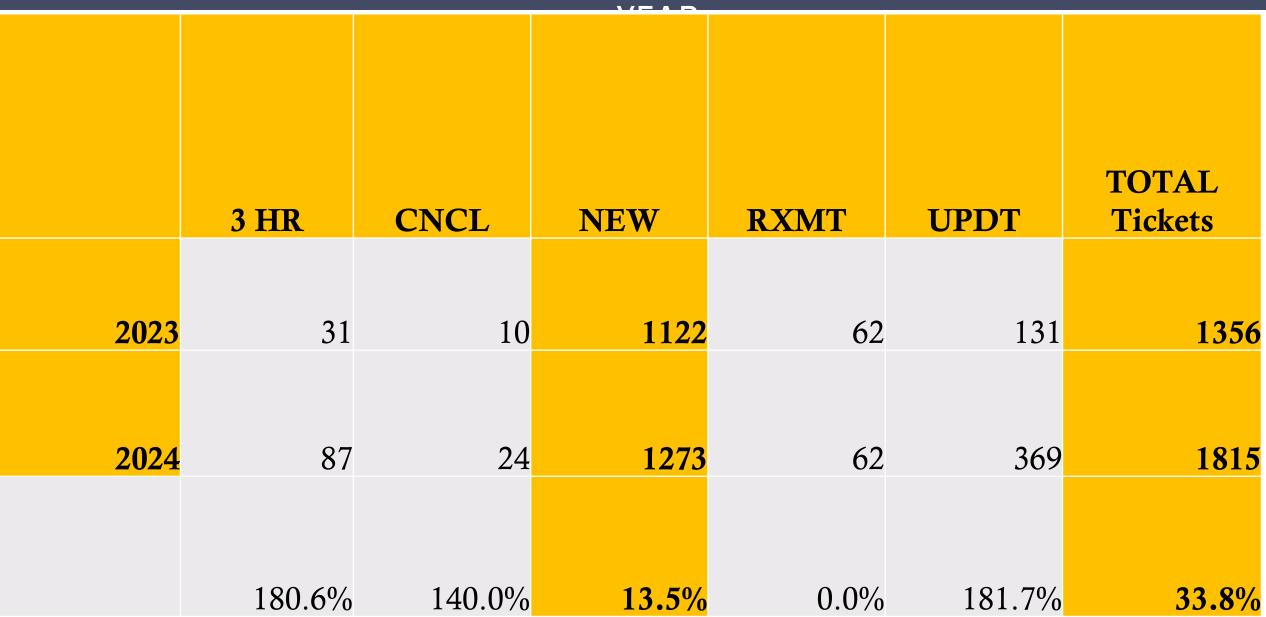
COUNTY TICKET

2024 VS 2023

	3 HR	CNCL	NEW	RXMT	UPDT	TOTAL Tickets
2023	2	2	238	12	20	274
2024	16	7	358	10	71	462
	700.0%	250.0%	50.4%	-16.7%	255.0%	68.6%
				Locates per d	lay	21

COUNTY TICKET

YTD VS PREVIOUS



COUNTY TICKET DISTRIBUTION - MAY

ANSON	462
ANSONVILLE	41
LILESVILLE	33
MORVEN	78
PEACHLAND	43
POLKTON	121
WADESBORO	146

DAMAGES

DIRT Damage Information Reporting Tool







May Damages

NC-Alamance	13
NC-Alexander	4
NC-Avery	1
NC-Beaufort	2
NC-Bladen	1
NC-Brunswick	18
NC-Buncombe	14
NC-Burke	3
NC-Cabarrus	13
NC-Caldwell	8
NC-Carteret	4
NC-Caswell	1
NC-Catawba	34
NC-Chatham	17
NC-Chowan	1
NC-Clay	2
NC-Cleveland	13
NC-Columbus	4
NC-Craven	2
NC-Cumberland	52
NC-Currituck	6
NC-Dare	9

NC-Davidson	12
NC-Davie	7
NC-Duplin	2
NC-Durham	51
NC-Edgecombe	3
NC-Forsyth	30
NC-Franklin	7
NC-Gaston	25
NC-Guilford	40
NC-Halifax	1
NC-Harnett	25
NC-Haywood	7
NC-Henderson	17
NC-Hoke	15
NC-Iredell	34
NC-Johnston	10
NC-Jones	1
NC-Lee	8
NC-Lenoir	4
NC-Lincoln	6
NC-Macon	2
NC-Martin	1
NC-Mecklenburg	216
NC-Montgomery	3
NC-Moore	17

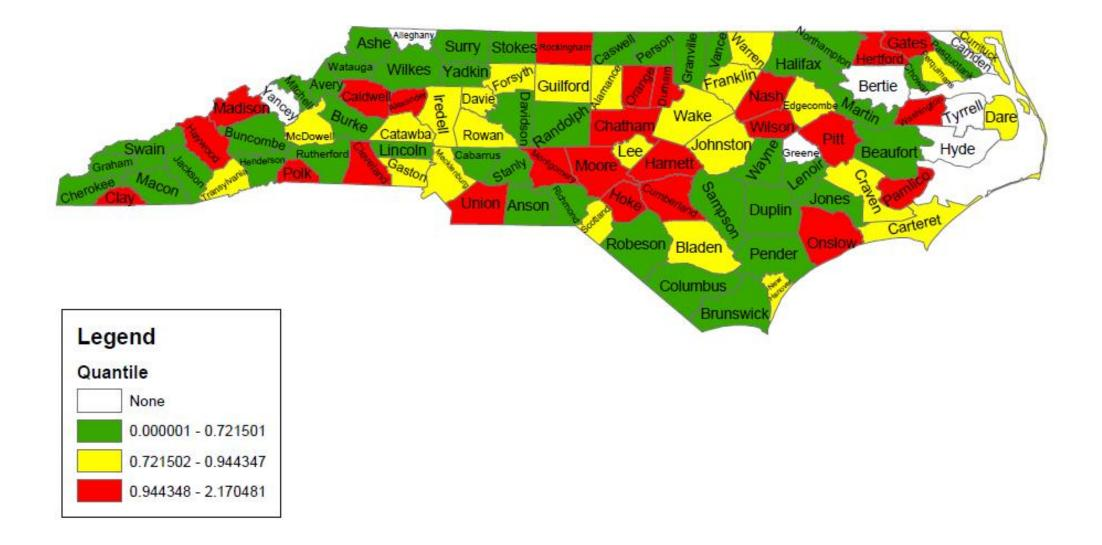
21
28
22
31
1
1
7
4
2
20
1
3
3
7
7
4
2
5
1
1
3
43
163
2
2
1
3
1

Grand Total 1,155

Damages in North Carolina 2024 vs 2023



Damages Per 1,000 Transmissions



Top 10 Callers for -


1	MIGHTY SERVICES	61
2	PEE DEE ELECTRIC	60
3	COOK UNDERGROUND CONTRACTING LLC	44
4	MASTEC	42
5	LEE ELECTRICAL CONSTRUCTION	24
6	WINDSTREAM COMMUNICATIONS	17
7	WINDSTREAM	17
8	LEE ELECTRICAL CONSTRUCTION	16
9	COLUMBUS UTILITIES	15
10	ANSON COUNTY WATER	14

- Task Team Formed
- Senator Sponsors (Lazzara, Rep. Arp)
- Two Meetings Occurred
- Shared Compilation of All State Laws (990 pages worth)
- Redlined Document Shared With Task Team
- Goal is completed language for 2025

		STATES	RANKED	вү р	OPULATIC	л	
Rank	State	Population	Percentage	Rank	State	Population	Percentage
1	California	40,223,504	11.92%	26	Kentucky	4,555,777	1.35%
2	Texas	30,345,48	8.99%	27	Oregon	4,359,110	1.29%
3	Florida	22,359,25	6.62%	28	Oklahoma	4,021,753	1.19%
4	New York	20,448,194	6.06%	29	Connecticut	3,615,499	1.07%
5	Pennsylvania	13,092,796	3.88%	30	Utah	3,423,935	1.01%
6	Illinois	12,807,072	3.79%	31	lowa	3,233,572	0.96%
7	Ohio	11,878,330	3.52%	32	Nevada	3,225,832	0.96%
8	Georgia	11,019,186	3.26%	33	Arkansas	3,040,207	0.90%
9	North Carolina		3.17%	34	Kansas	2,963,308	0.88%
10	Michigan	10,135,438	3.00%	35	Mississippi		0.88%
11	New Jersey	9,438,124	2.80%	36	New Mexico	2,135,024	0.63%
12	Virginia	8,820,504	2.61%	37	Nebraska	2,002,052	0.59%
13	Washington	7,999,503	2.37%	38	Idaho	1,920,562	0.57%
14	Arizona	7,379,346	2.19%	39	West Virginia	1,775,932	0.53%
15	Massachusetts	7,174,604	2.13%	40	Hawaii	1,483,762	0.44%
16	Tennessee	7,080,262	2.10%	41	<u>New</u> <u>Hampshire</u>	1,395,847	0.41%
17	Indiana	6,876,047	2.04%	42	Maine	1,372,559	0.41%
18	Maryland	6,298,325	1.87%	43	Montana	1,112,668	0.33%
19	Missouri	6,204,710	1.84%	44	Rhode Island	1,110,822	0.33%
20	Colorado	5,997,070	1.78%	45	Delaware	1,017,551	0.30%
21	Wisconsin	5,955,737	1.76%	46	<u>South</u> Dakota	908,414	0.27%
22	<u>Minnesota</u>	5,827,265	1.73%	47	<u>North</u> <u>Dakota</u>	811,044	0.24%
	South Carolina		1.56%	48	Alaska	740,339	0.22%
24	Alabama	5,097,641	1.51%	49	Vermont	647,156	0.19%
25	Louisiana	4,695,071	1.39%	50	Wyoming	583,279	0.17%



- Tolerance Zone (24-18 inches)
- Ticket Life (15-30 working days)
- Hinging the locate time to the work date
- Clarifying ticket size
- Mark Maintenance
- Enforcement items



NOTE: 5.78% of US population in NC and VA. Reach out if you would like a copy of compiled laws document.











Parrish Reddick Piedmont Liaison

Steven Moore Media Relations Specialist



Ann Rushing Education Manager



Tami Groves Southeast Liaison



Howard Corey Eastern Liaison



Tyler Ross Western Liaison

NORTH CAROLINA Utility Coordinating Committee

(est. 1942)

Follow NCUCC on Facebook. There we will post meeting info, schedules, photos and videos and joint conference updates.

facebook.com/ncu

CCI

THANK YOU

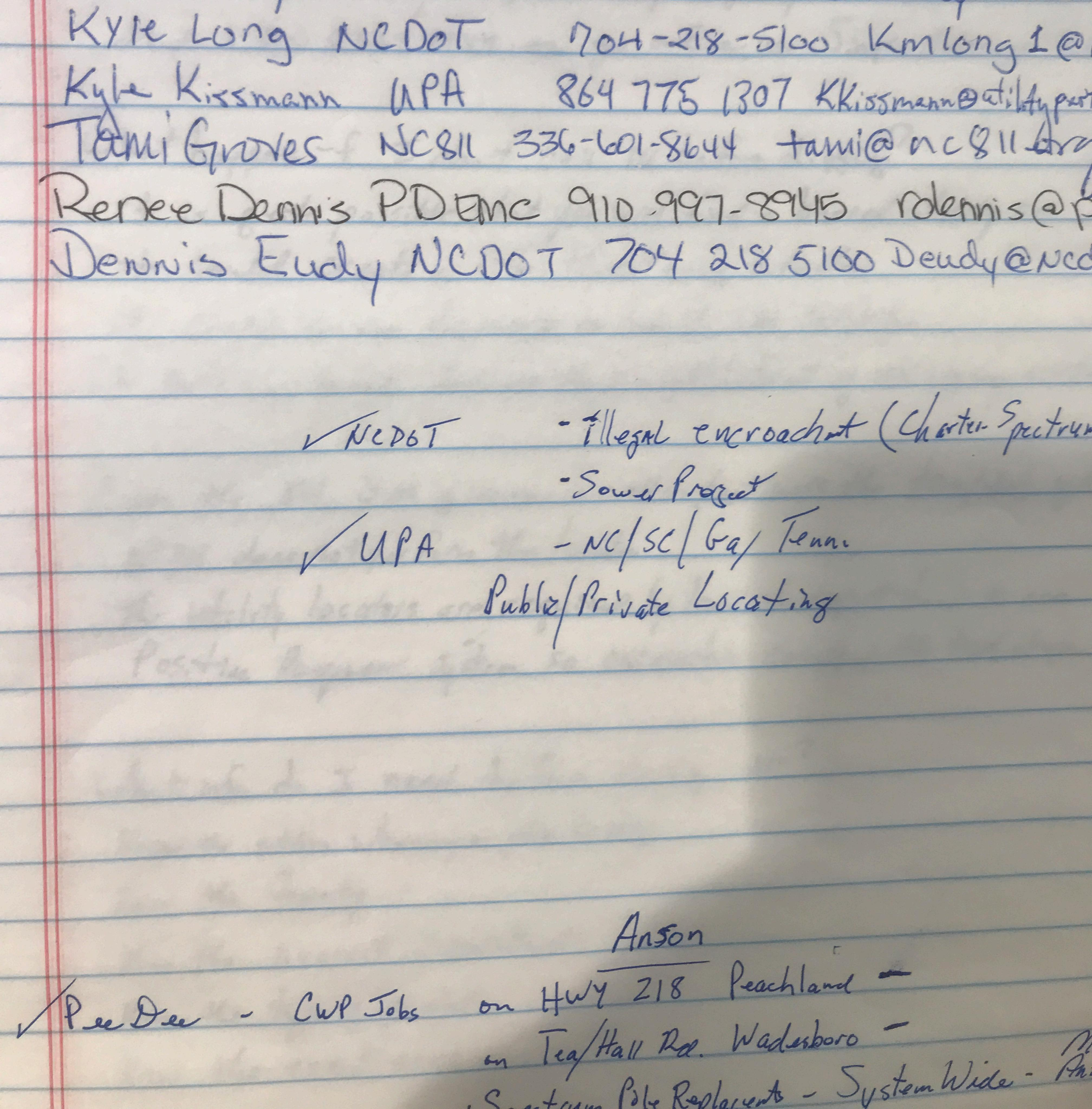
A copy of this presentation is available at

www.ncucc.org If this meeting was virtual or hybrid, a video is available on ncucc.org. Go to County UCC's.

61

The video will be listed under the month and year the meeting took place.

Anson 811 Meeting David Burr Pee Dee Emc 704-695-2516 dburgepoleme.com James Harkey NUDOT 704-218-5100 Jsharkey landos



Anson County UCC June 2024

Meeting opened by Chair, David Burr

PeeDee covers seven counties. If you call 811 and the number is busy, call the 1-800 number, or use SAT. What happens if you don't call? You could damage utilities, prevent emergency services from being notified. You could damage your own utility or knock out an entire neighborhood. Cable Hound – Phillip Perkins is retiring in August. 811 does not perform locates. Positive response comes out from the utility. What information do you need to perform a locate? Make sure you have the information available when you call or use SAT. Spectrum will be on a lot of poles. PeeDee is working on a lot of pole replacements. Some in Anson, Richmond, & Union. Lot of poultry farm growth. Work in Peachland on Hwy 218 going from single phase to three phase.

NCDOT – Some concerns with encroachments being done correctly. Union County getting a lot of roundabout work. Lot of road work coming to Union. Lot of resurfacing in Anson & Union.

Utility Partners – always available with services. Glad to be of assistance to anyone. Locating, soft digs, core boring.

Next meeting is August 26, 2024