

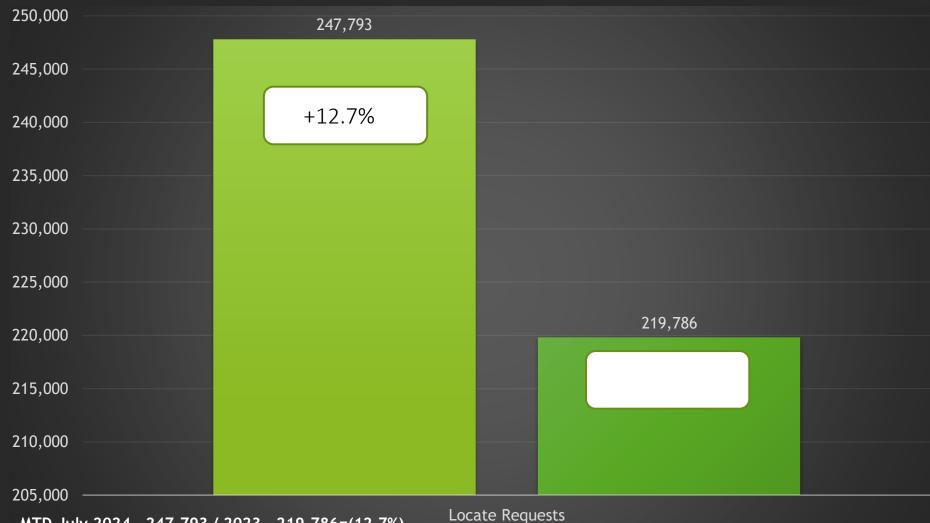
MONTHLY UPDATE AUGUST 2024

BLUE RIDGE UCC





Locate Requests for NC - July 2024 vs 2023

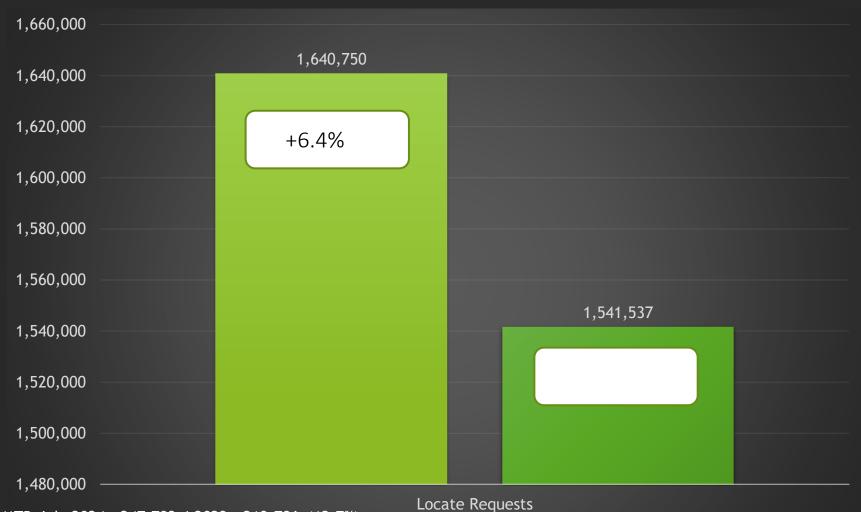


MTD July 2024 - 247,793 / 2023 - 219,786=(12.7%)
YTD 2024 - 1,640,750/ 2023 - 1,541,537 = +6.4 %

Locate Requests 2024 = 2023

Updates for July 2024 - (79,086) = 32% of volume / June 2024 = 31.3% (.7% Increase from the month before)

Locate Requests for NC - YTD



MTD July 2024 - 247,793 / 2023 - 219,786=(12.7%)

YTD 2024 - 1,640,750/ 2023 - 1,541,537 = +6.4 % 2024 2023

Updates for July 2024 - (79,086) = 32% of volume / June 2024 = 31.3% (.7% Increase from the month before)



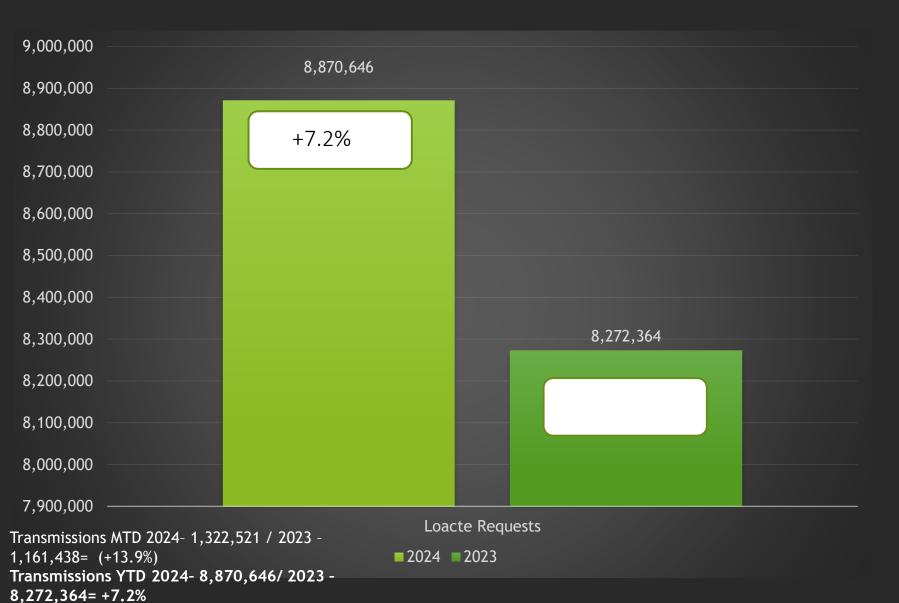


Transmissions for NC - July 24 vs 23



2024 2023

Transmissions for NC - YTD 2024





County ticket Volume

2024 VS 2023

| Alexander | 3 HR | CNCL | NEW | RXMT | UPDT | TOTAL Tickets |
|-----------|--------|-------|------|-------------|-------|------------------|
| 2023 | 11 | 8 | 407 | 16 | 69 | 511 |
| | | | | | | |
| 2024 | 41 | 10 | 426 | 20 | 84 | 581 |
| | | | | | | |
| | 272.7% | 25.0% | 4.7% | 25.0% | 21.7% | 13.7% |
| | | | | Locates per | day | 28 |

County ticket Volume 2024 vs 2023

| Catawba | 3 HR | CNCL | NEW | RXMT | UPDT | TOTAL Tickets |
|---------|--------|---------------|-------|-------------|--------|------------------|
| Catawba | 2 1111 | CNCL | INLVV | IXXXVI | UFDI | 1 ICKC13 |
| 2023 | 149 | 28 | 2372 | 68 | 830 | 3447 |
| | | | | | | |
| 2024 | 440 | 44 | 2695 | 226 | 1784 | 5189 |
| | | | | | | |
| | 195.3% | 57. 1% | 13.6% | 232.4% | 114.9% | 50.5% |
| | | | | Locates per | day | 247 |

County ticket Volume 2024 vs 2023

| Lincoln | 3 HR | CNCL | NEW | RXMT | UPDT | TOTAL Tickets |
|---------|-------|--------|------|---------------|-------|------------------|
| 2023 | 65 | 15 | 1216 | 42 | 431 | 1769 |
| | | | | | | |
| 2024 | 100 | 7 | 1230 | 25 | 554 | 1916 |
| | 53.8% | -53.3% | 1.2% | -40.5% | 28.5% | 8.3% |
| | | | | Locates per o | day | 91 |

County ticket Volume YTD VS PREVIOUS YEAR

| Alexander | 3 HR | CNCL | NEW | RXMT | UPDT | TOTAL Tickets |
|-----------|-------|--------|------|-------|-------|------------------|
| 2023 | 150 | 37 | 2327 | 80 | 568 | 3162 |
| 2024 | | 33 | 2557 | | 706 | |
| 2024 | | | | | | |
| | 91.3% | -10.8% | 9.9% | 97.5% | 24.3% | 18.3% |

County ticket Volume YTD VS PREVIOUS YEAR

| Catawba | 3 HR | CNCL | NEW | RXMT | UPDT | TOTAL Tickets |
|---------|--------|--------|-------|-------|--------|------------------|
| 2023 | 1051 | 199 | 15195 | 395 | 5735 | 22575 |
| 2024 | 2336 | 583 | 19277 | | 12520 | |
| 2024 | 2330 | 203 | 174// | 770 | 12320 | 33472 |
| +/- Var | 122.3% | 193.0% | 26.9% | 96.5% | 118.3% | 57.2% |

County ticket Volume YTD VS PREVIOUS YEAR

| Lincoln | 3 HR | CNCL | NEW | RXMT | UPDT | TOTAL Tickets |
|---------|------|--------|------|--------|-------|------------------|
| | | | | | | |
| 2023 | 697 | 68 | 8765 | 298 | 3058 | 12886 |
| 2024 | 720 | 427 | 007/ | 400 | 4070 | 4.4004 |
| 2024 | 739 | 136 | 8876 | 190 | 4060 | 14001 |
| | | | | | | |
| | 6.0% | 100.0% | 1.3% | -36.2% | 32.8% | 8.7% |

County ticket distribution - JULY

| ALEXANDER | 581 |
|--------------|-----|
| BETHLEHEM | 92 |
| ELLENDALE | 4 |
| HIDDENITE | 117 |
| STONY POINT | 55 |
| TAYLORSVILLE | 313 |

County ticket distribution - JULY

| CATAWBA | 5189 |
|----------------|------|
| BLACKBURN | 59 |
| BROOKFORD | 13 |
| CATAWBA | 202 |
| CLAREMONT | 149 |
| CONOVER | 440 |
| HICKORY | 2183 |
| LAKE NORMAN | 75 |
| LONG VIEW | 21 |
| MAIDEN | 504 |
| MOUNTAIN VIEW | 19 |
| NEWTON | 621 |
| SAINT STEPHENS | 10 |
| SHERRILLS FORD | 813 |
| TERRELL | 63 |

County ticket distribution - JULY

| LINCOLN | 1916 |
|--------------------|------|
| CROUSE | 51 |
| DENVER | 923 |
| HOWARDS CREEK MILL | 36 |
| IRON STATION | 77 |
| LINCOLNTON | 545 |
| LOWESVILLE | 137 |
| MAIDEN | 28 |
| VALE | 69 |
| WESTPORT | 32 |

DAMAGES

DIRT Damage Information Reporting Tool







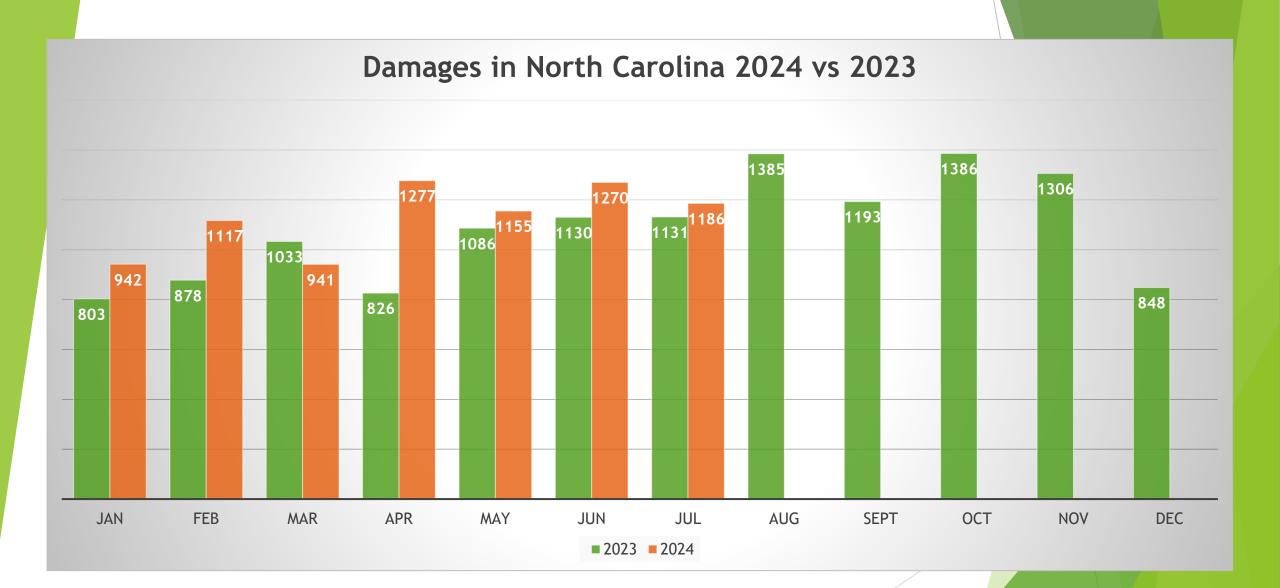
July Damages

| NC-Alamance | 1 |
|----------------|---|
| NC-Alexander | |
| NC-Anson_ | |
| NC-Beaufort_ | |
| NC-Bladen | |
| NC-Brunswick | 1 |
| NC-Buncombe | 1 |
| NC-Burke_ | 1 |
| NC-Cabarrus | 1 |
| NC-Caldwell | |
| NC-Carteret | |
| NC-Caswell | |
| NC-Catawba | 2 |
| NC-Chatham | 1 |
| NC-Cherokee_ | |
| NC-Clay_ | |
| NC-Cleveland | |
| NC-Columbus | |
| NC-Craven_ | |
| NC-Cumberland_ | 4 |
| NC-Currituck_ | |
| NC-Dare | |
| | |

| NC-Davidson_ | 9 |
|-----------------|-----|
| NC-Davie | 7 |
| NC-Duplin | 3 |
| NC-Durham | 60 |
| NC-Edgecombe | 3 |
| NC-Forsyth | 55 |
| NC-Franklin | 9 |
| NC-Gaston | 36 |
| NC-Gates | 1 |
| NC-Granville | 2 |
| NC-Greene | 1 |
| NC-Guilford | 28 |
| NC-Harnett | 25 |
| NC-Haywood | 1 |
| NC-Henderson | 11 |
| NC-Hoke | 1 |
| NC-Iredell | 25 |
| NC-Jackson | 3 |
| NC-Johnston | 21 |
| NC-Lee | 26 |
| NC-Lenoir | 9 |
| NC-Lincoln | 8 |
| NC-Macon | 3 |
| NC-McDowell | 2 |
| NC-Mecklenburg_ | 175 |

| NC-Montgomery_ | 5 |
|-----------------|----|
| NC-Moore | 33 |
| NC-Nash | 28 |
| NC-New Hanover_ | 14 |
| NC-Northampton_ | 1 |
| NC-Onslow | 12 |
| NC-Orange | 28 |
| NC-Pamlico | 5 |
| NC-Pasquotank | 2 |
| NC-Pender | 3 |
| NC-Perquimans_ | 3 |
| NC-Person_ | 1 |
| NC-Pitt_ | 8 |
| NC-Polk | 3 |
| NC-Randolph | 12 |
| NC-Robeson | 3 |
| NC-Rockingham_ | 16 |
| NC-Rowan_ | 6 |
| NC-Rutherford | 3 |
| NC-Sampson | 3 |
| NC-Scotland | 1 |
| NC-Stanly | 5 |
| NC-Stokes | 1 |
| NC-Surry | 1 |
| NC-Swain_ | _1 |

| NC-Transylvania | 2 |
|-----------------|-----|
| NC-Union_ | 53 |
| NC-Vance_ | 1 |
| NC-Wake | 200 |
| NC-Warren | 1 |
| NC-Watauga | 1 |
| NC-Wayne | 6 |
| NC-Wilkes | 1 |
| NC-Wilson | 2 |



Top 10 Callers for - Alexander

| 1 | ROADMASTERS TRAFFIC CONTROL | 60 |
|----|------------------------------------|----|
| 2 | KNIGHT BROADBAND, LLC | 46 |
| 3 | DUKE ENERGY | 33 |
| 4 | ENERGYUNITED | 31 |
| 5 | CITY OF HICKORY | 27 |
| 6 | B & C CONSTRUCTION | 27 |
| 7 | WILLIAMS ELECTRIC COMPANY | 27 |
| 8 | ENERGYUNITED | 23 |
| 9 | WILLIAMS ELECTRIC COMPANY | 19 |
| 10 | UTILITY LINE CONSTRUCTION SERVICES | 19 |

Top 10 Callers for - Catawba

| 1 | DIVERSIFIED UTILITY GROUP, LLC | 501 |
|----|--|-----|
| 2 | G P ASSOCIATES, INC | 454 |
| 3 | MILLER PIPELINE | 295 |
| 4 | KNIGHT BROADBAND, LLC | 282 |
| 5 | W G UNDERGROUND, LLC | 199 |
| 6 | UNIVERSAL CABLE SERVICES, LLC | 164 |
| 7 | UTILITY LINES CONSTRUCTION SERVICES, INC | 153 |
| 8 | WILLIAMS ELECTRIC COMPANY | 135 |
| 9 | ANSCO & ASSOCIATES LLC | 115 |
| 10 | PRIME UTILITY CONSTRUCTION, LLC | 110 |

Top 10 Callers for - Lincoln

| 1 | KNIGHT BROADBAND, LLC | 212 |
|----|--|-----|
| 2 | MILLER PIPELINE | 136 |
| 3 | AT&T UTILITY OPERATIONS | 127 |
| 4 | UTILITY LINES CONSTRUCTION SERVICES, INC | 110 |
| 5 | E AND G LANDSCAPING | 86 |
| 6 | DIVERSIFIED UTILITY GROUP, LLC | 78 |
| 7 | HORIZON UNDERGROUND UTILITIES | 66 |
| 8 | AKER LOP | 61 |
| 9 | ANSCO & ASSOCIATES LLC | 58 |
| 10 | T & M SOLUTIONS | 48 |



UGDPRB OVERVIEW OF 7/10/2024 CASES

- 27 Cases on Agenda
- 17 Issued Pipes Plus Training
- **\$25,000** issued in fines



2024 / 2025 State UCC Officers



CHAIR Lindsey Pontz



CO-CHAIR Shawn Kelly



SECRETARY Will Prescott



TREASURER Sandra Johnson

Welcome Rory Phipps: Our New Western Region Liaison at North Carolina 811!

We are thrilled to announce a new addition to the North Carolina 811 team, Rory Phipps, who joins us as the Western Region Liaison. Rory will be playing a crucial role in spreading the word about safe digging practices, attending local UCC meetings, and keeping our members informed about damages in their area and the number of tickets processed through our notification center.

Rory hails from Waynesville, a town he proudly calls home. His diverse background makes him a perfect fit for this role. Previously, Rory worked as a locate technician in Waynesville, where he honed his skills in detecting underground utilities. His experience doesn't stop there—he has also served as a firefighter, showcasing his dedication to safety and community service. Additionally, Rory holds a graphic design degree, which adds a creative edge to his skill set.

Starting with us on Tuesday, July 16th, Rory will be working closely with Tyler Ross, our current Western Liaison. Together, they will ensure that our community stays informed and safe.

Please join us in welcoming Rory to the North Carolina 811 family. We look forward to the positive impact he will make in our Western Region!





THANK YOU!

A copy of this presentation is available at WWW.ncucc.org





Public Awareness and Damage Prevention Liaison Form

| Piedmont Natural Gas Employee Name: C. Antho | Date of Event: \(\frac{\mathcal{Q}}{2} \) 24 |
|--|--|
| Brief Description of Event: | |
| August ucc | |
| | |
| | |
| | |
| | |
| Operations Center: Hickory | Type of Meeting: |
| • | -th reison |
| Type of Audience: | Number of Att. 1 |
| | Number of Attendees: 5 |
| Name of Organization (*C. 1. 11) | |
| Name of Organization (if applicable): | lue Ridge ucc |
| | |
| Name of Facilitator (if applicable): | NG |
| | |
| Roster of attendees: | 0.20 (4) 10.11 0.11 |
| 2) To ant opencer Megth | 828-601-1864 \$ dvane. sponcor@ Heathus. |
| 1) DRIAN MONEHOUSE S | +N (336) 482-688 d hm och 2450 0 channer |
| 1) Telly Evssell Heath | 704-685-7053 Terry. Rossell a) Heather Low |
| Desse Dumentin Newton | 628-344-2467) Summer Vin @ Newsons |
| Ross Wilcov PNCA 910 | 628-344-2467) Summer l'in @ Newtonne. gou -620-8460 Ross. Wileov @ duke-energy |
| | |
| 7) | |
| 8) | |
| 9) | |
| 10) | |