

https://nc811.org/national-safe-digging-month/



## SHARE YOU BANNERS

Once your banners are on display, scan the QR code on your banner to share a photo with NC811. We'll tag your company as a Safe Digging Partner on social media.



## 2025 TAILGATE WRAPS 26 wraps are available

for free while they last.

Apply today!



nc811.org/nc811-tailgate-wraps





#### <u>UPCOMING MEETINGS</u>

• Underground Damage Prevention Review Board

April 23,2025 at 10am NC811, 5009 High Point Road, Greensboro TEAMS MEETING: Visit the nc811.org calendar page for a link to the meeting,

NC811 Board

April 25, 2025 at 8:30am Chetola Resort 185 Chetola Lake Dr., Blowing Rock, NC

NCLRPC

May 21, 2025 at 11am NC811, 5009 High Point Road, Greensboro TEAMS MEETING: Visit the ncucc.org calendar page for a link to the meeting,

# CALENDAR

NC811 & NCUCC event calendars can be found on nc811.org or the nc811 app





#### **DATA INSIGHTS**

Locate Requests

**Transmissions** 

County ticket volume and distribution

"Shallow digging" is the #1 reason homeowners gave for digging without notifying 811 first.



**Contact 811. Every Dig. Every Time.** 





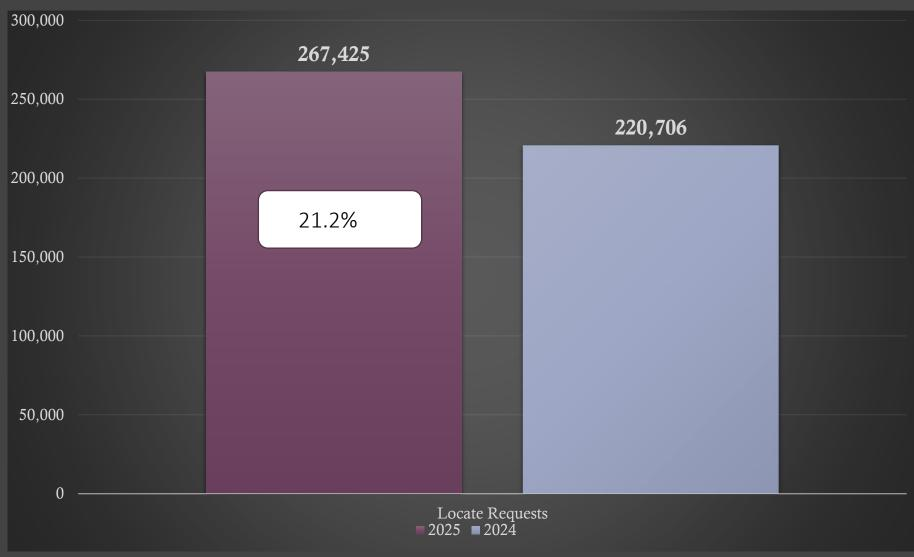
#### Locate Requests for NC – Mar. 25 vs 24



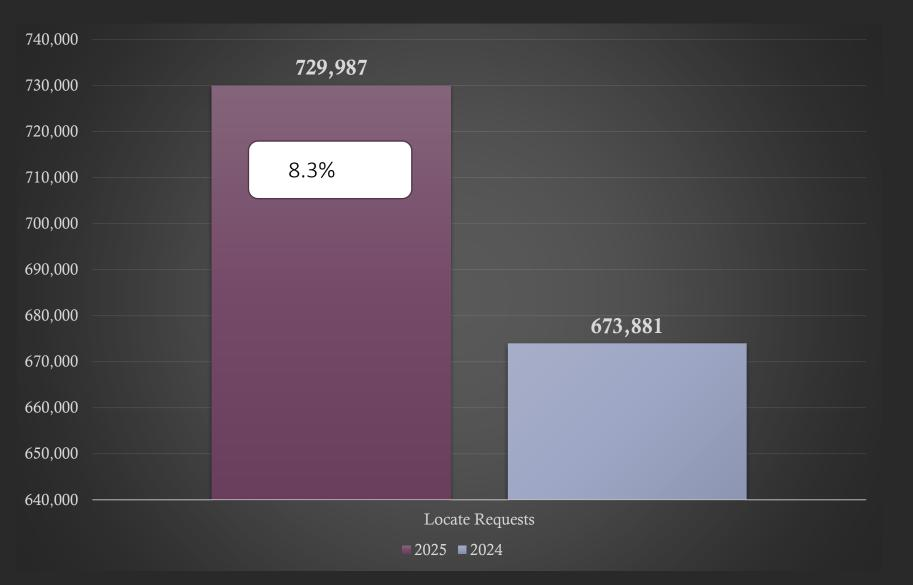
March. 2025 - 267,425 / 2024 - 220,706=(21.2%)

YTD 2025 - 729,987/ 2024 - 673,881 = +8.3%

Updates for March 2025 - (73,325) = 29.4% of volume / Feb 2025 (73,325) = 33.3% (3.9% Decrease from the month before)



#### Locate Requests for NC - YTD





March 2025 - 267,425 / 2024 - 220,706=(21.2%)

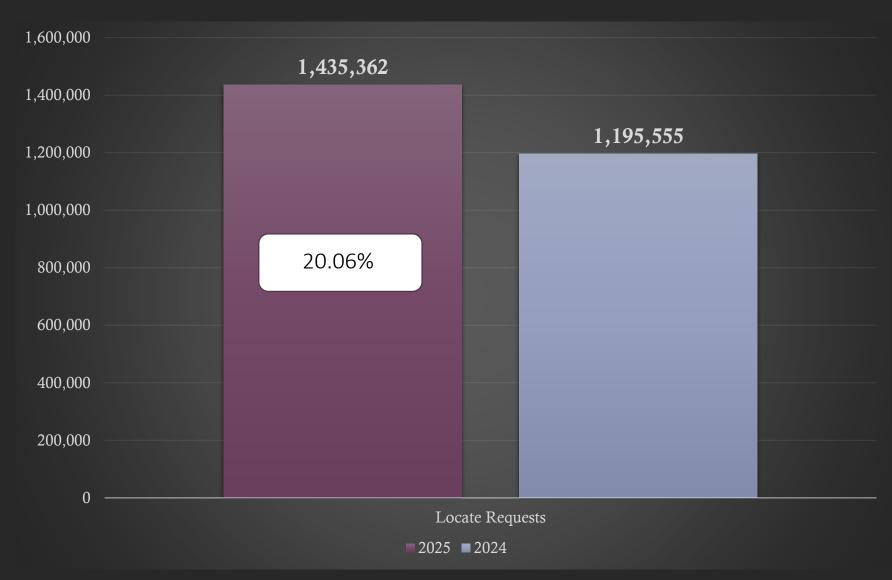
YTD 2025 - 729,987/ 2024 - 673,881 = +8.3%

#### Transmissions for NC – Mar. 25 vs 24

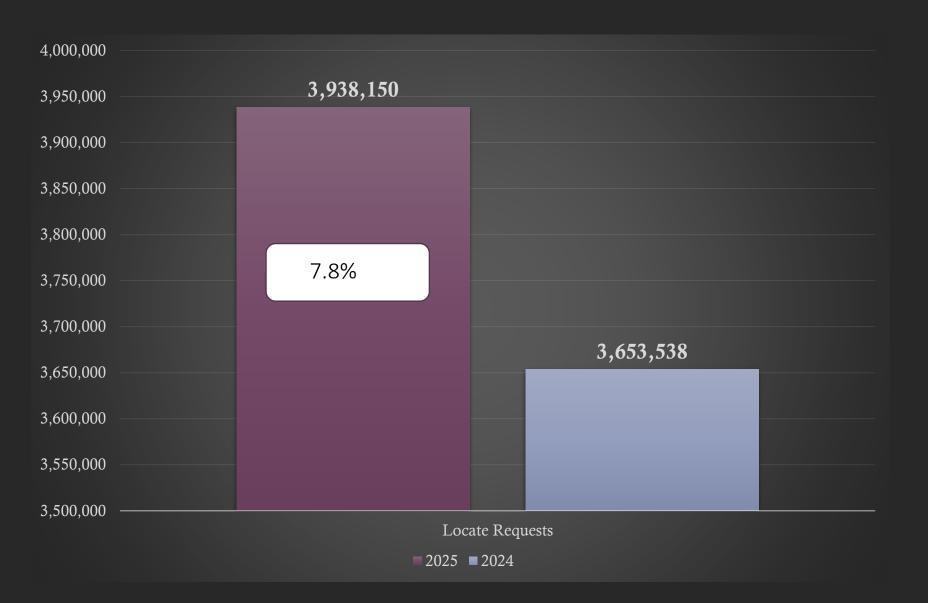


Transmissions MTD 2025-1,435,362 / 2024 -1,195,555= (20.06%)

Transmissions YTD 2025-3,938,150 / 2024 - 3,653,538= (7.8%)



#### Transmissions for NC - YTD 2025





Transmissions MTD 2025-1,435,362 / 2024 -1,195,555= (20.06%) Transmissions YTD 2025-3,938,150 / 2024 - 3,653,538= (7.8%)



#### MARCH 2025 VS 2024

Alexander	3 HR	CNCL	NEW	RXMT	UPDT	TOTAL Tickets
2024	52	3	348	11	92	506
2025	49	4	415	47	278	793
	-5.8%	33.3%	19.3%	327.3%	202.2%	<b>56.7</b> %
				Locates per d	ay	40



#### MARCH 2025 VS 2024

Catawba	3 HR	CNCL	NEW	RXMT	UPDT	TOTAL Tickets
2024	317	87	2518	76	1435	4433
2025	2.42	2.7	0207	1.50	1014	40.42
2025	242	37	2397	153	1214	4043
	-23.7%	-57.5%	-4.8%	101.3%	-15.4%	-8.8%
				Locates per d	ay	202



#### MARCH 2025 VS 2024

Lincoln	3 HR	CNCL	NEW	RXMT	UPDT	TOTAL Tickets
2024	101	12	1241	18	491	1863
2025	58	13			502	
	-42.6%	8.3%			2.2%	
				Locates per d		94



#### YTD VS PREVIOUS YEAR

Alexander	3 HR	CNCL	NEW	RXMT	UPDT	TOTAL Tickets
2024	96	11	1015	59	285	1466
2025	86	10	1081	75	496	1748
	-10.4%	-9.1%	6.5%	27.1%	74.0%	19.2%



#### YTD VS PREVIOUS YEAR

Catawba	3 HR	CNCL	NEW	RXMT	UPDT	TOTAL Tickets
2024	675	247	7453	232	4526	13133
2025	482	157	6460	317	3378	10794
	702					
	-28.6%	-36.4%	-13.3%	36.6%	-25.4%	-17.8%



#### YTD VS PREVIOUS YEAR

	3 HR	CNCL	NEW	RXMT	UPDT	TOTAL Tickets
2024	256	31	3639	78	1432	5436
2025	161	38	3388	82	1384	5053
+/- Var	-37.1%	22.6%	-6.9%	5.1%	-3.4%	<b>-7.0</b> %



### COUNTY TICKET DISTRIBUTION - MARCH

ALEXANDER	793
BETHLEHEM	54
ELLENDALE	3
HIDDENITE	182
STONY POINT	32
TAYLORSVILLE	519
VASHTI	3



#### COUNTY TICKET DISTRIBUTION - MARCH

CATAWBA	4043
CATAWBA	203
CLAREMONT	93
CONOVER	306
HICKORY	1830
LAKE NORMAN	28
MAIDEN	391
MOUNTAIN VIEW	27
NEWTON	514
SAINT STEPHENS	12
SHERRILLS FORD	545
TERRELL	61



#### COUNTY TICKET DISTRIBUTION - MARCH

LINCOLN	1874
CROUSE	28
DENVER	870
IRON STATION	88
LINCOLNTON	639
LOWESVILLE	90
MAIDEN	33
VALE	77



#### Top 10 Callers for MARCH - Alexander

1	ULCS	101
2	T&A UNDERGROUND INC	88
3	ENERGYUNITED	66
4	ROADMASTERS TRAFFIC CONTROL	52
5	WILLIAMS ELECTRIC COMPANY	31
6	DUKE ENERGY	30
7	ULCS	29
8	KNIGHT BROADBAND LLC	28
9	CITY OF HICKORY	25
10	R & R UNDERGROUND LLC	25



#### Top 10 Callers for MARCH - Catawba

1	HYPER NETWORKS LLC	259
2	KNIGHT BROADBAND LLC	252
3	MILLER PIPELINE	220
4	WILLIAMS ELECTRIC COMPANY	154
5	METRO TECH	136
6	UTILITY LINES CONSTRUCTION SERVICES INC	116
7	PIEDMONT PLUMBERS OF CLOVER	84
8	PRIME UTILITY CONSTRUCTION LLC	79
9	BIRD ELECTRIC INC	79
10	W G UNDERGROUND LLC	76



#### Top 10 Callers for MARCH - Lincoln

1	HYPER NETWORKS LLC	259
2	KNIGHT BROADBAND LLC	252
3	MILLER PIPELINE	220
4	WILLIAMS ELECTRIC COMPANY	154
5	METRO TECH	136
6	UTILITY LINES CONSTRUCTION SERVICES INC	116
7	PIEDMONT PLUMBERS OF CLOVER	84
8	PRIME UTILITY CONSTRUCTION LLC	79
9	BIRD ELECTRIC INC	79
10	W G UNDERGROUND LLC	76

#### **DAMAGES**

DIRT Damage Information Reporting Tool









#### MARCH Damages

#### Grand Total – 1,298

ALAMANCE	8
ALEXANDER	Į
ALLEGHANY	(
ANSON	(
ASHE	,
AVERY	2
BEAUFORT	•
BERTIE	
BLADEN	(
BRUNSWICK	1
BUNCOMBE	14
BURKE	(
CABARRUS	23
CALDWELL	Ć
CAMDEN	•
CARTERET	(
CASWELL	2
CATAWBA	10
CHATHAM	16
CHEROKEE	•
CHOWAN	(
CLAY	4
CLEVELAND	8
COLUMBUS	2
CRAVEN	13

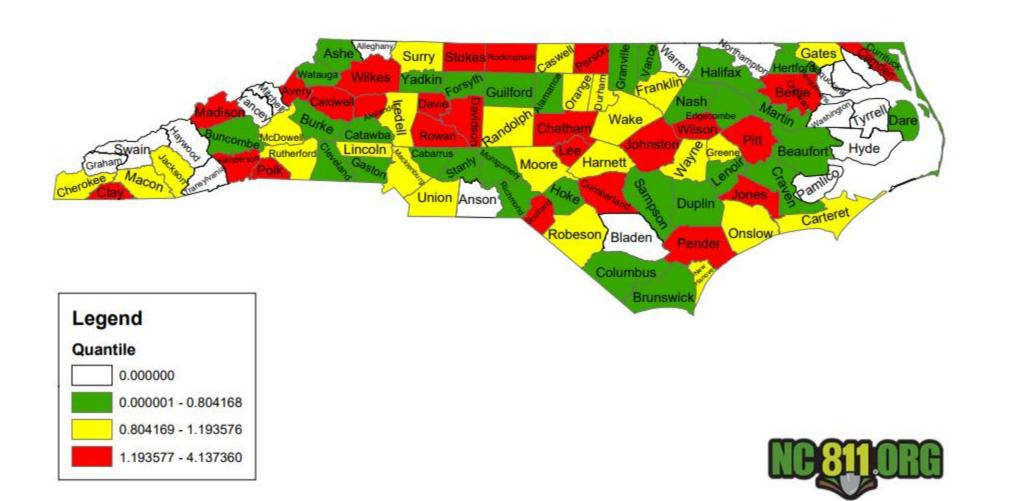
CUMBERLAND	57
CURRITUCK	4
DARE	13
DAVIDSON	21
DAVIE	8
DUPLIN	1
DURHAM	61
EDGECOMBE	2
FORSYTH	30
FRANKLIN	6
GASTON	8
GATES	8 2 0
GRAHAM	0
GRANVILLE	2
GREENE	2
GUILFORD	30
HALIFAX	2
HARNETT	33
HAYWOOD	0
HENDERSON	22
HERTFORD	1
HOKE	2
HYDE	0
IREDELL	30

JACKSON	3
JOHNSTON	64
JONES	1
LEE	1 17 3
LENOIR	3
LINCOLN	10
MACON	2
MADISON	
MARTIN	1
MCDOWELL	4
MECKLENBURG	174
MITCHELL	0
MONTGOMERY	1
MOORE	31
NASH	3
NEW HANOVER	30
NORTHAMPTON	0
ONSLOW	16
ORANGE	33
PAMLICO	0
PASQUOTANK	0
PENDER	22
PERQUIMANS	0
PERSON	3
PITT	32
POLK	3

RANDOLPH	11
RICHMOND	1
ROBESON	13
ROCKINGHAM	13
ROWAN	18
RUTHERFORD	5
SAMPSON	4
SCOTLAND	10
STANLY	5
STOKES	5 5
SURRY	6
SWAIN	0
TRANSYLVANIA	0
TYRRELL	0
UNION	56
VANCE	1
WAKE	192
WARREN	0
WASHINGTON	0
WATAUGA	1
WAYNE	11
WILKES	6
WILSON	4
YADKIN	4 2
YANCEY	0

#### Damages Per 1,000 Transmissions

March 2025





#### Damages in North Carolina 2025 vs 2024





## EDUCATION TO A N A



Parrish Reddick
Piedmont Liaison



Steven Moore Media Relations Specialist



Ann Rushing
Education
Manager



Tami Groves
Southeast
Liaison



Howard Corey Eastern Liaison



Rory Phipps Western Liaison



### THANK YOU!

A copy of this presentation is available at

www.ncucc.org





#### Blue Ridge UCC April 2025

Meeting opened by Chair, Chris Anthony
Level One Safety given by Chris Anthony
NC811 presentation given by Tami Groves


City of Newton – three subdivisions with the potential for two more, over two thousand homes. Uptown – lot of updates. If you code your tickets a certain way – make sure it is accurate.

Heath – Fiber everywhere. Staffing for the work that is happening. Very busy. Doing repairs for PNG not under hard surfaces.

S & N – they are locating for Brightspeed and Ripple. Picked up Dominion Energy in the eastern part of the state. More personnel will be attending the UCC meetings. If they can be of service, please reach out.

Piedmont Natural Gas – lot of new neighborhoods. They are very busy. Fiber contractors everywhere. If they can be of help, let Chris know.

Next meeting May 21st



# Piedmont Natural Gas Public Awareness and Damage Prevention Liaison Form

Pleamont Natural Gas Employee Name:	Date of Event: 4.66.25
Brief Description of Event:	
Blue Ridge ucc Meeting	
Operations Center:  Hickory	Type of Meeting:
	AA PRISON
Type of Audience:	Number of Attendees:
Jame of Organization (if applicable).	
Name of Organization (if applicable):	lge UCC
I	
Name of Facilitator (if applicable): <u>C. Anthony</u>	
coster of attendees:	
1) Chris Anthony 828 312 1191 PNG	christopher. anthony @ duke-energy.com
2) Tami Groves 336-601-8644 NCS	
3) Brins Morehouse 336-492-60	890 SEN bombrehousees su comma
4) Tarry Lussell 704-685-7053	
	Anthony, Norris@heathus.com
	Albert Parker a Hearthus con
7) Carlos Hustron (828) 320-7784	Chritron Doewter NC-984
8) Duane Spencer Heath	
9)	
10)	