



DATA INSIGHTS

Locate Requests

Transmissions

County ticket volume and distribution

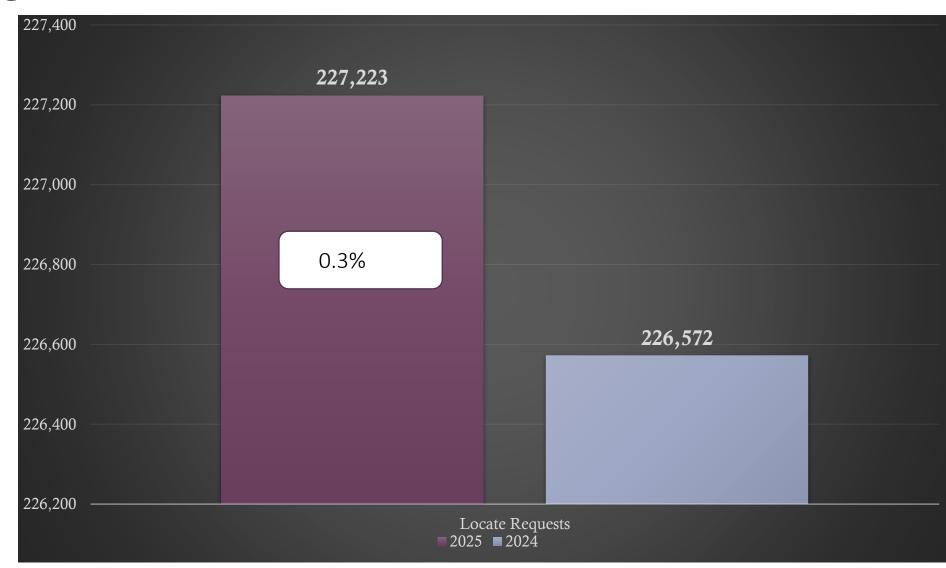


Locate Requests for NC - Feb 25 vs 24



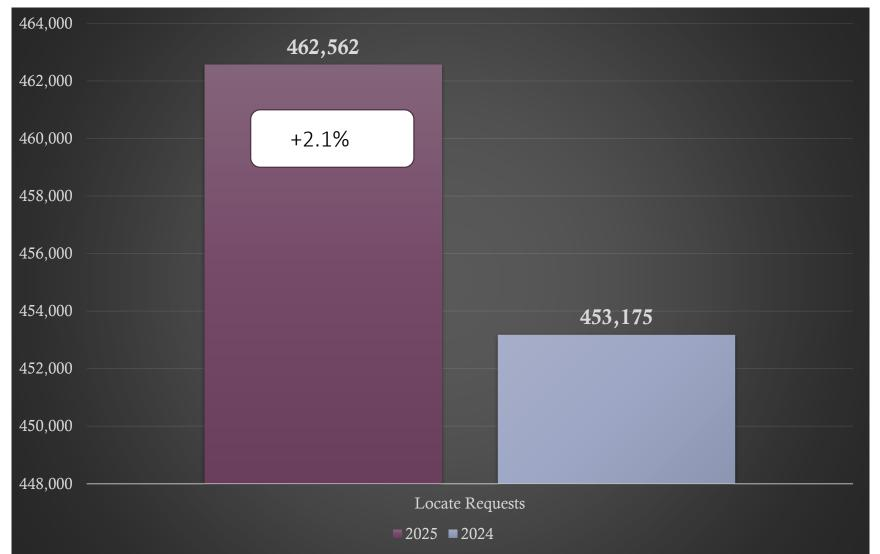
Feb. 2025 - 227,223 / 2024 - 226,572=(0.3%)
YTD 2025 - 462,562/ 2024 - 453,175 = +2.1%


Updates for Feb 2025 - (73,325) = 33.3% of volume / Jan 2025 (75,322) = 32.0% (1.3% Increase from the month before)





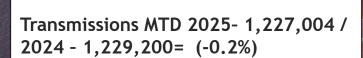
Locate Requests for NC - YTD



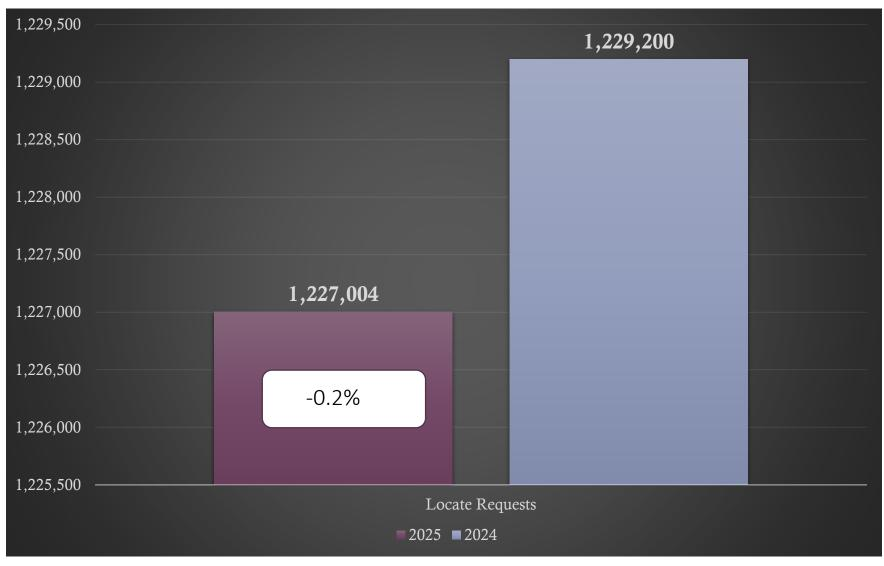


Feb. 2025 - 227,223 / 2024 - 226,572=(0.3%)
YTD 2025 - 462,562/ 2024 - 453,175 = +2.1%

Transmissions for NC – Feb 25 vs 24

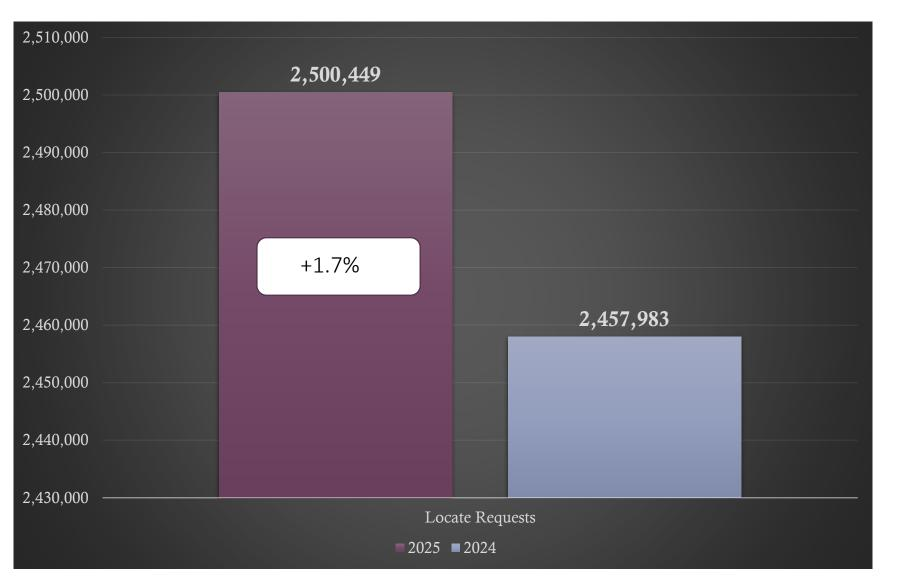


Transmissions YTD 2025- 2,500,449 / 2024 - 2,457,983= (1.7%)



NC811.ORG

Transmissions for NC - YTD 2025





Transmissions MTD 2025- 1,227,004 / 2024 - 1,229,200= (-0.2%)

Transmissions YTD 2025- 2,500,449 / 2024 - 2,457,983= (1.7%)



COUNTY TICKET VOLUME

FEBRUARY 2025 VS 2024

	3 HR	CNCL	NEW	RXMT	UPDT	TOTAL Tickets
2024	430	51	3653	188	1406	5728
2025	1128	78	4459	184	2386	8235
	162.3%	52.9%				
				Locates per d	ay	374



COUNTY TICKET VOLUME

YTD VS PREVIOUS YEAR

	3 HR	CNCL	NEW	RXMT	UPDT	TOTAL Tickets
2024	848	144	7371	286	2895	11544
2025	2441	183	8550	565	5062	16801
	187.9%	27.1%	16.0%	97.6%	74.9%	45.5%



COUNTY TICKET DISTRIBUTION - FEBRUARY

UNION	8235
FAIRVIEW	23
HEMBY BRIDGE	58
INDIAN TRAIL	1369
MARSHVILLE	479
MARVIN	353
MINERAL SPRINGS	38
MONROE	2044
STALLINGS	195
UNIONVILLE	43
WAXHAW	1623
WEDDINGTON	1417
- WESLEY CHAPEL	339
WINGATE	224



Top 10 Callers for FEBRUARY

1	BICT USA	1518
2	NATIONAL ONDEMAND	574
3	METRO TECH	568
4	HYPER NETWORKS LLC	449
5	SEMF LLC	311
6	SOUTHEAST CONNECTIONS LLC	192
7	DAWN DEVELOPMENT	143
8	A AND M TOWER SERVICES	137
9	PIKE ELECTRIC	124
10	PRINCE TELECOM	122

DAMAGES

DIRT Damage Information Reporting Tool









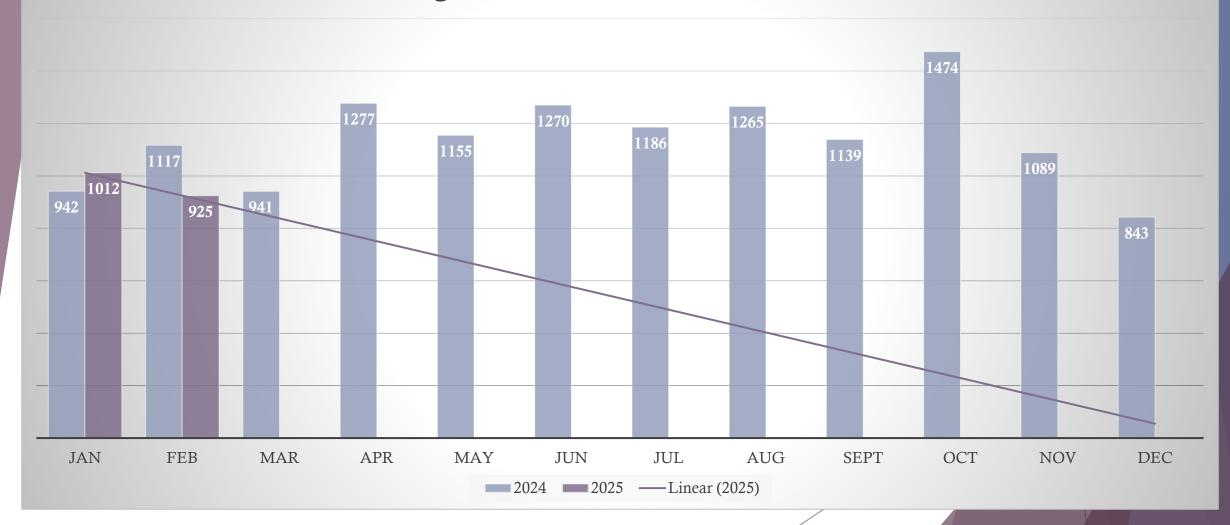
February Damages

Grand Total 0

Damages Per 1,000 Transmissions



Damages in North Carolina 2025 vs 2024



APRIL

nc811.org/national-safe-digging-month



April is National Safe Digging Month and it's almost time to get digging!! Entering the contest only takes a few minutes and you could win \$300 just by digging a few virtual holes.

Contest runs from now until April 30th

2025 BANNER

120 banners will be available for free. First come, first serve.



2025 TAILGATE WRAPS

26 wraps will be available for free.

Apply today!



nc811.org/nc811-tailgate-wraps





Join us at 2025 Joint NC/SC UCC Conference

Where: Wrightsville Beach, NC

When: May 14-16, 2025





neucc.org/joint-nc-sc-uccc



UPCOMING MEETINGS

• NC State UCC

March 11, 2025 at 10am Enbridge, 4211 Global St., Raleigh NC TEAMS MEETING: Visit the neucc.org calendar page for a link to the meeting.

NCLRPC

March 19, 2025 at 11am NC811, 5009 High Point Road, Greensboro TEAMS MEETING: Visit the ncucc.org calendar page for a link to the meeting.

• NC811 Board

April 25, 2025 at 8:30am Chetola Resort 185 Chetola Lake Dr., Blowing Rock, NC

CALENDAR

NC811 & NCUCC event calendars can be found on nc811.org or the nc811 app





EDUCATION TO A NA



Parrish Reddick
Piedmont Liaison



Steven Moore Media Relations Specialist



Ann Rushing
Education
Manager



Tami Groves
Southeast
Liaison



Howard Corey Eastern Liaison



Rory Phipps Western Liaison



THANK YOU!

A copy of this presentation is available at

www.ncucc.org





UCC Monthly Damage Report

Company:		Month/Year:		
Piedmont Natural Gas		February 2025		
Specify Hits:				
Number of Hits	By Whom	Reason for Damage Code		
1	Contractor	Other		
7	Contractor	Hit marked line		
1	Contractor	Ticket expired		
1	Contractor	No ticket requested		
Near Misses and by Whom:				
Additional Comments or Con	cerns:			
				
				

Reason for Damage Codes:

- 1. No line location requested
- 2. Failure to locate
- 3. Mis-locate
- 4. Hitting a marked line
- 5. Digging prior to ticket becoming valid
- 6. Failure to call for remark